UNITED STATES SECURITIES AND EXCHANGE COMMISSION Washington, DC 20549 Form 10-K

ANNUAL REPORT PURSUANT TO SECTION 13 OR 15(d) OF THE SECURITIES EXCHANGE ACT OF 1934

For the fiscal year ended September 30, 2017

OR

□ TRANSITION REPORT PURSUANT TO SECTION 13 OR 15(d) OF THE SECURITIES EXCHANGE ACT OF 1934

COMMISSION FILE NUMBER: 1-33901

Oaktree Specialty Lending Corporation

(EXACT NAME OF REGISTRANT AS SPECIFIED IN ITS CHARTER)

DELAWARE

(State or jurisdiction of incorporation or organization)

333 South Grand Avenue, 28th Floor Los Angeles, CA

(Address of principal executive office)

26-1219283 (I.R.S. Employer Identification No.)

90071 (Zip Code)

REGISTRANT'S TELEPHONE NUMBER, INCLUDING AREA CODE: (213) 830-6300

SECURITIES REGISTERED PURSUANT TO SECTION 12(b) OF THE ACT:

Title of Each Class

Common Stock, par value \$0.01 per share 5.875% Unsecured Notes due 2024 6.125% Unsecured Notes due 2028 Name of Each Exchange on Which Registered The NASDAQ Global Select Market The New York Stock Exchange The NASDAQ Global Select Market

Smaller reporting company \Box

SECURITIES REGISTERED PURSUANT TO SECTION 12(g) OF THE ACT: None

Indicate by check mark if the registrant is a well-known seasoned issuer, as defined in Rule 405 of the Securities Act. Yes 🗆 No 🗵

Indicate by check mark if the registrant is not required to file reports pursuant to Section 13 or Section 15(d) of the Act. Yes 🗆 No 🗹

Indicate by check mark whether the registrant (1) has filed all reports required to be filed by Section 13 or 15(d) of the Securities Exchange Act of 1934 during the preceding 12 months (or for such shorter periods as the registrant was required to file such reports), and (2) has been subject to such filing requirements for the past 90 days. Yes \square No \square

Indicate by check mark whether the registrant has submitted electronically and posted on its corporate Web site, if any, every Interactive Data File required to be submitted and posted pursuant to Rule 405 of Regulation S-T during the preceding 12 months (or for such shorter period that the registrant was required to submit and post such files). Yes \Box No \Box

Indicate by check mark if disclosure of delinquent filers pursuant to Item 405 of Regulation S-K is not contained herein, and will not be contained, to the best of registrant's knowledge, in definitive proxy or information statements incorporated by reference in Part III of this Form 10-K or any amendment to this Form 10-K.

Indicate by check mark whether the registrant is a large accelerated filer, an accelerated filer, a non-accelerated filer, or a smaller reporting company. See the definitions of "large accelerated filer," "accelerated filer" and "smaller reporting company" in Rule 12b-2 of the Exchange Act. (Check one):

Large accelerated filer \square

Accelerated filer \Box

Non-accelerated filer \Box

(Do not check if a smaller reporting company)

Emerging growth company \Box

If an emerging growth company, indicate by check mark if the registrant has elected not to use the extended transition period for complying with any new or revised financial accounting standards provided pursuant to Section 13(a) of the Exchange Act.

Indicate by check mark whether the registrant is a shell company (as defined in Rule 12b-2 of the Act) Yes 🗆 No 🗹

The aggregate market value of the registrant's common stock held by non-affiliates of the registrant as of March 31, 2017 is \$526.3 million. For the purposes of calculating the aggregate market value of common stock held by non-affiliates, the registrant has

excluded (1) shares held by its current directors and officers and (2) those reported to be held by Fifth Street Holdings L.P. and Leonard M. Tannenbaum and his other affiliates. The registrant had 140,960,651 shares of common stock outstanding as of November 28, 2017.

DOCUMENTS INCORPORATED BY REFERENCE

Portions of the registrant's definitive Proxy Statement relating to the registrant's 2018 Annual Meeting of Stockholders, to be filed with the Securities and Exchange Commission within 120 days following the end of the Company's fiscal year, are incorporated by reference in Part III of this Annual Report on Form 10-K as indicated herein.

OAKTREE SPECIALTY LENDING CORPORATION FORM 10-K FOR THE YEAR ENDED SEPTEMBER 30, 2017 TABLE OF CONTENTS

	PART I	
Item 1.	Business	<u>1</u>
Item 1A.	Risk Factors	<u>25</u>
Item 1B.	Unresolved Staff Comments	<u>49</u>
Item 2.	Properties	<u>49</u>
Item 3.	Legal Proceedings	<u>49</u>
Item 4.	Mine Safety Disclosures	<u>49</u>
	PART II	
Item 5.	Market for Registrant's Common Equity, Related Stockholder Matters and Issuer Purchases of Equity Securities	<u>49</u>
Item 6.	Selected Financial Data	<u>54</u>
Item 7.	Management's Discussion and Analysis of Financial Condition and Results of Operations	<u>55</u>
Item 7A.	Quantitative and Qualitative Disclosures about Market Risk	<u>80</u>
Item 8.	Consolidated Financial Statements and Supplementary Data	<u>82</u>
Item 9.	Changes in and Disagreements with Accountants on Accounting and Financial Disclosure	<u>171</u>
Item 9A.	Controls and Procedures	<u>171</u>
Item 9B.	Other Information	<u>172</u>
	PART III	
Item 10.	Directors, Executive Officers and Corporate Governance	<u>172</u>
Item 11.	Executive Compensation	<u>172</u>
Item 12.	Security Ownership of Certain Beneficial Owners and Management and Related Stockholder Matters	<u>172</u>
Item 13.	Certain Relationships and Related Transactions, and Director Independence	<u>172</u>
Item 14.	Principal Accounting Fees and Services	<u>172</u>
	PART IV	
Item 15.	Exhibits and Financial Statement Schedules	<u>173</u>
<u>Signatures</u>		<u>179</u>

Item 1. Business

General

Oaktree Specialty Lending Corporation (formerly known as Fifth Street Finance Corp. through October 17, 2017), a Delaware corporation, or together with its subsidiaries, where applicable, the Company, which may also be referred to as "we," "us" or "our", is a specialty finance company dedicated to providing customized, one-stop credit solutions to companies with limited access to public or syndicated capital markets. We were formed as a Delaware corporation in late 2007 and currently operate as a closed-end, externally managed, non-diversified management investment company that has elected to be regulated as a business development company under the Investment Company Act of 1940, as amended, or the 1940 Act. In addition, we have qualified and elected to be treated as a regulated investment company, or RIC, under the Internal Revenue Code of 1986, as amended, or the Code, for tax purposes. See "Taxation as a Regulated Investment Company." As a RIC, we generally will not have to pay corporate-level U.S. federal income taxes on any net ordinary income or net realized capital gains that we distribute to our stockholders if we meet certain source-of-income, income distribution and asset diversification requirements.

As of October 17, 2017, we are externally managed by Oaktree Capital Management, L.P., which we also refer to as "Oaktree" or our "Investment Adviser," pursuant to an Investment Advisory Agreement, dated October 17, 2017, or the New Investment Advisory Agreement, between the Company and Oaktree. Oaktree is a subsidiary of Oaktree Capital Group, LLC, or OCG, a global investment manager specializing in alternative investments. Oaktree Fund Administration, LLC, which we refer to as "Oaktree Administrator" or "OFA", a subsidiary of our Investment Adviser, also provides certain administrative and other services necessary for us to operate. Prior to October 17, 2017, we were externally managed and advised by Fifth Street Management LLC, which we refer to as our "Former Adviser" or "Fifth Street Management." For more information about the New Investment Advisory Agreement and Oaktree see "-The Investment Adviser" below.

We seek to generate current income and capital appreciation by providing companies with flexible and innovative financing solutions, including first and second lien loans, unsecured and mezzanine loans and preferred equity. We may also seek to generate capital appreciation and income through secondary investments at discounts to par in either private or syndicated transactions. We invest in companies across a variety of industries that typically possess business models we expect to be resilient in the future with underlying fundamentals that will provide strength in future downturns. We intend to deploy capital across credit and economic cycles with a focus on long-term results, which we believe will enable us to build lasting partnerships with financial sponsors and management teams, and we may seek to opportunistically take advantage of dislocations in the financial markets and other situations that may benefit from our Investment Adviser's credit and structuring expertise. Sponsors may include financial sponsors, such as an institutional investor or a private equity firm, or a strategic entity seeking to invest in a portfolio company.

We generally lend to and invest in small and mid-sized companies. Our Former Adviser defined small and mid-sized companies as those with annual EBITDA (generally defined as Earnings before Interest, Taxes, Depreciation and Amortization) between \$10 million and \$120 million. The investments in our portfolio as of September 30, 2017 are principally in the form of first lien, second lien, or, collectively, senior secured, and subordinated debt investments, which may also include an equity component. Our focus prior to entry into the New Investment Advisory Agreement was on originating a prudent mix of senior secured and subordinated loans that our Former Adviser believed would provide superior risk-adjusted returns while maintaining adequate credit protection.

Our Investment Adviser intends to reposition our portfolio into investments that are better aligned with our Investment Adviser's overall approach to credit investing. We expect that our Investment Adviser will focus on middle-market companies, which we define as companies with enterprise values of between \$100 and \$750 million. Going forward, we expect our portfolio to include a mix of senior secured loans, including asset backed loans, unitranche loans (which are loans that combine the characteristics of both senior and subordinated debt, generally in a first lien position), unsecured and mezzanine loans, bonds, preferred equity and certain equity co-investments as well as certain structured finance and other non-traditional structures. We generally invest in securities that are rated below investment grade by rating agencies or that would be rated below investment grade if they were rated. Below investment grade securities, which are often referred to as "high yield" and "junk," have predominantly speculative characteristics with respect to the issuer's capacity to pay interest and repay principal.

From inception through September 30, 2017, we originated approximately \$8.0 billion of funded debt and equity investments. Our portfolio totaled \$1.5 billion at fair value as of September 30, 2017 and was comprised of 125 portfolio companies. As of September 30, 2017, we held debt investments in 88 of our portfolio companies, one of which was in Senior Loan Fund JV I, LLC, or SLF JV I, and equity investments consisting of common stock, preferred stock or other equity interests in 67 of our portfolio companies, one of which was in SLF JV I, 18 of which were in private equity funds and several

of which are in portfolio companies in which we also held a debt investment as of September 30, 2017. At fair value, 92.4% of our portfolio consisted of debt investments and 78.0% of our portfolio consisted of senior secured loans as of September 30, 2017. The weighted average annual yield of our debt investments as of September 30, 2017, including the return on our mezzanine note investment in SLF JV I, was approximately 9.6%, including 8.5% representing cash payments. The weighted average annual yield of our debt investments is determined before the payment of, and therefore does not take into account, our (and our consolidated subsidiaries') expenses and the payment by an investor of any stockholder transaction expenses, and does not represent the return on investment for our stockholders.

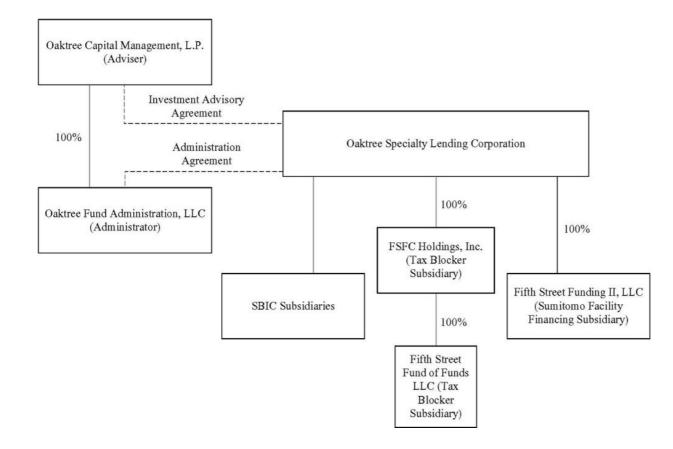
We are permitted to, and expect to continue to, finance our investments through borrowings. However, as a business development company, we are generally only allowed to borrow amounts such that our asset coverage, as defined in the 1940 Act, equals at least 200% after such borrowing, provided, that, pursuant to exemptive relief we received from the SEC, we are permitted to exclude the debt of any small business investment company, or SBIC, subsidiaries guaranteed by the U.S. Small Business Administration, or the SBA, from the definition of senior securities in calculating our 200% asset coverage ratio under the 1940 Act. See "-Business Development Company Regulations." The amount of leverage that we employ will depend on our assessment of market conditions and other factors at the time of any proposed borrowing, such as the maturity, covenant package and rate structure of the proposed borrowings, our ability to raise funds through the issuance of shares of our common stock and the risks of such borrowings within the context of our investment outlook. Ultimately, we only intend to use leverage if the expected returns from borrowing to make investments will exceed the cost of such borrowing. As of September 30, 2017, we had a debt to equity ratio of 0.78x (i.e., one dollar of equity for each \$0.78 of debt outstanding).

Joint Venture

We and Trinity Universal Insurance Company, a subsidiary of Kemper Corporation, or Kemper, also co-invest through an unconsolidated, Delaware limited liability company, SLF JV I. SLF JV I was formed in May 2014 to invest in middle-market and other corporate debt securities. As of September 30, 2017, we and Kemper had funded approximately \$165.5 million to SLF JV I, of which \$144.8 million was from us. As of September 30, 2017, we and Kemper had the option to fund additional debt investments in SLF JV I, subject to additional equity funding to SLF JV I from us and Kemper. Additionally, SLF JV I had \$400.0 million of borrowing capacity, including a senior revolving credit facility with Deutsche Bank AG, New York Branch, or the Deutsche Bank I facility, with a stated maturity date of July 1, 2019, which permitted up to \$200.0 million of borrowings, and a second senior revolving credit facility with Deutsche Bank, AG, New York Branch, or the Deutsche Bank II facility, with a stated maturity date of July 1, 2019, which permitted up to \$200.0 million of borrowings, and a second senior revolving credit facility with Deutsche Bank, AG, New York Branch, or the Deutsche Bank II facility, with a stated maturity date of July 7, 2023, which permitted up to \$200.0 million of borrowings. SLF JV I is managed by a four person board of directors, two of whom are selected by us and two of whom are selected by Kemper. SLF JV I is generally capitalized as transactions are completed and all portfolio decisions must be approved by its investment committee consisting of one representative selected by us and one representative selected by Kemper (with approval of each required). As of September 30, 2017, our investment in SLF JV I was approximately \$134.2 million at fair value. We do not consolidate SLF JV I in our Consolidated Financial Statements.

Organizational Structure

The following diagram shows a simplified organizational structure reflecting our relationship with Oaktree and OFA, our Investment Adviser and administrator, respectively, as of October 17, 2017 and our direct and indirect ownership interest in certain of our subsidiaries as of such date:



Our principal executive office is located at 333 South Grand Avenue, 28th Floor, Los Angeles, CA 90071 and our telephone number is (213) 830-6300.

The Investment Adviser

As of October 17, 2017, we are externally managed and advised by Oaktree, a registered investment adviser under the Investment Advisers Act of 1940, as amended, or the Advisers Act. Oaktree, subject to the overall supervision of our Board of Directors, manages our day-to-day operations, and provides investment advisory services to us pursuant to the New Investment Advisory Agreement.

Our Investment Adviser was formed in April 1995 and is a premier credit manager and leader among alternative investment managers headquartered in Los Angeles, California. Oaktree has \$99.5 billion in assets under management as of September 30, 2017, with approximately 70% in credit strategies. The firm has an extensive global investment platform with more than 900 employees, including over 250 investment professionals who have significant origination, structuring and underwriting expertise. Oaktree's disciplined investment philosophy and commitment to credit investing and lending have been demonstrated across market cycles for more than 20 years. Oaktree emphasizes an opportunistic, value-oriented and risk-controlled approach to investments in distressed debt, corporate debt (including mezzanine finance, high yield debt and senior loans), control investing, real estate, convertible securities and listed equities. Oaktree manages assets for a wide variety of clients, including many of the most significant investors in the world. As of September 30, 2017, this client base includes 75 of the 100 largest U.S. pension plans, the main pension fund of 38 states in the United States, over 400 corporations, over 350 university, charitable and other endowments and foundations, over 350 non-U.S. institutional investors and 16 sovereign wealth funds.

Members of our Investment Adviser's Strategic Credit team have, in the aggregate, over 50 years of investment experience and include professionals who have experience structuring new investments and restructuring existing capital structures in order to maximize recoveries. Our Investment Adviser's Strategic Credit team is comprised of individuals with a diversity of backgrounds, including, as of the date hereof, former investment bankers, corporate/restructuring lawyers, a doctor, private equity investors, and management consultants. We believe this diversity of experience helps enhance the investment process by bringing different perspectives to credit discussions.

The Transaction and the New Investment Advisory Agreement with Oaktree

On July 13, 2017, Oaktree entered into an Asset Purchase Agreement, or the Purchase Agreement, with our Former Adviser and, for certain limited purposes, Fifth Street Asset Management Inc., or FSAM, the indirect, partial owner of our Former Adviser, and Fifth Street Holdings L.P., the direct, partial owner of our Former Adviser.

In order to ensure that the transactions contemplated by the Purchase Agreement, or the Transaction, complied with Section 15(f) of the 1940 Act, our Investment Adviser and our Former Adviser agreed to certain conditions. First, for a period of three years after the closing of the Transaction, at least 75% of the members of our Board of Directors must not be interested persons of Oaktree or our Former Adviser. Second, an "unfair burden" must not be imposed on us as a result of the closing of the Transaction or any express or implied terms, conditions or understandings applicable thereto during the two-year period after the closing of the Transaction.

On September 7, 2017, we held a special meeting of stockholders, or the Special Meeting. At the Special Meeting, our stockholders approved the New Investment Advisory Agreement to take effect upon the closing of the Transaction. Our stockholders also approved, contingent upon the closing of the Transaction, the election of John B. Frank, Marc H. Gamsin, Craig Jacobson, Richard G. Ruben and Bruce Zimmerman to serve on our Board of Directors, each of whom commenced serving on our Board of Directors on October 17, 2017. In addition, in connection with the Transaction, Edgar Lee became our Chief Executive Officer and Chief Investment Officer, Mathew Pendo became our Chief Operating Officer, Mel Carlisle became our Chief Financial Officer and Treasurer and Kimberly Larin became our Chief Compliance Officer.

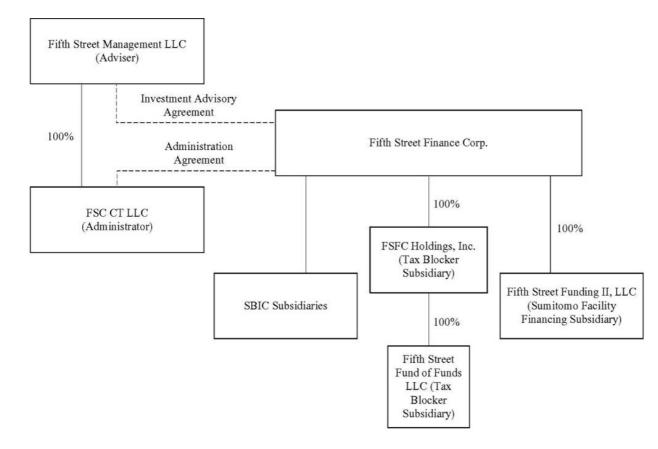
Upon the closing of the Transaction on October 17, 2017, Oaktree became the investment adviser to each of Oaktree Strategic Income Corporation (formerly known as Fifth Street Senior Floating Rate Corp.), or OCSI, and us, and Oaktree paid gross cash consideration of \$320 million to our Former Adviser. The closing of the Transaction resulted in an assignment for purposes of the 1940 Act of the investment advisory agreement between our Former Adviser and us, or the Former Investment Advisory Agreement, and, as a result, its immediate termination. The material terms of the services to be provided under the New Investment Advisory Agreement, other than the fee structure, are substantially the same as the Former Investment Advisory Agreement, except that services are provided by Oaktree.

On October 17, 2017, each of Bernard D. Berman, James Castro-Blanco, Brian S. Dunn, Alexander C. Frank, Byron J. Haney and Douglas F. Ray resigned as a member of our Board of Directors. In addition, on October 17, 2017, each of Mr. Berman, our former Chief Executive Officer, Mr. Steven Noreika, our former Chief Financial Officer, and Ms. Kerry Acocella, our former Secretary and Chief Compliance Officer, resigned from his or her role as an officer of the Company.

Our Former Adviser and Administrator

Prior to October 17, 2017, we were externally managed and advised by our Former Adviser, which was a registered investment adviser under the Advisers Act. Subject to the overall supervision of our Board of Directors, our Former Adviser managed our day-to-day operations and provided us with investment advisory services similar to those now provided by Oaktree as described below under "-New Investment Advisory Agreement." FSC CT LLC, or our Former Administrator, was a wholly-owned subsidiary of our Former Adviser. Our Former Administrator provided administrative services necessary for us to operate pursuant to an administrative and loan services agreement, or the Former Administration Agreement. See "- Former Administration Agreement."

The following diagram shows a simplified organizational structure reflecting our relationship with our Former Adviser and Former Administrator and our direct and indirect ownership interest in certain of our subsidiaries as of September 30, 2017:



Market Opportunity

We believe that the middle market represents a significant opportunity for direct lending for many reasons, including:

- Large Market. According to the National Center for the Middle Market, as of the second quarter of 2017, there were nearly 200,000 businesses with annual revenues of \$50 million to \$1 billion or EBITDA of \$10 million to \$50 million, which businesses represented one-third of private sector U.S. gross domestic product and accounted for nearly 48 million jobs in the United States.
- **Demand From Middle-Market Companies**. According to Thomson Reuters Q3'17 Middle Market Lender Outlook, over the past five years, middlemarket lending has averaged \$170 billion annually, much of which we believe has been used to finance leveraged buyouts, recapitalizations, capital expenditures and acquisitions. While the market for middle-market lending has attracted increased capital flows and competition, we believe that the market remains robust and growing and that new market participants may not have the same experience in direct lending and investing across credit cycles as our Investment Adviser. We believe that the market for middle-market lending is relatively less efficient and less well-trafficked, which may provide us with opportunities for incremental returns on our investments relative to the risk of such investments.
- Reduced Focus From Banks on Middle-Market Lending. We believe that many commercial banks have decreased their lending to middle-market companies in recent years, which has created an opportunity for non-traditional market participants. According to the Standard & Poor's Leveraged Commentary & Data Leveraged Lending Review Q2'17, banks account for just 10% of middle-market loans as of September 30, 2017.

Business Strategy

We seek to generate current income and capital appreciation by providing companies with flexible and innovative financing solutions, including first and second lien loans, unsecured and mezzanine loans and preferred equity. We may also seek to generate capital appreciation and income through secondary investments at discounts to par in either private or syndicated transactions. We intend to invest in companies across a variety of industries that typically possess business models we expect to be resilient in the future with underlying fundamentals that will provide strength in future downturns. We intend to deploy capital across credit and economic cycles with a focus on long-term results, which we believe will enable us to build lasting partnerships with financial sponsors and management teams, and we may seek to opportunistically take advantage of dislocations in the financial markets and other situations that may benefit from our Investment Adviser's deep credit and structuring expertise. Our Investment Adviser intends to implement the following business strategy to achieve our investment objective:

- **Portfolio Repositioning.** Our Investment Adviser intends to reposition our portfolio in the near-term in order to (1) protect principal and minimize credit losses, (2) reduce the portfolio to a smaller number of investments in which our Investment Adviser's team has high convictions, (3) restructure certain loans and exit positions where fair value can be obtained and (4) as investments mature or are refinanced, rotate into investments that are better aligned with our Investment Adviser's overall approach to credit investing. In the longer-term, our Investment Adviser intends to generate a competitive return on equity and sustainable, consistent dividends through (1) opportunistically investing across the capital structure, (2) seeking to take advantage of dislocations in financing markets and other situations that may benefit from our Investment Adviser's restructuring expertise and (3) generating capital appreciation and income through secondary investments at discounts to par in either private or syndicated transactions.
- Emphasis on Proprietary Deals. Our Investment Adviser is primarily focused on proprietary opportunities as well as partnering with other lenders as appropriate. Dedicated sourcing professionals of our Investment Adviser are in continuous contact with financial sponsors and corporate clients to originate proprietary deals and seek to leverage the networks and relationships of Oaktree's over 250 investment professionals with management teams and corporations to originate non-sponsored transactions. Since 2005, our Investment Adviser has invested more than \$10 billion in over 200 directly originated loans, and the Oaktree platform has the capacity to invest in large deals and to solely underwrite transactions.
- Focus On Quality Companies And Extensive Diligence. Our Investment Adviser seeks to maintain a conservative approach to investing with discipline around fundamental credit analysis and downside protection. Our Investment Adviser intends to focus on companies with business models we expect to be resilient in the future, underlying fundamentals that will provide strength in future downturns, significant asset or enterprise value and seasoned management teams, although not all portfolio companies will meet each of these criteria. Our Investment Adviser intends to leverage its deep credit and deal structuring expertise to lend to companies that have unique needs, complex business models or specific business challenges. Our Investment Adviser conducts diligence on underlying collateral value, including cash flows, hard assets or intellectual property, and will typically model exit scenarios as part of the diligence process, including assessing potential "work-out" scenarios.
- **Disciplined Portfolio Management.** Our Investment Adviser monitors our portfolio on an ongoing basis to manage risk and take preemptive action to resolve potential problems where possible. Our Investment Adviser intends to seek to reduce the impact of individual investment risks by limiting positions to no more than 5% of our portfolio.
- **Manage Risk Through Loan Structures.** Our Investment Adviser seeks to leverage its experience in identifying structural risks in prospective portfolio companies and developing creative solutions in an effort to enhance downside protection where possible. Our Investment Adviser has the expertise to structure comprehensive, flexible and creative solutions for companies of all sizes across numerous industry sectors. Our Investment Adviser employs a rigorous due diligence process and seeks to include covenant protections designed to ensure that we, as the lender, can negotiate with a portfolio company before a deal reaches impairment. The Oaktree platform has the ability to address a wide range of borrower needs, with capability to invest across the capital structure and to fund large loans, and our Investment Adviser pays close attention to market trends. Our Investment Adviser provides certainty to borrowers by seeking to provide fully underwritten financing commitments and has expertise in both performing credit as well as restructuring and turnaround situations, which we expect will allow us to invest and lend during times of market stress when our competitors may halt investment activity.

Our Investment Adviser's emphasis is on fundamental credit analysis, consistency and downside protection, all of which are key tenets of its investment philosophy. We believe this philosophy strongly aligns with the interests of our stockholders. Our Investment Adviser controls primarily for risk, rather than return. Although this may lead us to underperform in bullish markets, we expect that prudence across the economic cycle and limiting losses will allow us to achieve our investment objectives.

Investment Criteria

Our Investment Adviser has identified the following investment criteria and guidelines for identifying and investing in prospective portfolio companies. However, not all of these criteria will be met by each prospective portfolio company in which we invest.

- Equity Cushion. We generally expect to invest in loans that have covenants that may help to minimize our risk of capital loss and meaningful equity investments in the portfolio company. We intend to target investments that have strong credit protections, including default penalties, information rights and affirmative, negative and financial covenants, such as limitations on debt incurrence, lien protection and prohibitions on dividends.
- Sustainable Cash Flow. Our investment philosophy places emphasis on fundamental analysis from an investor's perspective and has a distinct value orientation. We intend to focus on companies with significant asset or enterprise value in which we can invest at relatively low multiples of normalized operating cash flow. Additionally, we anticipate investing in companies with a demonstrated ability or credible plan to de-lever. Typically, we will not invest in start-up companies, companies having speculative business plans or structures that could impair capital over the long-term although we may target certain earlier stage companies that have yet to reach profitability.
- **Experienced Management Team.** We generally will look to invest in portfolio companies with an experienced management team and proper incentive arrangements, including equity compensation, to induce management to succeed and to act in concert with our interests as investors.
- Strong Relative Position In Its Market. We intend to target companies with what we believe to be established and leading market positions within their respective markets and well-developed long-term business strategies.
- Exit Strategy. We generally intend to invest in companies that we believe will provide us with the opportunity to exit our investments in three to eight years, including through (1) the repayment of the remaining principal outstanding at maturity, (2) the recapitalization of the company resulting in our debt investments being repaid and (3) the sale of the company resulting in the repayment of all of its outstanding debt.
- **Geography.** As a business development company, we will invest at least 70% of our investments in U.S. companies. To the extent we invest in non-U.S. companies, we intend to do so in accordance with 1940 Act limitations and only in jurisdictions with established legal frameworks and a history of respecting creditor rights.

Investment Process

Our investment process consists of the following five distinct stages.

Source.

Oaktree's Strategic Credit team has dedicated sourcing professionals and also leverages its strong market presences and relationships across Oaktree's global platform, which includes more than 250 highly-experienced investment professionals, to gain access to opportunities from advisers, sponsors, banks, management teams, capital raising advisers and other sources. Our Investment Adviser is a trusted partner to financial sponsors and management teams based on its long-term commitment and focus on lending across economic cycles. We believe this will give us access to proprietary deal flow and first looks at investment opportunities and that we are well-positioned for difficult and complex transactions. In 2016, Oaktree's Strategic Credit team evaluated more than 200 potential direct lending opportunities with total transaction value of approximately \$30 billion. More than 85% of these potential direct lending opportunities were for transactions of \$50 million or larger, and Oaktree's Strategic Credit team continues to see a meaningful pipeline of sizeable transactions.

Screen Using Investment Criteria.

We expect to be highly selective in making new investments. The initial screening process will typically include a review of the proposed capital structure of the portfolio company, including level of assets or enterprise value coverage, an assessment by our Investment Adviser of the company's management team and its equity ownership levels as well as the viability of its long-term business model, and a review of forecasted financial statements and liquidity profile. In addition, our Investment Adviser may assess the prospect of industry or macroeconomic catalysts that may create enhanced value in the investment as well as the potential ability to enforce creditor rights, particularly where collateral is located outside of the United States.

Research.



Prior to making any new investment, our Investment Adviser intends to engage in an extensive due diligence process led by investment analysts assigned to each transaction. The analysts will assess a company's products, services, competitive position in its markets, barriers to entry and operating and financial performance, as well as the growth potential of its markets. In performing this evaluation, the analysts may use financial, descriptive and other due diligence materials provided by the target company, commissioned third party reports and internal sources, including members of the investment team, industry participants and experts with whom our Investment Adviser has relationships. As part of the research process, our Investment Adviser's analysts typically perform a "what-if" analysis that explores a range of values for each proposed investment and a range of potential credit events.

Evaluate.

Our Investment Adviser assesses each potential investment through a robust, collaborative decision-making process. Our Investment Adviser applies disciplined investment criteria and evaluates potential risk and reward of each investment with significant focus on downside risk. Our Investment Adviser sizes investments at the portfolio level across a variety of characteristics, including based on the investment criteria described above.

Monitor.

Our Investment Adviser prioritizes managing risk. In managing our portfolio, our Investment Adviser intends to closely monitor each portfolio company and be well-positioned to make hold and exit decisions when credit events occur, our collateral becomes overvalued or opportunities with more attractive risk/reward profiles are identified. Investment analysts will be assigned to each investment to monitor industry developments, review company financial statements, attend company presentations and regularly speak with company management. In circumstances where a particular investment is underperforming, our Investment Adviser intends to employ a variety of strategies to maximize its recovery based on the specific facts and circumstances of the underperforming investment, including actively working with the management to restructure all or a portion of the business, explore the possibility of a sale or merger of all or a portion of the assets, recapitalize or refinance the balance sheet, negotiate deferrals or other concessions from existing creditors and arrange new liquidity or new equity contributions. We believe that our Investment Adviser's experience with restructurings and our access to our Investment Adviser's deep knowledge, expertise and contacts in the distressed debt area will help us preserve the value of our investments.

Due Diligence Process

As part of the underwriting process, our Investment Adviser completes a rigorous due diligence process that focuses on four key areas:

- **Company Analysis.** Our Investment Adviser actively engages and assesses company management teams. The focus of this analysis also includes identifying and understanding key business and demand drivers. Our Investment Adviser strives to evaluate core risks within businesses and industries and to complete the analysis by thinking like company ownership when evaluating cash flows.
- **Financial Analysis**. Our Investment Adviser analyzes the consistency, stability and reliability of cash flows in addition to evaluating the quality of earnings and conversion of EBITDA to cash. Our Investment Adviser also reviews historical performance through economic cycles, analyzes the potential impact of a downturn in the prospective portfolio company's end markets and compares the prospective portfolio company's key metrics to those of its competitors.
- **Down-side Focus**. Our Investment Adviser considers the impact on the prospective portfolio company's business and cash flows under a number of downside case scenarios and develops an exit strategy in the event of the downside case. There is also a focus on potential risks to business models. Following this analysis, our Investment Adviser considers appropriate risk mitigants, including the structure of the investment and affirmative, negative and financial covenants.
- Value. Our Investment Adviser analyzes the risk/reward potential of each new investment relative to other opportunities in the industry and market as well as overall industry valuation trends as compared to the industry risk profile. As part of this analysis, our Investment Adviser considers the cost of capital to competitors as well as alternative investment options. Our Investment Adviser also considers the value of liquidity to our business and operations as well as appropriate illiquidity premiums where we are unlikely to acquire liquid securities.

Investments

We target debt investments that will generate current income and also provide the opportunity for capital appreciation through our ownership of equity securities in certain of our portfolio companies. We seek to structure our debt investments to provide downside protection through strong credit protections, including default penalties, information rights and affirmative, negative and financial covenants, such as limitations on debt incurrence, lien protection and prohibitions on dividends, although not all of our investments will meet each of the criteria. Our Investment Adviser has expertise in creative, efficient structuring and institutional knowledge of bankruptcy and restructurings, enabling our Investment Adviser to focus on risk control. Our debt investments may be collateralized by a first or second lien on the assets of the portfolio company. As of September 30, 2017, 78.0% of our portfolio at fair value consisted of debt investments that were secured by first or second priority liens on the assets of the portfolio company.

Debt Investments

We intend to tailor the terms of each investment by negotiating a structure that seeks to protect our rights and manage our risk while creating incentives for the portfolio company to achieve its business plan. A substantial source of return is monthly or quarterly cash interest that we collect on our debt investments. We expect that our Investment Adviser will focus on middle-market companies, which we define as companies with enterprise values of between \$100 and \$750 million. Going forward, we expect our portfolio to include a mix of senior secured loans, including asset backed loans, unitranche loans, unsecured and mezzanine loans, bonds, preferred equity and certain equity co-investments as well as certain structured finance and other nontraditional structures.

- First Lien Loans. Our first lien loans generally have terms of three to seven years, provide for a variable or fixed interest rate, contain prepayment penalties and are secured by a first priority security interest in all existing and future assets of the borrower. Our first lien loans may take many forms, including revolving lines of credit, term loans and acquisition lines of credit.
- Unitranche Loans. Our unitranche loans generally have terms of five to seven years and provide for a variable or fixed interest rate, contain prepayment penalties and are generally secured by a first priority security interest in all existing and future assets of the borrower. Our unitranche loans may take many forms, including revolving lines of credit, term loans and acquisition lines of credit.
- Second Lien Loans. Our second lien loans generally have terms of five to eight years, provide for a variable or fixed interest rate, contain prepayment penalties and are secured by a second priority security interest in all existing and future assets of the borrower. Our second lien loans may include payment-in-kind, or PIK, interest, which represents contractual interest accrued and added to the principal that generally becomes due at maturity.
- **Mezzanine Loans.** Our mezzanine loans generally have maturities of five to ten years. Mezzanine loans may take the form of a second priority lien on the assets of a portfolio company and have interest-only payments in the early years with cash or PIK payments with amortization of principal deferred to the later years. In some cases, we may invest in debt securities that, by their terms, convert into equity or additional debt securities or defer payments of interest for the first few years after our investment.
- **Unsecured Loans.** Our unsecured investments generally have terms of five to ten years and provide for a fixed interest rate. We may make unsecured investments on a stand-alone basis, or in connection with a senior secured loan, a junior secured loan or a "one-stop" financing. Our unsecured investments may include PIK interest and an equity component, such as warrants to purchase common stock in the portfolio company.
- **Bonds.** We may selectively invest in high yield corporate bonds issued by middle-market companies that are rated below investment grade by rating agencies or that would be rated below investment grade if they were rated. The bonds in which we may invest are expected to have terms of five to eight years and provide for fixed interest rate payments. We do not expect that these bonds would be secured by any assets of the issuer.

Equity Investments

When we make a debt investment, we may be granted equity in the company in the same class of security as the sponsor receives upon funding. In addition, from time to time we may make non-control, equity co-investments in connection with private equity sponsors. We generally seek to structure our equity investments, such as direct equity co-investments, to provide us with minority rights provisions and event-driven put rights. We also seek to obtain limited registration rights in connection with these investments, which may include "piggyback" registration rights.

Private Equity Fund Investments

We have historically made investments in the private equity funds of certain private equity sponsors we partner with in making investments in small and mid-sized companies. In general, we make these investments where we have a long-term relationship and are comfortable with the sponsor's business model and investment strategy. As of September 30, 2017, we had investments in 18 private equity funds, which represented less than 2% of the fair value of our assets as of such date. Our Investment Adviser does not expect private equity fund investments to be a meaningful portion of our strategy going forward.

SLF JV I

We have invested in SLF JV I, which as of September 30, 2017, consisted of a portfolio of loans to 32 different borrowers in industries similar to the companies in our portfolio. SLF JV I invests in middle-market and other corporate debt securities, including traditional senior debt that are secured by some or all of the company's assets.

Portfolio Management

Active Involvement in our Portfolio Companies

As a business development company, we are obligated to offer to provide significant managerial assistance to our portfolio companies and to provide it if requested. We provide managerial assistance to most of our portfolio companies as a general practice and we seek investments where such assistance is appropriate. We monitor the financial trends of each portfolio company to assess the appropriate course of action for each company and to evaluate overall portfolio quality. We have several methods of evaluating and monitoring the performance of our investments, including the following:

- Review of monthly and quarterly financial statements and financial projections for portfolio companies;
- Periodic and regular contact with portfolio company management to discuss financial position requirements and accomplishments;
- Attendance at board meetings;
- · Periodic formal update interviews with portfolio company management and, if appropriate, the private equity sponsor; and
- Assessment of business development success, including product development, profitability and the portfolio company's overall adherence to its business plan.

Valuation of Portfolio Investments

As a business development company, we generally invest in illiquid securities including debt and equity investments of small and mid-sized companies. All of our Level 3 investments are recorded at fair value as determined in good faith by our Board of Directors. See "- Management's Discussion and Analysis of Financial Condition and Results of Operations - Critical Accounting Policies- Investment Valuation" for a description of our investment valuation processes and procedures.

Competition

We compete for investments with other business development companies, public and private funds (including hedge funds, mezzanine funds and collateralized loan obligations) and private equity funds (to the extent they provide an alternative form of financing), as well as traditional financial services companies such as commercial and investment banks, commercial financing companies and other sources of financing. Many of these entities have greater financial and managerial resources than we do. We believe we are able to be competitive with these entities primarily on the basis of the experience and contacts of our management team, our responsive and efficient investment analysis and decision-making processes, the investment terms we offer, and our willingness to make smaller investments.

We believe that some of our competitors make loans with total rates of returns that are comparable to or lower than the returns that we target. Therefore, we do not seek to compete solely on the interest rates that we offer to potential portfolio companies. See "Risk Factors - Risks Relating to Our Business and Structure - We may face increasing competition for investment opportunities, which could reduce returns and result in losses."

Employees

We do not have any employees. Our day-to-day investment operations are managed by Oaktree Capital Management, L.P. as our Investment Adviser. See "- New Investment Advisory Agreement." Our Investment Adviser and its affiliates employ more than 250 investment professionals. In addition, we reimburse our administrator, Oaktree Administrator, for the allocable portion of overhead and other expenses incurred by it in performing its obligations under an administration agreement or the New Administration Agreement, including our allocable portion of the costs of compensation of our Chief Financial Officer, Chief Compliance Officer, their staffs and other non-investment professionals at Oaktree that perform duties for us. See "- New Administrative Services Agreement."

Properties

We do not own any real estate or other physical properties material to our operations. Our administrative and principal executive offices are located at 333 South Grand Avenue, 28th Floor, Los Angeles, CA 90071. We believe that our office facilities are suitable and adequate for our business as it is presently conducted.

New Investment Advisory Agreement

The following is a description of the New Investment Advisory Agreement, which has been in effect since October 17, 2017.

Management Services

Oaktree is registered as an investment adviser under the Advisers Act. Subject to the overall supervision of our Board of Directors since October 17, 2017, Oaktree has managed our day-to-day operations and provided us with investment advisory services. Under the New Investment Advisory Agreement, Oaktree:

- determines the composition of our portfolio, the nature and timing of the changes to our portfolio and the manner of implementing such changes;
- identifies, evaluates and negotiates the structure of the investments we make;
- · executes, closes, monitors and services the investments we make;
- · determines what securities and other assets we purchase, retain or sell; and
- performs due diligence on prospective portfolio companies.

The New Investment Advisory Agreement provides that Oaktree's services are not exclusive to us and Oaktree is generally free to furnish similar services to other entities so long as its services to us are not impaired.

Management Fee

Under the New Investment Advisory Agreement, we pay Oaktree a fee for its services under the investment advisory agreement consisting of two components: a base management fee and an incentive fee. The cost of both the base management fee payable to Oaktree and any incentive fees earned by Oaktree is ultimately borne by our common stockholders.

Base Management Fee

Under the New Investment Advisory Agreement, the base management fee on total gross assets, including any investment made with borrowings, but excluding cash and cash equivalents, is 1.50%.

Incentive Fee

The incentive fee consists of two parts. Under the New Investment Advisory Agreement, the first part of the incentive fee, which is referred to as the incentive fee on income, is calculated and payable quarterly in arrears based upon our "pre-incentive fee net investment income" for the immediately preceding quarter. The payment of the incentive fee on income is subject to payment of a preferred return to investors each quarter (i.e., a "hurdle rate"), expressed as a rate of return on the value of our net assets at the end of the most recently completed quarter, of 1.50%, subject to a "catch up" feature.

For this purpose, "pre-incentive fee net investment income" means interest income, dividend income and any other income (including any other fees such as commitment, origination, structuring, diligence and consulting fees or other fees that we receive from portfolio companies, other than fees for providing managerial assistance) accrued during the fiscal quarter, minus our operating expenses for the quarter (including the base management fee, expenses payable under the New Administration Agreement and any interest expense and dividends paid on any issued and outstanding preferred stock, but excluding the incentive fee). Pre-incentive fee net investment income includes, in the case of investments with a deferred interest feature (such as original issue discount debt instruments, or OID, with PIK interest and zero coupon securities), accrued income that we have not yet received in cash. Pre-incentive fee net investment income does not include any realized capital gains, realized capital losses or unrealized capital appreciation or depreciation.

Under the New Investment Advisory Agreement, the calculation of the incentive fee on income for each quarter is as follows:

- No incentive fee is payable to Oaktree in any quarter in which our pre-incentive fee net investment income does not exceed the preferred return rate of 1.50% (the "preferred return") on net assets.
- 100% of our pre-incentive fee net investment income, if any, that exceeds the preferred return but is less than or equal to 1.8182% in any fiscal quarter is payable to Oaktree. We refer to this portion of the incentive fee on income as the "catch-up" provision, and it is intended to provide Oaktree with an incentive fee of 17.5% on all of our pre-incentive fee net investment income when our pre-incentive fee net investment income reaches 1.8182% on net assets in any fiscal quarter.
- For any quarter in which our pre-incentive fee net investment income exceeds 1.8182% on net assets, the subordinated incentive fee on income is equal to 17.5% of the amount of our pre-incentive fee net investment income, as the preferred return and catch-up will have been achieved.

There is no accumulation of amounts on the hurdle rate from quarter to quarter and accordingly there is no clawback of amounts previously paid if subsequent quarters are below the quarterly hurdle.

The following is a graphical representation of the calculation of the incentive fee on income under the New Investment Advisory Agreement:

Quarterly Incentive Fee on Income Pre-incentive fee net investment income (expressed as a percentage of net assets)



Percentage of pre-incentive fee net investment income allocated to income-related portion of incentive fee

Under the New Investment Advisory Agreement, the second part of the incentive fee will be determined and payable in arrears as of the end of each fiscal year (or upon termination of the investment advisory agreement, as of the termination date) commencing with the fiscal year ending September 30, 2019 and will equal 17.5% of our realized capital gains, if any, on a cumulative basis from the beginning of the fiscal year ending September 30, 2019 through the end of each fiscal year, computed net of all realized capital losses and unrealized capital depreciation on a cumulative basis, less the aggregate amount of any previously paid capital gain incentive fees under the New Investment Advisory Agreement. Any realized capital gains, realized capital losses, unrealized capital appreciation and unrealized capital depreciation with respect to the Company's portfolio as of the end of the fiscal year ending September 30, 2018 will be excluded from the calculations of the second part of the incentive fee.

Examples of Quarterly Incentive Fee Calculation under the New Investment Advisory Agreement

Example 1: Incentive Fee on Income for Each Quarter

Alternative 1

Assumptions

Investment income (including interest, dividends, fees, etc.) = 2% Preferred return under the New Investment Advisory Agreement¹ = 1.50% Management fee under the New Investment Advisory Agreement² = 0.375% Other expenses (legal, accounting, custodian, transfer agent, etc.) = 0.20% Pre-incentive fee net investment income (investment income - (management fee + other expenses)) = 1.425%

Pre-incentive fee net investment income does not exceed the preferred return under the New Investment Advisory Agreement, therefore there is no incentive fee on income under the New Investment Advisory Agreement.

Alternative 2

Assumptions



Investment income (including interest, dividends, fees, etc.) = 2.375% Preferred return under the New Investment Advisory Agreement¹ = 1.50% Management fee under the New Investment Advisory Agreement² = 0.375%Other expenses (legal, accounting, custodian, transfer agent, etc.) = 0.20%Pre-incentive fee net investment income (investment income - (management fee + other expenses)) = 1.80% Incentive fee = 17.5% × pre-incentive fee net investment income, subject to "catch-up"³ $= 100\% \times (1.80\% - 1.50\%)$ = 0.30%Alternative 3 Assumptions Investment income (including interest, dividends, fees, etc.) = 3.5%Preferred return under the New Investment Advisory Agreement¹ = 1.50% Management fee under the New Investment Advisory Agreement² = 0.375%Other expenses (legal, accounting, custodian, transfer agent, etc.) = 0.20%Pre-incentive fee net investment income (investment income - (management fee + other expenses)) = 2.925% Incentive fee = 17.5% × pre-incentive fee net investment income, subject to "catch-up"³ Incentive fee = 100% × "catch-up" + (17.5% × (pre-incentive fee net investment income - 1.8182%)) Catch-up = 1.8182% - 1.50% = 0.3182% Incentive fee = $(100\% \times 0.3182\%) + (17.5\% \times (2.925\% - 1.8182\%))$ $= 0.3182\% + (17.5\% \times 1.1068\%)$ = 0.3182% + 0.1937%

= 0.5102% + 0.1= 0.5119%

Example 2: Incentive Fee on Capital Gains under the New Investment Advisory Agreement

Assumptions

- Year 1: \$10 million investment made in Company A ("Investment A"), \$10 million investment made in Company B ("Investment B"), \$10 million investment made in Company D ("Investment D") and \$10 million investment made in Company E ("Investment E").
- Year 2: Investment A sold for \$20 million, fair market value ("FMV") of Investment B determined to be \$8 million, FMV of Investment C determined to be \$12 million, and FMV of Investments D and E each determined to be \$10 million.
- Year 3: FMV of Investment B determined to be \$8 million, FMV of Investment C determined to be \$14 million, FMV of Investment D determined to be \$14 million and FMV of Investment E determined to be \$16 million.
- Year 4: Investment D sold for \$12 million, FMV of Investment B determined to be \$10 million, FMV of Investment C determined to be \$16 million and FMV of Investment E determined to be \$14 million.
- Year 5: Investment C sold for \$20 million, FMV of Investment B determined to be \$14 million and FMV of Investment E determined to be \$10 million.
- Year 6: Investment B sold for \$16 million and FMV of Investment E determined to be \$8 million.
- Year 7: Investment E sold for \$8 million and FMV.

These assumptions are summarized in the following chart:

	Investment A	Investment B	Investment C	Investment D	Investment E	Cumulative Unrealized Capital Depreciation	Cumulative Realized Capital Losses	Cumulative Realized Capital Gains
Year 1	\$10 million (cost basis)							
Year 2	\$20 million (sale price)	\$8 million FMV	\$12 million FMV	\$10 million FMV	\$10 million FMV	\$2 million		\$10 million
Year 3		\$8 million FMV	\$14 million FMV	\$14 million FMV	\$16 million FMV	\$2 million		\$10 million
Year 4		\$10 million FMV	\$16 million FMV	\$12 million (sale price)	\$14 million FMV			\$12 million
Year 5		\$14 million FMV	\$20 million (sale price)		\$10 million FMV			\$22 million
Year 6		\$16 million (sale price)			\$8 million FMV	\$2 million		\$28 million
Year 7					\$8 million (sale price)		\$2 million	\$28 million

1. Represents 6.0% annualized preferred return.

- 2. Represents 1.0% annualized management fee.
- 3. The "catch-up" provision is intended to provide our Investment Adviser with an incentive fee of 17.5% on all of our pre-incentive fee net investment income as if a preferred return did not apply when our net investment income exceeds 1.50% in any calendar quarter and is not applied once our Investment Adviser has received 17.5% of investment income in a quarter. The "catch-up" portion of our pre-incentive fee net investment income is the portion that exceeds the 1.50% preferred return but is less than or equal to approximately 1.8182% (that is, 1.50% divided by (1 0.175)) in any fiscal quarter.

The Incentive Fee on Capital Gains under the New Investment Advisory Agreement would be:

- Year 1: None
- Year 2: Capital Gains Fee = 17.5% multiplied by (\$10 million realized capital gains on sale of Investment A less \$2 million cumulative capital depreciation) = \$1.4 million
- Year 3: Capital Gains Fee = (17.5% multiplied by (\$10 million cumulative realized capital gains less \$2 million cumulative capital depreciation)) less \$1.4 million cumulative Capital Gains Fee previously paid = \$1.4 million less \$1.4 million = **\$0.00 million**
- Year 4: Capital Gains Fee = (17.5% multiplied by (\$12 million cumulative realized capital gains)) less \$1.4 million cumulative Capital Gains Fee previously paid = \$2.1 million less \$1.4 million = **\$0.7 million**
- Year 5: Capital Gains Fee = (17.5% multiplied by (\$22 million cumulative realized capital gains)) less \$2.1 million cumulative Capital Gains Fee previously paid = \$3.85 million less \$2.1 million = **\$1.75 million**
- Year 6: Capital Gains Fee = (17.5% multiplied by (\$28 million cumulative realized capital gains less \$2 million cumulative capital depreciation)) less \$3.85 million cumulative Capital Gains Fee previously paid = \$4.55 million less \$3.85 million = **\$0.70 million**
- Year 7: Capital Gains Fee = (17.5% multiplied by (\$28 million cumulative realized capital gains less \$2 million cumulative realized capital losses))
 less \$4.55 million cumulative Capital Gains Fee previously paid = \$4.55 million less \$4.55 million = \$0.00 million

Collection and Disbursement of Fees Owed to Our Former Adviser

Under the Former Investment Advisory Agreement described below, both the base management fee and incentive fee on income were calculated and paid to our Former Adviser at the end of each quarter. In order to ensure that our Former Adviser receives any compensation earned during the quarter ending December 31, 2017, the initial payment of the base management fee and incentive fee on income under the New Investment Advisory Agreement will cover the entire quarter in which the New Investment Advisory Agreement became effective, and be calculated at a blended rate that will reflect fee rates under the respective investment advisory agreements for the portion of the quarter in which our Former Adviser and Oaktree were serving as investment adviser. This structure will allow Oaktree to pay our Former Adviser in early 2018, the pro rata portion of the fees that were earned by, but not paid to, our Former Adviser for services rendered to us prior to October 17, 2017.

Duration and Termination

Unless earlier terminated as described below, the New Investment Advisory Agreement will remain in effect until October 17, 2019 and thereafter from year-to-year if approved annually by our Board or by the affirmative vote of the holders of a majority of our outstanding voting securities, including, in either case, approval by a majority of our directors who are not interested persons. The New Investment Advisory Agreement will automatically terminate in the event of its assignment. The New Investment Advisory Agreement may be terminated by either party without penalty upon 60 days' written notice to the other. The New Investment Advisory Agreement may also be terminated, without penalty, upon the vote of a majority of our outstanding voting securities.

Indemnification

The New Investment Advisory Agreement provides that, absent willful misfeasance, bad faith or gross negligence in the performance of their respective duties or by reason of the reckless disregard of their respective duties and obligations, Oaktree and its officers, managers, partners, agents, employees, controlling persons, members (or their owners) and any other person or entity affiliated with it, are entitled to indemnification from us for any damages, liabilities, costs and expenses (including



reasonable attorneys' fees and amounts reasonably paid in settlement) arising from the rendering of Oaktree's services under the New Investment Advisory Agreement or otherwise as our investment adviser.

Organization of our Investment Adviser

Our Investment Adviser is a Delaware limited partnership that is registered as an investment adviser under the Advisers Act. The principal address of our Investment Adviser is 333 South Grand Avenue, 28th Floor, Los Angeles, CA 90071.

Board Approval of the New Investment Advisory Agreement

The then-current members of our Board of Directors met in person with Oaktree to consider the New Investment Advisory Agreement on June 20, 2017 and July 13, 2017. At the in person meeting held on July 13, 2017, such members of the Board of Directors, including all of the then-current independent directors, unanimously approved the New Investment Advisory Agreement. Such independent directors met separately with independent counsel on multiple occasions in connection with their review of the New Investment Advisory Agreement and the Transaction. In reaching its decision to approve the New Investment Advisory Agreement, our Board of Directors, including all of the then-current independent directors, reviewed a significant amount of information, which had been furnished by Oaktree at the request of independent counsel, on behalf of the independent directors. In reaching a decision to approve the New Investment Advisory Agreement, the then-current members of our Board of Directors considered, among other things:

- the nature, extent and quality of services to be performed by Oaktree;
- the investment performance of us and funds managed by Oaktree;
- the expected costs of services to be provided and the anticipated profits to be realized by Oaktree and its affiliates from their relationship with us;
- the possible economies of scale that would be realized due to our growth;
- whether fee levels reflect such economies of scale for the benefit of investors; and
- comparisons of services to be rendered to and fees to be paid by us with the services provided by and the fees paid to other investment advisers and the services provided to and the fees paid by other Oaktree clients.

The then-current members of our Board of Directors noted that the terms of the New Investment Advisory Agreement would in comparison to the Former Investment Advisory Agreement:

- reduce the base management fee to 1.50% of gross assets;
- decrease the rate of the income incentive fee from 20.0% to 17.5%;
- decrease the hurdle rate to 6.0% on our income, which could have the effect of making it more likely that Oaktree will earn an incentive fee;
- decrease the rate of the capital gains incentive fee from 20.0% to 17.5%;
- eliminate a capital gains incentive fee until the fiscal year ending September 30, 2019; and
- eliminate the total return hurdle in the Former Investment Advisory Agreement, which could have the effect of making it more likely that Oaktree will earn an incentive fee.

The Board of Directors also considered other investment management services to be provided to us, such as the provision of managerial assistance, monitoring adherence to our investment restrictions and monitoring compliance with various of our policies and procedures and with applicable securities laws and regulations. The then-current members of our Board of Directors discussed Oaktree's cyber security programs and those of its service providers. Based on the factors above, as well as those discussed below, the then-current members of our Board of Directors concluded that they were satisfied with the nature, extent and quality of the services to be provided to us by Oaktree.

No single factor was determinative of the decision of the Board of Directors, including all of the then-current independent directors, to approve the New Investment Advisory Agreement and individual directors may have weighed certain factors differently. Throughout the process, the independent directors were advised by independent counsel. Following this process, the then-current members of the Board of Directors, including all of the then-current independent directors, unanimously voted to approve the New Investment Advisory Agreement subject to stockholder approval. Our stockholders approved the New Investment Advisory Agreement at the Special Meeting.



Payment of Our Expenses

Our primary operating expenses are the payment of (i) a base management fee and any incentive fees as described below in "-Former Investment Advisory Agreements" with respect to the period prior to October 17, 2017 and as described above in "-New Investment Advisory Agreement" with respect to the period subsequent to that date and (ii) the allocable portion of overhead and other expenses incurred by our Former Administrator or Oaktree Administrator, as applicable, in performing its obligations under the Former Administration Agreement or New Administration Agreement, as applicable. Our management fee compensates our investment adviser for its work in identifying, evaluating, negotiating, executing and servicing our investments. We generally bear all other expenses of our operations and transactions, including (without limitation) fees and expenses relating to:

- expenses of offering our debt and equity securities;
- the investigation and monitoring of our investments;
- the cost of calculating our net asset value;
- the cost of effecting sales and repurchases of shares of our common stock and other securities;
- management and incentive fees payable pursuant to the investment advisory agreement;
- fees payable to third parties relating to, or associated with, making investments and valuing investments (including third-party valuation firms);
- transfer agent, trustee and custodial fees;
- interest payments and other costs related to our borrowings;
- fees and expenses associated with marketing efforts (including attendance at investment conferences and similar events);
- federal and state registration fees;
- any exchange listing fees;
- federal, state and local taxes;
- independent directors' fees and expenses;
- brokerage commissions;
- costs of mailing proxy statements, stockholders' reports and notices;
- costs of preparing government filings, including periodic and current reports with the SEC;
- fidelity bond, liability insurance and other insurance premiums; and
- printing, mailing, independent accountants and outside legal costs and all other direct expenses incurred by either our administrator or us in connection with administering our business, including payments under the administration agreement.

Former Investment Advisory Agreements

The following is a description of the Former Investment Advisory Agreement, which was terminated on October 17, 2017. The Former Investment Advisory Agreement, dated March 20, 2017, was effective January 1, 2017 through its termination on October 17, 2017. The Former Investment Advisory Agreement amended and restated our third amended and restated investment advisory agreement with our Former Adviser, which was effective as of January 1, 2016, to impose a total return hurdle provision and reduce the "preferred return."

Management Fee

Through October 17, 2017, we paid our Former Adviser a fee for its services under the Former Investment Advisory Agreement consisting of two components - a base management fee and an incentive fee. The cost of both the base management fee paid to our Former Adviser and any incentive fees earned by our Former Adviser were ultimately borne by our common stockholders.

Base Management Fee

As of January 1, 2016, the base management fee was calculated at an annual rate of 1.75% of our gross assets, including any borrowings for investment purposes but excluding cash and cash equivalents. The base management fee was payable quarterly in arrears and the fee for any partial month or quarter was appropriately prorated.

Incentive Fee


The incentive fee paid to our Former Adviser had two parts. The first part was calculated and payable quarterly in arrears based on our pre-incentive fee net investment income for the immediately preceding fiscal quarter. Pre-incentive fee net investment income, expressed as a rate of return on the value of our net assets at the end of the immediately preceding quarter, was compared to a "hurdle rate" of 1.75% per quarter (2% for periods prior to January 1, 2017), subject to a "catch-up" provision measured as of the end of each quarter. Our net investment income used to calculate this part of the incentive fee was also included in the amount of our gross assets used to calculate the 1.75% base management fee. The operation of the incentive fee with respect to our pre-incentive fee net investment income for each quarter was as follows:

- No incentive fee was payable to the Former Adviser in any fiscal quarter in which our pre-incentive fee net investment income did not exceed the preferred return rate of 1.75% (2% for periods prior to January 1, 2017) (the "preferred return");
- 100% of our pre-incentive fee net investment income, if any, that exceeded the preferred return rate but was less than or equal to 2.1875% (2.5% for periods prior to January 1, 2017) in any fiscal quarter was payable to our Former Adviser. We refer to this portion of our pre-incentive fee net investment income (which exceeds the preferred return rate but is less than or equal to 2.1875% (2.5% for periods prior to January 1, 2017)) as the "catch-up." The "catch-up" provision was intended to provide our Former Adviser with an incentive fee of 20% on all of our pre-incentive fee net investment income as if a preferred return rate did not apply when our pre-incentive fee net investment income exceeded 2.1875% in any quarter (2.5% for periods prior to January 1, 2017); and
- For any quarter in which our pre-incentive fee net investment income, if any, exceeded 2.1875% on net assets (2.5% for periods prior to January 1, 2017), the subordinated incentive fee on income was equal to 20% of the amount of our pre-incentive fee net investment income as the preferred return and catch-up would have been achieved.

From January 1, 2017 to October 17, 2017, in the event the cumulative subordinated incentive fee on income accrued for the Lookback Period (after giving effect to any reduction(s) pursuant to this paragraph for any prior fiscal quarters of the Lookback Period but not the quarter of calculation) exceeded 20.0% of the cumulative net increase in net assets resulting from operations during the Lookback Period, then the subordinated incentive fee on income for the quarter was reduced by an amount equal to (1) 25% of the subordinated incentive fee on income calculated for such quarter (prior to giving effect to any reduction pursuant to this paragraph) less (2) any base management fees waived by our Former Adviser for such fiscal quarter. For this purpose, the "cumulative net increase in net assets resulting from operations" was an amount, if positive, equal to the sum of pre-incentive fee net investment income, base management fees, realized gains and losses and unrealized capital appreciation and depreciation of the Company for the Lookback Period. "Lookback Period" meant the period commencing January 1, 2019 and ending on the last day of the fiscal quarter for which the subordinated incentive fee on income was being calculated.

There was no accumulation of amounts on the hurdle rate from quarter to quarter and accordingly there was no clawback of amounts previously paid if subsequent quarters were below the quarterly hurdle and there was no delay of payment if prior quarters were below the quarterly hurdle.

The following is a graphical representation of the calculation of the income-related portion of the incentive fee:



Percentage of pre-incentive fee net investment income allocated to income-related portion of incentive fee (subject to total return requirement)

The second part of the incentive fee was determined and payable in arrears as of the end of each fiscal year (or upon termination of the Former Investment Advisory Agreement, as of the termination date) and equaled 20% of our realized capital gains, if any, on a cumulative basis from inception through the end of each fiscal year, computed net of all realized capital losses and unrealized capital depreciation on a cumulative basis, less the aggregate amount of any previously paid capital gain

incentive fees, provided that, the incentive fee determined as of September 30, 2008 was calculated for a period of shorter than twelve calendar months to take into account any realized capital gains computed net of all realized capital losses and unrealized capital depreciation from inception.

Duration and Termination

The Former Investment Advisory Agreement terminated pursuant to its terms on October 17, 2017.

Indemnification

The Former Investment Advisory Agreement provided indemnification similar to that described above under "-New Investment Advisory Agreement-Indemnification."

New Administrative Services Agreement

We entered into the New Administration Agreement with Oaktree Administrator on October 17, 2017. Pursuant to the New Administration Agreement, Oaktree Administrator provides administrative services to us necessary for our operations, which include providing office facilities, equipment, clerical, bookkeeping and record keeping services at such facilities and such other services as Oaktree Administrator, subject to review by our Board of Directors, shall from time to time deem to be necessary or useful to perform its obligations under the New Administration Agreement. Oaktree Administrator may, on behalf of us, conduct relations and negotiate agreements with custodians, trustees, depositories, attorneys, underwriters, brokers and dealers, corporate fiduciaries, insurers, banks and such other persons in any such other capacity deemed to be necessary or desirable. Oaktree Administrator will make reports to our Board of Directors of its performance of obligations under the New Administration Agreement and furnish advice and recommendations with respect to such other aspects of our business and affairs, in each case, as it shall determine to be desirable or as reasonably required by our Board of Directors; provided that Oaktree Administrator shall not provide any investment advice or recommendation.

Oaktree Administrator will also provide portfolio collection functions for interest income, fees and warrants and is responsible for the financial and other records that we are required to maintain, and prepares, prints and disseminates reports to our stockholders and all other materials filed with the SEC. In addition, Oaktree Administrator will assist us in determining and publishing our net asset value, overseeing the preparation and filing of our tax returns, and generally overseeing the payment of our expenses and the performance of administrative and professional services rendered to us by others. Oaktree Administrator may also offer to provide, on our behalf, managerial assistance to our portfolio companies.

For providing these services, facilities and personnel, we will reimburse Oaktree Administrator the allocable portion of overhead and other expenses incurred by Oaktree Administrator in performing its obligations under the New Administration Agreement, including our allocable portion of the rent of the Company's principal executive offices at market rates and the Company's allocable portion of the costs of compensation and related expenses of our Chief Financial Officer, Chief Compliance Officer, their staffs and other non-investment professionals at Oaktree that perform duties for us. Such reimbursement is at cost, with no profit to, or markup by, Oaktree Administrator.

The New Administration Agreement provides that, absent willful misfeasance, bad faith or gross negligence in the performance of their respective duties or by reason of the reckless disregard of their respective duties and obligations, Oaktree Administrator and its officers, managers, partners, agents, employees, controlling persons, members (or their owners) and any other person or entity affiliated with it, are entitled to indemnification from us for any damages, liabilities, costs and expenses (including reasonable attorneys' fees and amounts reasonably paid in settlement) arising from the rendering of Oaktree Administrator's services under the New Administration Agreement or otherwise as our administrator.

Unless earlier terminated as described below, the New Administration Agreement will remain in effect until October 17, 2019 and thereafter from yearto-year if approved annually by our Board of Directors or by the affirmative vote of the holders of a majority of our outstanding voting securities, including, in either case, approval by a majority of our directors who are not interested persons. The New Administration Agreement may be terminated by either party without penalty upon 60 days' written notice to the other. The New Administration Agreement may also be terminated, without penalty, upon the vote of a majority of our outstanding voting securities.

Former Administration Agreement

The Former Administration Agreement was in effect throughout our 2017 fiscal year and terminated by its terms on October 17, 2017. Our Former Administrator was a wholly-owned subsidiary of Fifth Street Management. Pursuant to the Former Administration Agreement, our Former Administrator provided services substantially similar to those provided by Oaktree Administrator as described above under "-New Administrative Services Agreement." For providing these services,

facilities and personnel, we reimbursed the Former Administrator the allocable portion of overhead and other expenses incurred by it in performing its obligations under the Former Administration Agreement, including rent and our allocable portion of the costs of compensation and related expenses of our Chief Financial Officer and Chief Compliance Officer and their staffs. Such reimbursement was at cost, with no profit to, or markup by, our Former Administrator. Our allocable portion of our Former Administrator's costs was determined based upon costs attributable to our operations versus costs attributable to the operations of other entities for which our Former Administrator provided administrative services.

The Former Administration Agreement provided indemnification similar to that described under "- New Administrative Services Agreement."

License Agreement

We were party to a license agreement with an affiliate of our Former Adviser pursuant to which such affiliate granted us a non-exclusive, royalty-free license to use the name "Fifth Street" for so long as our Former Adviser or one of its affiliates remained our investment adviser. That license agreement terminated on October 17, 2017.

Material Conflicts of Interest

Our executive officers and directors, and certain members of our Investment Adviser, serve or may serve as officers, directors or principals of entities that operate in the same or a related line of business as we do or of investment funds managed by our affiliates. For example, Oaktree presently serves as the investment adviser to OCSI, a publicly-traded business development company. OCSI has historically invested in senior secured loans, including first lien, unitranche and second lien debt instruments that pay interest at rates which are determined periodically on the basis of a floating base lending rate, made to private middle-market companies whose debt is rated below investment grade, similar to those we target for investment. Therefore, there may be certain investment opportunities that satisfy the investment criteria for both OCSI and us. OCSI operates as a distinct and separate public company and any investment in our common stock will not be an investment in OCSI. In addition, all of our executive officers and four of our independent directors serve in substantially similar capacities for OCSI. Oaktree and its affiliates also manage and sub-advise private investment funds and accounts, and may manage other such funds and accounts in the future, which have investment mandates that are similar, in whole and in part, with ours. Accordingly, they may have obligations to investors in those entities, the fulfillment of which might not be in the best interests of us or our stockholders. For example, the personnel of our Investment Adviser may face conflicts of interest in the allocation of investment opportunities to us and such other funds and accounts.

Oaktree has investment allocation guidelines that govern the allocation of investment opportunities among the investment funds and accounts managed or sub-advised by Oaktree and its affiliates. To the extent an investment opportunity is appropriate for us or OCSI or any other investment fund or account managed or sub-advised by Oaktree or its affiliates, Oaktree will adhere to its investment allocation guidelines in order to determine a fair and equitable allocation.

We may invest alongside funds and accounts managed or sub-advised by our Investment Adviser and its affiliates in certain circumstances where doing so is consistent with applicable law and SEC staff interpretations. For example, we may invest alongside such accounts consistent with guidance promulgated by the staff of the SEC permitting us and such other accounts to purchase interests in a single class of privately placed securities so long as certain conditions are met, including that our Investment Adviser, acting on our behalf and on behalf of other clients, negotiates no term other than price or terms related to price.

In addition, on October 18, 2017, our Investment Adviser received exemptive relief from the SEC to allow certain managed funds and accounts, each of whose investment adviser is Oaktree or an investment adviser controlling, controlled by or under common control with Oaktree, to participate in negotiated co-investment transactions where doing so is consistent with the applicable registered fund's or business development company's investment objective and strategies as well as regulatory requirements and other pertinent factors, and pursuant to the conditions of the exemptive relief. Each potential co-investment opportunity that falls under the terms of the exemptive relief and is appropriate for us and any affiliated fund or account, and satisfies the then-current board-established criteria, will be offered to us and such other eligible funds and accounts. If there is a sufficient amount of securities to satisfy all participants, the securities will be allocated among the participants in accordance with their proposed order size and if there is an insufficient amount of securities to satisfy all participants, the securities will be allocated pro rata based on the investment proposed by the applicable investment adviser to such participant, up to the amount proposed to be invested by each, which is reviewed and approved by an independent committee of legal, compliance and accounting professionals at our Investment Adviser.

Although Oaktree will endeavor to allocate investment opportunities in a fair and equitable manner, we and our common stockholders could be adversely affected to the extent investment opportunities are allocated among us and other investment vehicles managed or sponsored by, or affiliated with, our executive officers, directors and members of our Investment Adviser. We might not participate in each individual opportunity, but will, on an overall basis, be entitled to participate equitably with other entities managed by Oaktree and its affiliates. Oaktree seeks to treat all clients fairly and equitably such that none receive preferential treatment vis-à-vis the others over time, in a manner consistent with its fiduciary duty to each of them; however, in some instances, especially in instances of limited liquidity, the factors may not result in pro rata allocations or may result in situations where certain funds or accounts receive allocations where others do not.

Pursuant to the New Investment Advisory Agreement, our Investment Adviser's liability is limited and we are required to indemnify our Investment Adviser against certain liabilities. This may lead our Investment Adviser to act in a riskier manner in performing its duties and obligations under the New Investment Advisory Agreement than it would if it were acting for its own account, and creates a potential conflict of interest.

Pursuant to the New Administration Agreement, the Oaktree Administrator furnishes us with the facilities, including our principal executive office, and administrative services necessary to conduct our day-to-day operations. We pay the Oaktree Administrator its allocable portion of overhead and other expenses incurred by the Oaktree Administrator in performing its obligations under the New Administration Agreement, including, without limitation, a portion of the rent at market rates and compensation of our Chief Financial Officer, Chief Compliance Officer, their respective staffs and other non-investment professionals at Oaktree that perform duties for us.

Available Information

We maintain a website at *www.oaktreespecialtylending.com*. The information on our website is not incorporated by reference in this annual report on Form 10-K.

We make available on or through our website certain reports and amendments to those reports that we file with or furnish to the SEC in accordance with the Securities Exchange Act of 1934, as amended, or the Exchange Act. These include our annual reports on Form 10-K, our quarterly reports on Form 10-Q and our current reports on Form 8-K. We make this information available on our website free of charge as soon as reasonably practicable after we electronically file the information with, or furnish it to, the SEC.

Business Development Company Regulations

We have elected to be regulated as a business development company under the 1940 Act. The 1940 Act contains prohibitions and restrictions relating to transactions between business development companies and their affiliates, principal underwriters and affiliates of those affiliates or underwriters. The 1940 Act requires that a majority of our directors be persons other than "interested persons," as that term is defined in the 1940 Act. In addition, the 1940 Act provides that we may not change the nature of our business so as to cease to be, or to withdraw our election as, a business development company unless approved by a majority of our outstanding voting securities.

The 1940 Act defines "a majority of the outstanding voting securities" as the lesser of (i) 67% or more of the voting securities present at a meeting if the holders of more than 50% of our outstanding voting securities are present or represented by proxy or (ii) more than 50% of our outstanding voting securities.

On October 18, 2017, our Investment Adviser received exemptive relief from the SEC to allow certain managed funds and accounts, each of whose investment adviser is Oaktree or an investment adviser controlling, controlled by or under common control with Oaktree, to participate in negotiated co-investment transactions where doing so is consistent with the applicable registered fund's or business development company's investment objective and strategies, as well as regulatory requirements and other pertinent factors, and pursuant to the conditions of the exemptive relief.

We may invest up to 100% of our assets in securities acquired directly from issuers in privately negotiated transactions. With respect to such securities, we may, for the purpose of public resale, be deemed an "underwriter" as that term is defined in the Securities Act of 1933, as amended, or the Securities Act. Our intention is to not write (sell) or buy put or call options to manage risks associated with the publicly traded securities of our portfolio companies, except that we may enter into hedging transactions to manage the risks associated with interest rate and foreign exchange fluctuations. However, we may purchase or otherwise receive warrants to purchase the common stock of our portfolio companies in connection with acquisition financing or other investments. Similarly, in connection with an acquisition, we may acquire rights to require the issuers of acquired securities or their affiliates to repurchase such securities under certain circumstances. We also do not intend to acquire securities issued by any investment company that exceed the limits imposed by the 1940 Act. Under these limits, we generally

cannot acquire more than three percent of the voting stock of any registered investment company, invest more than five percent of the value of our total assets in the securities of one registered investment company or invest more than 10% of the value of our total assets in the securities of registered investment companies. With regard to that portion of our portfolio invested in securities issued by investment companies, it should be noted that such investments might subject our stockholders to additional expenses. None of these policies is fundamental, and all may be changed without stockholder approval.

Qualifying Assets

Under the 1940 Act, a business development company may not acquire any asset other than assets of the type listed in Section 55(a) of the 1940 Act, which are referred to as qualifying assets, unless, at the time the acquisition is made, qualifying assets represent at least 70% of the company's total assets. The principal categories of qualifying assets relevant to our business are any of the following:

(1) Securities purchased in transactions not involving any public offering from the issuer of such securities, which issuer (subject to certain limited exceptions) is an eligible portfolio company, or from any person who is, or has been during the preceding 13 months, an affiliated person of an eligible portfolio company, or from any other person, subject to such rules as may be prescribed by the SEC. An eligible portfolio company is defined in the 1940 Act as any issuer which:

(a) is organized under the laws of, and has its principal place of business in, the United States;

(b) is not an investment company (other than a small business investment company wholly owned by the business development company) or a company that would be an investment company but for certain exclusions under the 1940 Act; and

(c) satisfies any of the following:

(i) does not have any class of securities that is traded on a national securities exchange;

(ii) has a class of securities listed on a national securities exchange, but has an aggregate market value of outstanding voting and non-voting common equity of less than \$250 million;

(iii) is controlled by a business development company or a group of companies including a business development company and the business development company has an affiliated person who is a director of the eligible portfolio company; or

(iv) is a small and solvent company having total assets of not more than \$4 million and capital and surplus of not less than

\$2 million;

(2) Securities of any eligible portfolio company that we control;

(3) Securities purchased in a private transaction from a U.S. issuer that is not an investment company or from an affiliated person of the issuer, or in transactions incident thereto, if the issuer is in bankruptcy and subject to reorganization or if the issuer, immediately prior to the purchase of its securities was unable to meet its obligations as they came due without material assistance other than conventional lending or financing arrangements;

(4) Securities of an eligible portfolio company purchased from any person in a private transaction if there is no ready market for such securities and we already own 60% of the outstanding equity of the eligible portfolio company;

(5) Securities received in exchange for or distributed on or with respect to securities described in (1) through (4) above, or pursuant to the exercise of warrants or rights relating to such securities; or

(6) Cash, cash equivalents, U.S. government securities or high-quality debt securities maturing in one year or less from the time of investment.

In addition, a business development company must be operated for the purpose of making investments in the types of securities described in (1), (2) or (3) above.

Temporary Investments

Pending investment in other types of "qualifying assets," as described above, our investments may consist of cash, cash equivalents, U.S. government securities or high-quality debt securities maturing in one year or less from the time of investment, which we refer to, collectively, as temporary investments, so that 70% of our assets are qualifying assets. We may invest in U.S. Treasury bills or in repurchase agreements, provided that such agreements are fully collateralized by cash or securities issued by the U.S. government or its agencies. A repurchase agreement (which is substantially similar to a secured loan)

involves the purchase by an investor, such as us, of a specified security and the simultaneous agreement by the seller to repurchase it at an agreed-upon future date and at a price that is greater than the purchase price by an amount that reflects an agreed-upon interest rate. There is no percentage restriction on the proportion of our assets that may be invested in such repurchase agreements. However, if more than 25% of our total assets constitute repurchase agreements from a single counterparty, we would generally not meet the diversification tests in order to qualify as a RIC for U.S. federal income tax purposes. Thus, we do not intend to enter into repurchase agreements with a single counterparty in excess of this limit. Our Investment Adviser will monitor the creditworthiness of the counterparties with which we enter into repurchase agreement transactions.

Managerial Assistance to Portfolio Companies

Business development companies generally must offer to make available to the issuer of the securities significant managerial assistance, except in circumstances where either (i) the business development company controls such issuer of securities or (ii) the business development company purchases such securities in conjunction with one or more other persons acting together and one of the other persons in the group makes available such managerial assistance. Making available significant managerial assistance means, among other things, any arrangement whereby the business development company, through its directors, officers or employees (if any), offers to provide, and, if accepted, does so provide, significant guidance and counsel concerning the management, operations or business objectives and policies of a portfolio company.

Senior Securities

We are permitted, under specified conditions, to issue multiple classes of debt and one class of stock senior to our common stock if our asset coverage, as defined in the 1940 Act, is at least equal to 200% immediately after each such issuance. In addition, while any senior securities remain outstanding, we may be prohibited from making distributions to our stockholders or repurchasing such securities or shares unless we meet the applicable asset coverage ratios at the time of the distribution or repurchase. We may also borrow amounts up to 5% of the value of our total assets for temporary or emergency purposes without regard to asset coverage. For a discussion of the risks associated with leverage, see "Risk Factors — Risks Relating to Our Business and Structure — Regulations governing our operation as a business development company and RIC affect our ability to raise, and the way in which we raise, additional capital or borrow for investment purposes, which may have a negative effect on our growth" and "— Because we borrow money, the potential for loss on amounts invested in us will be magnified and may increase the risk of investing in us."

We received exemptive relief from the SEC to permit us to exclude the debt of our SBIC subsidiaries guaranteed by the United States Small Business Administration, or SBA, from the definition of senior securities in the 200% asset coverage ratio we are required to maintain under the 1940 Act. This exemptive relief provides us increased flexibility under the 200% asset coverage test by permitting us to borrow more than we would otherwise be able to under the 1940 Act absent the receipt of this exemptive relief.

Common Stock

We are not generally able to issue and sell our common stock at a price below net asset value per share. We may, however, sell our common stock, warrants, options or rights to acquire our common stock, at a price below the current net asset value of the common stock if our Board of Directors determines that such sale is in our best interests and that of our stockholders, and our stockholders approve such sale. In any such case, the price at which our securities are to be issued and sold may not be less than a price which, in the determination of our Board of Directors, closely approximates the market value of such securities (less any distributing commission or discount). We may also make rights offerings to our stockholders at prices per share less than the net asset value per share, subject to applicable requirements of the 1940 Act. See "Risk Factors — Risks Relating to Our Business and Structure — Regulations governing our operation as a business development company and RIC affect our ability to raise, and the way in which we raise, additional capital or borrow for investment purposes, which may have a negative effect on our growth."

Code of Ethics

We have adopted a joint code of ethics with OCSI pursuant to Rule 17j-1 under the 1940 Act and we have also approved the investment adviser's code of ethics that was adopted by it under Rule 17j-1 under the 1940 Act and Rule 204A-1 under the Advisers Act. These codes establish procedures for personal investments and restrict certain personal securities transactions. Personnel subject to the code may invest in securities for their personal investment accounts, including securities that may be purchased or held by us, so long as such investments are made in accordance with the code's requirements. You may read and copy the codes of ethics at the SEC's Public Reference Room located at 100 F Street, NE, Washington, DC 20549. You may obtain information on the operation of the Public Reference Room by calling the SEC at 1-800-SEC-0330. In addition, the

codes of ethics are available on the EDGAR Database on the SEC's website at *http://www.sec.gov* and are available at the Investors: Corporate Governance portion of our website at *www.oaktreespecialtylending.com*.

Compliance Policies and Procedures

We and our Investment Adviser have adopted and implemented written policies and procedures reasonably designed to prevent violation of the federal securities laws and are required to review these compliance policies and procedures annually for their adequacy and the effectiveness of their implementation. Our Chief Compliance Officer is responsible for administering these policies and procedures.

Proxy Voting Policies and Procedures

We have delegated our proxy voting responsibility to our Investment Adviser. The proxy voting policies and procedures of our investment adviser are set forth below. The guidelines are reviewed periodically by our Investment Adviser and our non-interested directors, and, accordingly, are subject to change.

Introduction

As an investment adviser registered under the Advisers Act, our Investment Adviser has a fiduciary duty to act solely in the best interests of its clients. As part of this duty, it recognizes that it must vote client securities in a timely manner free of conflicts of interest and in the best interests of its clients.

These policies and procedures for voting proxies for the investment advisory clients of our Investment Adviser are intended to comply with Section 206 of, and Rule 206(4)-6 under, the Advisers Act.

Proxy Voting Policies

Our Investment Adviser will vote proxies relating to our securities in the best interest of our stockholders. It will review on a case-by-case basis each proposal submitted for a stockholder vote to determine its impact on the portfolio securities held by us. The proxy voting decisions of our Investment Adviser with respect to any of our investments are made by the investment professionals responsible for monitoring such investment. To ensure that its vote is not the product of a conflict of interest, our Investment Adviser requires that: (a) anyone involved in the decision-making process disclose to its legal and compliance personnel any potential conflict that he or she is aware of and any contact that he or she has had with any interested party regarding a proxy vote; and (b) employees involved in the decision making process or vote administration are prohibited from revealing how our Investment Adviser intends to vote on a proposal in order to reduce any attempted influence from interested parties.

Proxy Voting Records

You may obtain information, without charge, regarding how our Investment Adviser and Former Adviser voted proxies for us for the most recent 12month period ended June 30, 2017 with respect to our portfolio securities by making a written request for proxy voting information to: Oaktree Specialty Lending Corporation, Chief Compliance Officer, 333 South Grand Avenue, 28th Floor, Los Angeles, CA 90071.

Other

We are subject to periodic examination by the SEC for compliance with the 1940 Act.

We are required to provide and maintain a bond issued by a reputable fidelity insurance company to protect us against larceny and embezzlement. Furthermore, as a business development company, we are prohibited from protecting any director or officer against any liability to us or our stockholders arising from willful misfeasance, bad faith, gross negligence or reckless disregard of the duties involved in the conduct of such person's office.

Securities Exchange Act and Sarbanes-Oxley Act Compliance

We are subject to the reporting and disclosure requirements of the Exchange Act, including the filing of quarterly, annual and current reports, proxy statements and other required items. In addition, we are subject to the Sarbanes-Oxley Act of 2002, or the Sarbanes-Oxley Act, which imposes a wide variety of regulatory requirements on publicly-held companies and their insiders. For example:

• pursuant to Rule 13a-14 under the Exchange Act, our chief executive officer and chief financial officer are required to certify the accuracy of the financial statements contained in our periodic reports;



- pursuant to Item 307 of Regulation S-K, our periodic reports are required to disclose our conclusions about the effectiveness of our disclosure controls and procedures; and
- pursuant to Rule 13a-15 under the Exchange Act, our management is required to prepare a report regarding its assessment of our internal control over financial reporting. Our independent registered public accounting firm is required to audit our internal control over financial reporting.

Small Business Investment Company Regulations

Our wholly-owned SBIC subsidiaries are subject to regulation and oversight by the SBA. Our SBIC subsidiaries' licenses allow them to obtain leverage by issuing SBA-guaranteed debentures, subject to customary procedures. As of September 30, 2017, we had no SBA-guaranteed debentures outstanding, and we had commenced actions to surrender such licenses to the SBA. Our SBIC subsidiaries held approximately \$140.0 million, or 8.7%, of our total assets at September 30, 2017.

We have received exemptive relief from the SEC to permit us to exclude the debt of our SBIC subsidiaries guaranteed by the SBA from the definition of senior securities in the 200% asset coverage test under the 1940 Act, which allows us increased flexibility under the 200% asset coverage test by permitting us to borrow more than we would otherwise be able to absent the receipt of this exemptive relief.

Our SBIC subsidiaries are subject to regulation and oversight by the SBA until such time as their respective SBIC license is surrendered to the SBA.

Stock Exchange Corporate Governance Regulations

Each of the NASDAQ Global Select Market and the New York Stock Exchange has adopted corporate governance regulations that listed companies must comply with. We are in compliance with such corporate governance regulations applicable to business development companies.

Taxation as a Regulated Investment Company

As a business development company, we have elected to be treated, and intend to continue to qualify annually, as a RIC under Subchapter M of the Code. As a RIC, we generally will not be subject to corporate-level U.S. federal income taxes on any income that we distribute (or are deemed to have distributed) to our stockholders as dividends for U.S. federal income tax purposes. To continue to qualify as a RIC, we must, among other things, meet certain source-of-income and asset diversification requirements (as described below). In addition, to qualify for RIC tax treatment we must distribute to our stockholders, for each taxable year, dividends of an amount generally equal to at least 90% of our "investment company taxable income," which is generally our ordinary income plus the excess of our realized net short-term capital gains over our realized net long-term capital losses, determined without regard to any deduction for dividends paid, or the Annual Distribution Requirement.

If we qualify as a RIC and satisfy the Annual Distribution Requirement, then we generally will not be subject to U.S. federal income tax on the portion of our income we distribute (or are deemed to distribute) to stockholders. We will be subject to U.S. federal income tax at the regular corporate rates on any income or capital gains not distributed (or deemed distributed) to our stockholders.

We will be subject to a 4% nondeductible U.S. federal excise tax on certain undistributed income unless we timely distribute dividends in respect of each calendar year of an amount at least equal to the sum of (1) 98% of our net ordinary income (taking into account certain deferrals and elections) for each calendar year, (2) 98.2% of our capital gain net income (adjusted for certain ordinary losses) for the one-year period ending October 31 in that calendar year and (3) any net ordinary income or capital gain net income recognized, but not distributed, in preceding years and on which we paid no U.S. federal corporate income tax, or the Excise Tax Avoidance Requirement. We generally will endeavor in each taxable year to make sufficient distributions to our stockholders to avoid any U.S. federal excise tax on our earnings.

In order to qualify as a RIC for U.S. federal income tax purposes, we must, among other things:

- continue to maintain our election to be treated as a business development company under the 1940 Act at all times during each taxable year;
- derive in each taxable year at least 90% of our gross income from dividends, interest, payments with respect to loans of certain securities, gains from the sale of stock or other securities, net income from certain "qualified publicly traded partnerships," or other income derived with respect to our business of investing in such stock or securities, or the 90% Income Test; and
- diversify our holdings so that at the end of each quarter of the taxable year:

- at least 50% of the value of our assets consists of cash, cash equivalents, U.S. Government securities, securities of other RICs, and other securities if such other securities of any one issuer do not represent more than 5% of the value of our assets or more than 10% of the outstanding voting securities of the issuer; and
- no more than 25% of the value of our assets is invested in the securities, other than U.S. government securities or securities of other RICs, of
 one issuer, of two or more issuers that are controlled, as determined under applicable Code rules, by us and that are engaged in the same or
 similar or related trades or businesses or of certain "qualified publicly traded partnerships," or the Diversification Tests.

Earnings considered qualifying income in determining our satisfaction of the 90% Income Test may exclude such income as management fees received in connection with our SBIC subsidiaries or other potential outside managed funds and certain other fees.

We may be required to recognize taxable income in circumstances in which we do not receive cash. For example, if we hold debt instruments that are treated under applicable tax rules as having OID (such as debt instruments with PIK interest or, in certain cases, increasing interest rates or debt issued with warrants), we generally would be required to include in income each taxable year a portion of the OID that accrues over the life of the debt instrument, regardless of whether cash representing such income is received by us in the same taxable year. We also may be required to include in income other amounts that we have not yet received in cash, such as PIK interest and deferred loan origination fees that are paid after origination of a loan or are paid in non-cash compensation such as warrants or stock. Because any OID or other amounts accrued will be included in our investment company taxable income for the taxable year of accrual, we may be required to make a distribution to our stockholders in order to satisfy the Annual Distribution Requirement or the Excise Tax Avoidance Requirement, even though we will not have received any corresponding cash amount.

Although we do not presently expect to do so, we are authorized to borrow funds and to sell assets in order to satisfy the Annual Distribution Requirement or the Excise Tax Avoidance Requirement. However, under the 1940 Act, we are not permitted in certain circumstances to make distributions to our stockholders while our debt obligations and other senior securities are outstanding unless certain "asset coverage" tests are met. Moreover, our ability to dispose of assets to meet Annual Distribution Requirement or the Excise Tax Avoidance Requirement may be limited by (1) the illiquid nature of our portfolio and/or (2) other requirements relating to maintaining our status as a RIC. If we dispose of assets in order to meet the Annual Distribution Requirement or the Excise Tax Avoidance Requirement, we may make such dispositions at times that, from an investment standpoint, are not advantageous.

RISK FACTORS

Item 1A. Risk Factors

Investing in our securities involves a number of significant risks. In addition to the other information contained in this annual report on Form 10-K, you should consider carefully the following information before making an investment in our securities. The risks set out below are not the only risks we or other business development companies face. Additional risks and uncertainties not presently known to us or not presently deemed material by us might also impair our operations and performance. If any of the following events occur, our business, financial condition and results of operations could be materially and adversely affected. In such case, our net asset value and the trading price of our securities could decline, and you may lose part or all of your investment. This section also describes the special risks of investing in business development companies, including the risks associated with investing in a portfolio of small and developing or financially troubled businesses.

Risks Relating to Economic Conditions

Economic recessions or downturns may have a material adverse effect on our business, financial condition and results of operations, and could impair the ability of our portfolio companies to repay debt or pay interest.

Economic recessions or downturns may result in a prolonged period of market illiquidity which could have a material adverse effect on our business, financial condition and results of operations. Unfavorable economic conditions also could increase our funding costs, limit our access to the capital markets or result in a decision by lenders not to extend credit to us. These events could limit our investment originations, limit our ability to grow and negatively impact our operating results. In addition, uncertainty with regard to economic recovery from recessions or downturns could also have a negative impact on our business, financial condition and results of operations.

When recessionary conditions exist, the financial results of small and mid-sized companies, like those in which we invest, typically experience deterioration, which could ultimately lead to difficulty in meeting debt service requirements and an increase in defaults. Additionally, the end markets for certain of our portfolio companies' products and services would likely experience negative economic trends. Further, adverse economic conditions may decrease the value of collateral securing some of our loans and the value of our equity investments. As a result, we may need to modify the payment terms of our investments, including changes in PIK interest provisions and/or cash interest rates. The performances of certain of our portfolio companies have been, and may continue to be, negatively impacted by these economic or other conditions, which may result in our receipt of a reduced level of interest income from our portfolio companies and/or losses or charge offs related to our investments, and, in turn, may adversely affect distributable income and have a material adverse effect on our results of operations.

Global economic, political and market conditions, including downgrades of the U.S. credit rating, may adversely affect our business, results of operations and financial condition, including our revenue growth and profitability.

The current worldwide financial market situation, as well as various social and political tensions in the United States and around the world, may contribute to increased market volatility, may have long-term effects on the United States and worldwide financial markets and may cause economic uncertainties or deterioration in the U.S. and worldwide. The impact of downgrades by rating agencies to the U.S. government's sovereign credit rating or its perceived creditworthiness as well as potential government shutdowns could adversely affect the U.S. and global financial markets and economic conditions. Since 2010, several European Union, or EU, countries have faced budget issues, some of which may have negative long-term effects for the economies of those countries and other EU countries. There is continued concern about national-level support for the Euro and the accompanying coordination of fiscal and wage policy among European Economic and Monetary Union member countries. In addition, the fiscal policy of foreign nations, such as Russia and China, may have a severe impact on the worldwide and U.S. financial markets. The decision made in the United Kingdom referendum to leave the EU (the so-called "Brexit") has led to volatility in global financial markets and may lead to weakening in consumer, corporate and financial confidence in the United Kingdom and Europe. The extent and process by which the United Kingdom will exit the EU remain unclear at this time and could lead to political and economic uncertainty and periods of exacerbated volatility in both the United Kingdom and in wider European markets. Additionally, volatility in the Chinese stock markets and global markets for commodities may affect other financial markets worldwide. We cannot predict the effects of these or similar events in the future on the U.S. and global economies and securities markets or on our investments. We monitor developments and seek to manage our investments in a manner consistent with achieving our investment objective, but there c

Risks Relating to Our Business and Structure

Our Investment Adviser has limited experience operating under the constraints imposed on us as a business development company, which may hinder the achievement of our investment objectives.

The 1940 Act imposes numerous constraints on the operations of business development companies that do not apply to other investment vehicles managed by Oaktree and its affiliates. Business development companies are required, for example, to invest at least 70% of their total assets primarily in securities of U.S. private or thinly-traded public companies, cash, cash equivalents, U.S. government securities and other high-quality debt instruments that mature in one year or less from the date of investment. Our Investment Adviser does not have any experience operating under these constraints, which may hinder our ability to take advantage of attractive investment opportunities and to achieve our investment objective. Our Investment Adviser's track record and achievements are not necessarily indicative of the future results it will achieve. Accordingly, we can offer no assurance that we will replicate the historical performance of other investment companies with which our investment professionals have been affiliated and we caution that our investment returns could be substantially lower than the returns achieved by such other companies.

Changes in interest rates, changes in the method for determining LIBOR and the potential replacement of LIBOR may affect our cost of capital and net investment income.

General interest rate fluctuations and changes in credit spreads on floating rate loans may have a substantial negative impact on our investments and investment opportunities and, accordingly, may have a material adverse effect on our rate of return on invested capital, our net investment income, our net asset value and the market price of our common stock. The majority of our debt investments have, and are expected to have, variable interest rates that reset periodically based on benchmarks such as the London Interbank Offered Rate, or LIBOR, or the federal funds rate, or prime rate, so an increase in interest rates may make it more difficult for our portfolio companies to service their obligations under the debt investments that we will hold and increase defaults even where our investment income increases. In addition, any increase in interest rates would make it more expensive to use debt to finance our investments. Decreases in credit spreads on debt that pays a floating rate of return would have an impact on the income generation of our floating rate assets. Trading prices for debt that pays a fixed rate of return tend to fall as interest rates rise. Trading prices tend to fluctuate more for fixed rate securities that have longer maturities.

In addition, because we borrow to fund our investments, a portion of our net investment income is dependent upon the difference between the interest rate at which we borrow funds and the interest rate at which we invest these funds. Portions of our investment portfolio and our borrowings have floating rate components. As a result, a significant change in market interest rates could have a material adverse effect on our net investment income. In periods of rising interest rates, our cost of funds could increase, which would reduce our net investment income. We may hedge against interest rate fluctuations by using standard hedging instruments such as interest rate swap agreements, futures, options and forward contracts, subject to applicable legal requirements, including all necessary registrations (or exemptions from registration) with the Commodity Futures Trading Commission. These activities may limit our ability to participate in the benefits of lower interest rates with respect to the hedged borrowings. Adverse developments resulting from changes in interest rates or hedging transactions could have a material adverse effect on our business, financial condition and results of operations.

As a result of concerns about the accuracy of the calculation of LIBOR, a number of British Bankers' Association, or BBA, member banks entered into settlements with certain regulators and law enforcement agencies with respect to the alleged manipulation of LIBOR. Actions by the BBA, regulators or law enforcement agencies as a result of these or future events, may result in changes to the manner in which LIBOR is determined. Potential changes, or uncertainty related to such potential changes may adversely affect the market for LIBOR-based securities, including our portfolio of LIBOR-indexed, floating-rate debt securities and our borrowings. In addition, changes or reforms to the determination or supervision of LIBOR may result in a sudden or prolonged increase or decrease in reported LIBOR, which could have an adverse impact on the market for LIBOR-based securities or the value of our portfolio of LIBOR-indexed, floating-rate debt securities and our borrowings.

In July 2017, the head of the United Kingdom Financial Conduct Authority announced the desire to phase out the use of LIBOR by the end of 2021. There is currently no definitive information regarding the future utilization of LIBOR or of any particular replacement rate. As such, the potential effect of any such event on our cost of capital and net investment income cannot yet be determined.

A general increase in interest rates will likely have the effect of increasing our net investment income, which would make it easier for our Investment Adviser to receive incentive fees.

Any general increase in interest rates would likely have the effect of increasing the interest rate that we receive on many of our debt investments. Accordingly, a general increase in interest rates may make it easier for our Investment Adviser to meet the quarterly hurdle rate for payment of income incentive fees under the New Investment Advisory Agreement and may result in a substantial increase in the amount of incentive fee on income payable to our New Investment Adviser.

A significant portion of our investment portfolio is and will continue to be recorded at fair value as determined in good faith by our Board of Directors and, as a result, there is and will continue to be uncertainty as to the value of our portfolio investments.

Under the 1940 Act, we are required to carry our portfolio investments at market value or, if there is no readily available market value, at fair value as determined by our Board of Directors. Typically, there is not a public market for the securities of the privately held companies in which we have invested and will generally continue to invest. As a result, we value these securities quarterly at fair value as determined in good faith by our Board of Directors. The fair value of such securities may change, potentially materially, between the date of the fair value determination by our Board of Directors and the release of the financial results for the corresponding period or the next date at which fair value is determined.

Certain factors that may be considered in determining the fair value of our investments include the nature and realizable value of any collateral, the portfolio company's earnings and its ability to make payments on its indebtedness, the markets in which the portfolio company does business, comparison to comparable publicly-traded companies, discounted cash flow and other relevant factors. Because such valuations, and particularly valuations of private securities and private companies, are inherently uncertain, may fluctuate over short periods of time and may be based on estimates, our determinations of fair value may differ materially from the values that would have been used if a ready market for these securities existed. In addition, any

investments that include OID or PIK interest may have unreliable valuations because their continuing accruals require ongoing judgments about the collectability of their deferred payments and the value of their underlying collateral. Due to these uncertainties, our fair value determinations may cause our net asset value on a given date to materially understate or overstate the value that we may ultimately realize upon the sale of one or more of our investments. As a result, investors purchasing our common stock based on an overstated net asset value would pay a higher price than the realizable value of our investments might warrant.

Our ability to achieve our investment objective depends on our Investment Adviser's ability to support our investment process; if our Investment Adviser were to lose any of its key personnel, our ability to achieve our investment objective could be significantly harmed.

We depend on the investment expertise, skill and network of business contacts of the senior personnel of our Investment Adviser. Our Investment Adviser evaluates, negotiates, structures, executes, monitors and services our investments. Key personnel of our Investment Adviser could depart at any time. Our Investment Adviser's capabilities in structuring the investment process, providing competent, attentive and efficient services to us, and facilitating access to financing on acceptable terms depend on the employment of investment professionals in adequate number and of adequate sophistication to match the corresponding flow of transactions. The departure of key personnel or of a significant number of the investment professionals or partners of our Investment Adviser, could have a material adverse effect on our ability to achieve our investment objective. Our Investment Adviser may need to hire, train, supervise and manage new investment professionals to participate in our investment selection and monitoring process and may not be able to find investment professionals in a timely manner or at all.

Our business model depends to a significant extent upon strong referral relationships, and the inability of the personnel associated with our Investment Adviser to maintain or develop these relationships, or the failure of these relationships to generate investment opportunities, could adversely affect our business.

We expect that personnel associated with our Investment Adviser will maintain and develop their relationships with intermediaries, banks and other sources, and we will rely to a significant extent upon these relationships to provide us with potential investment opportunities. If these individuals fail to maintain their existing relationships or develop new relationships with other sources of investment opportunities, we may not be able to grow or maintain our investment portfolio. In addition, individuals with whom the personnel associated with our Investment Adviser have relationships are not obligated to provide us with investment opportunities, and, therefore, there is no assurance that such relationships will generate investment opportunities for us. The failure of the personnel associated with our Investment Adviser to maintain existing relationships, grow new relationships, or for those relationships to generate investment opportunities could have an adverse effect on our business, financial condition and results of operations.

We may face increasing competition for investment opportunities, which could reduce returns and result in losses.

We compete for investments with other business development companies, public and private funds (including hedge funds, mezzanine funds and collateralized loan obligations) and private equity funds (to the extent they provide an alternative form of financing), as well as traditional financial services companies such as commercial and investment banks, commercial financing companies and other sources of financing. Many of our competitors are substantially larger and have considerably greater financial, technical and marketing resources than we do. For example, some competitors may have a lower cost of capital and access to funding sources that are not available to us. In addition, some of our competitors may have higher risk tolerances or different risk assessments than we have. These characteristics could allow our competitors to consider a wider variety of investments, establish more relationships and offer better pricing and more flexible structuring than we are able to do. We may lose investment opportunities if we do not match our competitors' pricing, terms and structure. If we are forced to match our competitors' pricing, terms and structure, we may not be able to achieve acceptable returns on our investments or may bear substantial risk of capital loss. A significant increase in the number and/or the size of our competitors in this target market could force us to accept less attractive investment terms. Furthermore, many of our competitors are not subject to, the regulatory restrictions that the 1940 Act imposes on us as a business development company.

Our incentive fee may induce our Investment Adviser to make speculative investments.

The incentive fee payable by us to our Investment Adviser may create an incentive for it to make investments on our behalf that are risky or more speculative than would be the case in the absence of such compensation arrangement, which could result in higher investment losses, particularly during cyclical economic downturns. The incentive fee payable to our Investment Adviser is calculated separately in two components as a percentage of the income (subject to a hurdle rate) and as a percentage of the realized gain on invested capital, which may encourage our Investment Adviser to use leverage to increase the return on our investments or otherwise manipulate our income so as to recognize income in quarters where the hurdle rate is exceeded and may result in an obligation for us to pay an incentive fee to the Investment Adviser even if we have incurred a loss for an applicable period. Under certain circumstances, the use of leverage may increase the likelihood of default, which would disfavor the holders of our common stock.

The incentive fee payable by us to our Investment Adviser also may create an incentive for our Investment Adviser to invest on our behalf in instruments that have a deferred interest feature. Under these investments, we would accrue the interest over the life of the investment but would not receive the cash income from the investment until the end of the investment's term, if at all. Our net investment income used to calculate the income portion of our incentive fee, however, includes accrued interest. Thus, a portion of the incentive fee would be based on income that we have not yet received in cash and may never receive in cash if the portfolio company is unable to satisfy such interest payment obligation to us. While we may make incentive fee payments on income accruals that we may not collect in the future and with respect to which we do not have a formal "clawback" right against our Investment Adviser, the amount of accrued income written off in any period will reduce the income in the period in which such write-off was taken and thereby reduce such period's incentive fee payment.

In addition, commencing with the fiscal year ending September 30, 2019, our Investment Adviser will receive an incentive fee based upon net capital gains realized on our investments. Unlike the portion of the incentive fee based on income, there is no performance threshold applicable to the portion of the incentive fee based on net capital gains. As a result, our Investment Adviser may have a tendency to invest more in investments that are likely to result in capital gains as compared to income producing securities. Such a practice could result in our investing in more speculative securities than would otherwise be the case, which could result in higher investment losses, particularly during economic downturns.

Given the subjective nature of the investment decisions made by our Investment Adviser on our behalf, we will be unable to monitor these potential conflicts of interest between us and our Investment Adviser.

Our base management fee may induce our Investment Adviser to incur leverage.

The fact that our base management fee is payable based upon our gross assets, which includes borrowings for investment purposes, may encourage our Investment Adviser to use leverage to make additional investments. Under certain circumstances, the use of increased leverage may increase the likelihood of default, which would disfavor holders of our common stock. Given the subjective nature of the investment decisions made by our Investment Adviser on our behalf, we may not be able to monitor this potential conflict of interest.

The incentive fee we pay to our Investment Adviser relating to capital gains may be effectively greater than 17.5%.

Commencing with the fiscal year ending September 30, 2019, the Investment Adviser can earn an incentive fee based on our capital gains, calculated on a cumulative basis from the beginning of the fiscal year ending September 30, 2019 through the end of each fiscal year. As a result of the operation of the cumulative method of calculating such capital gains portion of the incentive fee, the cumulative aggregate capital gains fee received by our Investment Adviser could be effectively greater than 17.5%, depending on the timing and extent of subsequent net realized capital losses or net unrealized depreciation. This result would occur to the extent that, following receipt by the Investment Adviser of a capital gain incentive fee, we subsequently recognize capital depreciation and capital losses in excess of cumulative recognized capital gains. We cannot predict whether, or to what extent, this payment calculation would affect your investment in our stock.

Because we borrow money, the potential for loss on amounts invested in us will be magnified and may increase the risk of investing in us.

Borrowings, also known as leverage, magnify the potential for loss on invested equity capital. If we continue to use leverage to partially finance our investments, through borrowings from banks and other lenders, you will experience increased risks of investing in our common stock. We borrow under our credit facilities, have issued 4.875% unsecured notes due 2019, or the 2019 Notes, 5.875% unsecured notes due 2024, or the 2024 Notes, and 6.125% unsecured notes due 2028, or the 2028 Notes, and may issue other debt securities or enter into other types of borrowing arrangements in the future. If the value of our assets decreases, leveraging would cause net asset value to decline more sharply than it otherwise would have had we not leveraged. Similarly, any decrease in our income would cause net income to decline more sharply than it would have had we not borrowed. Such a decline could negatively affect our ability to make common stock distributions or scheduled debt payments. Leverage is generally considered a speculative investment technique and we only intend to use leverage if expected returns will exceed the cost of borrowing.

As of September 30, 2017, we had \$226.5 million of outstanding indebtedness under our secured syndicated revolving credit facility with certain lenders party thereto from time to time and ING Capital LLC, as administrative agent, or as amended, the ING facility, \$29.5 million of outstanding indebtedness under our credit facility with Sumitomo Mitsui Banking Corporation, or SMBC, an affiliate of Sumitomo Mitsui Financial Group, Inc., as administrative agent, and each of the lenders from time to time party thereto, or the Sumitomo facility, \$250.0 million of outstanding 2019 Notes, \$75.0 million of outstanding 2024 Notes, \$86.3 million of outstanding 2028 Notes and \$13.5 million of secured borrowings outstanding. These debt instruments require periodic payments of interest. The weighted average interest rate charged on our borrowings as of September 30, 2017 was 4.7% (exclusive of deferred financing costs). We will need to generate sufficient cash flow to make these required interest payments. In order for us to cover our annual interest payments on indebtedness, we must achieve annual returns on our September 30, 2017 total assets of at least 1.98%. If we are unable to meet the financial obligations under our credit facilities, the lenders under the credit facilities will have a superior claim to our assets over our stockholders. If we are unable to meet the financial obligations under the 2019 Notes, 2024 Notes or 2028 Notes, the holders thereof will have the right to declare the principal amount and accrued and unpaid interest on such notes to be due and payable immediately.

As a business development company, under the 1940 Act we generally are not permitted to incur indebtedness unless immediately after such borrowing we have an asset coverage for total borrowings of at least 200% (i.e., the amount of debt may not exceed 50% of the value of our assets). We have received exemptive relief from the SEC to permit us to exclude the debt of any SBIC subsidiaries guaranteed by the SBA from the definition of senior securities in the 200% asset coverage ratio we are required to maintain under the 1940 Act. As a result of our receipt of this relief, we have the ability to incur leverage in excess of the amounts set forth in the 1940 Act. If we incur leverage in excess of the amounts set forth in the 1940 Act. If we had not incurred such additional leverage and the effects of leverage described above will be magnified. In addition, if legislation to modify the 1940 Act and increase the amount of debt that business development companies may incur by modifying the asset coverage percentage were enacted into law, we would able to incur additional indebtedness.

Illustration. The following table illustrates the effect of leverage on returns from an investment in our common stock assuming various annual returns, net of expenses. The calculations in the table below are hypothetical and actual returns may be higher or lower than those appearing below.

Assumed Return on Portfolio (Net of Expenses)	- 10%	- 5%	0%	5%	10%
Corresponding net return to common stockholder	-22.31%	-13.00%	-3.69%	5.62%	14.94%

For purposes of this table, we have assumed \$1.6 billion in total assets, \$680.3 million in debt outstanding, \$867.7 million in net assets as of September 30, 2017, and a weighted average interest rate of 4.7% as of September 30, 2017 (exclusive of deferred financing costs). Actual interest payments may be different.

Substantially all of our assets are subject to security interests under secured credit facilities and if we default on our obligations under the facilities, we may suffer adverse consequences, including foreclosure on our assets.

As of September 30, 2017, substantially all of our assets were pledged as collateral under our credit facilities. If we default on our obligations under these facilities, the lenders may have the right to foreclose upon and sell, or otherwise transfer, the collateral subject to their security interests or their superior claim. In such event, we may be forced to sell our investments to raise funds to repay our outstanding borrowings in order to avoid foreclosure and these forced sales may be at times and at prices we would not consider advantageous. Moreover, such deleveraging of our company could significantly impair our ability to effectively operate our business in the manner in which we have historically operated. As a result, we could be forced to curtail or cease new investment activities and lower or eliminate the distributions that we have historically paid to our stockholders.

In addition, if the lenders exercise their right to sell the assets pledged under our credit facilities, such sales may be completed at distressed sale prices, thereby diminishing or potentially eliminating the amount of cash available to us after repayment of the amounts outstanding under the credit facilities.

Because we intend to distribute at least 90% of our taxable income each taxable year to our stockholders in connection with our election to be treated as a RIC, we will continue to need additional capital to finance our growth.

In order to qualify for the tax benefits available to RICs and to minimize corporate-level U.S. federal income taxes, we intend to distribute to our stockholders at least 90% of our taxable income each taxable year, except that we may retain certain net capital gains for investment, and treat such amounts as deemed distributions to our stockholders. If we elect to treat any amounts as deemed distributions, we would be subject to income taxes at the corporate rate applicable to net capital gains on such deemed distributions on behalf of our stockholders. As a result of these requirements, we will likely need to raise capital from other sources to grow our business. As a business development company, we generally are required to meet a coverage ratio of total assets, less liabilities and indebtedness not represented by senior securities, to total senior securities, which includes all of our borrowings and any outstanding preferred stock, of at least 200%. These requirements limit the amount that we may borrow. Because we will continue to need capital to grow our investment portfolio, these limitations may prevent us from incurring debt and require us to raise additional equity at a time when it may be disadvantageous to do so.

While we expect to be able to issue additional equity securities, we cannot assure you that equity financing will be available to us on favorable terms, or at all. Also, as a business development company, we generally are not permitted to issue equity securities priced below net asset value without stockholder approval. If additional funds are not available to us, we could be forced to curtail or cease new investment activities, and our net asset value and share price could decline.

Our ability to enter into transactions with our affiliates is restricted.

We are prohibited under the 1940 Act from participating in certain transactions with certain of our affiliates without the prior approval of the members of our independent directors and, in some cases, the SEC. Any person that owns, directly or indirectly, 5% or more of our outstanding voting securities is our affiliate for purposes of the 1940 Act and we are generally prohibited from buying or selling any securities (other than our securities) from or to such affiliate, absent the prior approval of our independent directors. The 1940 Act also prohibits certain "joint" transactions with certain of our affiliates, which could include investments in the same portfolio company (whether at the same or different times), without prior approval of our independent directors and, in some cases, the SEC. If a person acquires more than 25% of our voting securities, we will be prohibited from buying or selling any security (other than any security of which we are the issuer) from or to such person or certain of that person's affiliates, or entering into prohibited joint transactions with such person, absent the prior approval of the SEC. Similar restrictions limit our ability to transact business with our officers or directors or their affiliates. As a result of these restrictions, we may be prohibited from buying or selling any security (other than any security of which we are the issuer) from or to any portfolio company of a private equity fund managed by our investment adviser without the prior approval of the SEC, which may limit the scope of investment opportunities that would otherwise be available to us.

Our Investment Adviser has received exemptive relief from the SEC to allow certain managed funds and accounts to co-invest, subject to the conditions of the relief granted by the SEC, where doing so is consistent with the applicable registered fund's or business development company's investment strategy as well as applicable law (including the terms and conditions of the exemptive order issued by the SEC). Under the terms of this exemptive relief permitting us to co-invest with other funds managed by our Investment Adviser and its affiliates, a "required majority" (as defined in Section 57(o) of the 1940 Act) of our independent directors must make certain conclusions in connection with a co-investment transaction, including that (1) the terms of the proposed transaction, including the consideration to be paid, are reasonable and fair to us and our stockholders and do not involve overreaching of us or our stockholders on the part of any person concerned, (2) the transaction is consistent with the interests of our stockholders and is consistent with our investment objectives and strategies and (3) the investment by other funds advised by our Investment Adviser or its affiliates would not disadvantage us and our participation would not be on a basis different from, or less advantageous than, that of any other fund advised by our Investment Adviser or its affiliates.

participating in the transaction. We intend to co-invest, subject to the conditions included in the exemptive order we received from the SEC, with certain of our affiliates. We may also invest alongside funds managed by our Investment Adviser and its affiliates in certain circumstances where doing so is consistent with applicable law and SEC staff interpretations. For example, we may invest alongside such accounts consistent with guidance promulgated by the staff of the SEC permitting us and such other accounts to purchase interests in a single class of privately placed securities so long as certain conditions are met, including that our Investment Adviser, acting on our behalf and on behalf of other clients, negotiates no term other than price.

There are significant potential conflicts of interest that could adversely impact our investment returns.

Our executive officers and directors, and certain members of our Investment Adviser, serve or may serve as officers, directors or principals of entities that operate in the same or a related line of business as we do or of investment funds managed by our affiliates. For example, Oaktree presently serves as the investment adviser to OCSI, a publicly-traded business development company with over \$600 million of total assets at fair value as of September 30, 2017. OCSI has historically invested in senior secured loans, including first lien, unitranche and second lien debt instruments that pay interest at rates which are determined periodically on the basis of a floating base lending rate, made to private middle-market companies whose debt is rated below investment grade, similar to those we target for investment. Therefore, there may be certain investment opportunities that satisfy the investment riteria for both OCSI and us. OCSI operates as a distinct and separate public company and any investment in our common stock will not be an investment in OCSI. In addition, all of our executive officers and four of our independent directors serve in substantially similar capacities for OCSI. Oaktree and its affiliates also manage and sub-advise private investment funds and accounts, and may manage other such funds and accounts in the future, which have investment mandates that are similar, in whole and in part, with ours. Accordingly, they may have obligations to investors in those entities, the fulfillment of which might not be in the best interests of us or our stockholders. For example, the personnel of our Investment Adviser may face conflicts of interest in the allocation of investment opportunities to us and such other funds and accounts.

Oaktree has investment allocation guidelines that govern the allocation of investment opportunities among the investment funds and accounts managed or sub-advised by Oaktree and its affiliates. To the extent an investment opportunity is appropriate for us or OCSI or any other investment fund or account managed or sub-advised by Oaktree or its affiliates, Oaktree will adhere to its investment allocation guidelines in order to determine a fair and equitable allocation.

We may invest alongside funds and accounts managed or sub-advised by our Investment Adviser and its affiliates in certain circumstances where doing so is consistent with applicable law and SEC staff interpretations. For example, we may invest alongside such accounts consistent with guidance promulgated by the staff of the SEC permitting us and such other accounts to purchase interests in a single class of privately placed securities so long as certain conditions are met, including that our Investment Adviser, acting on our behalf and on behalf of other clients, negotiates no term other than price or terms related to price.

In addition, on October 18, 2017, our Investment Adviser received exemptive relief from the SEC to allow certain managed funds and accounts, each of whose investment adviser is Oaktree or an investment adviser controlling, controlled by or under common control with Oaktree, to participate in negotiated co-investment transactions where doing so is consistent with the applicable registered fund's or business development company's investment objective and strategies as well as regulatory requirements and other pertinent factors, and pursuant to the conditions of the exemptive relief. Each potential co-investment opportunity that falls under the terms of the exemptive relief and is appropriate for us and any affiliated fund or account, and satisfies the then-current boardestablished criteria, will be offered to us and such other eligible funds and accounts. If there is a sufficient amount of securities to satisfy all participants, the securities will be allocated among the participants in accordance with their proposed order size and if there is an insufficient amount of securities to satisfy all participants, the securities will be allocated pro rata based on the investment proposed by the applicable investment adviser to such participant, up to the amount proposed to be invested by each, which is reviewed and approved by an independent committee of legal, compliance and accounting professionals at our Investment Adviser. Although Oaktree will endeavor to allocate investment opportunities in a fair and equitable manner, we and our common stockholders could be adversely affected to the extent investment opportunities are allocated among us and other investment vehicles managed or sponsored by, or affiliated with, our executive officers, directors and members of our Investment Adviser. We might not participate in each individual opportunity, but will, on an overall basis, be entitled to participate equitably with other entities managed by Oaktree and its affiliates. Oaktree seeks to treat all clients fairly and equitably such that none receive preferential treatment vis-à-vis the others over time, in a manner consistent with its fiduciary duty to each of them; however, in some instances, especially in instances of limited liquidity, the factors may not result in pro rata allocations or may result in situations where certain funds or accounts receive allocations where others do not.

Pursuant to the New Investment Advisory Agreement, our Investment Adviser's liability is limited and we are required to indemnify our Investment Adviser against certain liabilities. This may lead our Investment Adviser to act in a riskier manner in

performing its duties and obligations under the New Investment Advisory Agreement than it would if it were acting for its own account, and creates a potential conflict of interest.

Pursuant to the New Administration Agreement, the Oaktree Administrator furnishes us with the facilities, including our principal executive office, and administrative services necessary to conduct our day-to-day operations. We pay the Oaktree Administrator its allocable portion of overhead and other expenses incurred by the Oaktree Administrator in performing its obligations under the New Administration Agreement, including, without limitation a portion of the rent at market rates and the compensation of our Chief Financial Officer, Chief Compliance Officer, their respective staffs and other non-investment professionals at Oaktree that perform duties for us. This arrangement creates conflicts of interest that our Board of Directors must monitor.

A failure on our part to maintain our qualification as a business development company would significantly reduce our operating flexibility.

If we fail to continuously qualify as a business development company, we might be subject to regulation as a registered closed-end investment company under the 1940 Act, which would significantly decrease our operating flexibility. In addition, failure to comply with the requirements imposed on business development companies by the 1940 Act could cause the SEC to bring an enforcement action against us. See "— Business Development Company Regulations."

Regulations governing our operation as a business development company and RIC affect our ability to raise, and the way in which we raise, additional capital or borrow for investment purposes, which may have a negative effect on our growth.

In order to qualify for the tax benefits available to RICs and to minimize corporate-level U.S. federal income taxes, we intend to distribute to our stockholders at least 90% of our taxable income each taxable year, except that we may retain certain net capital gains for investment, and treat such amounts as deemed distributions to our stockholders. If we elect to treat any amounts as deemed distributions, we would be subject to income taxes at the corporate rate on such deemed distributions on behalf of our stockholders.

As a business development company, we may issue "senior securities," including borrowing money from banks or other financial institutions only in amounts such that our asset coverage, as defined in the 1940 Act, equals at least 200% after such incurrence or issuance, provided that, pursuant to exemptive relief we received from the SEC, we are permitted to exclude the debt of our SBIC subsidiaries guaranteed by the SBA from the definition of senior securities in calculating our 200% asset coverage ratio under the 1940 Act. These requirements limit the amount that we may borrow, may unfavorably limit our investment opportunities and may reduce our ability in comparison to other companies to profit from favorable spreads between the rates at which we can borrow and the rates at which we can lend. If the value of our assets declines, we may be unable to satisfy the asset coverage test, which could prohibit us from paying distributions and could prevent us from being subject to tax as a RIC. If we cannot satisfy the asset coverage test, we may be required to sell a portion of our investments and, depending on the nature of our debt financing, repay a portion of our indebtedness at a time when such sales may be disadvantageous.

Because we will continue to need capital to grow our investment portfolio, these limitations may prevent us from incurring debt and require us to raise additional equity at a time when it may be disadvantageous to do so. As a result of these requirements we need to periodically access the capital markets to raise cash to fund new investments at a more frequent pace than our privately owned competitors. We generally are not able to issue or sell our common stock at a price below net asset value per share, which may be a disadvantage as compared with other public companies or private investment funds. If our common stock trades at a discount to net asset value, this restriction could adversely affect our ability to raise capital. We may, however, sell our common stock, or warrants, options or rights to acquire our common stock, at a price below the current net asset value of the common stock if our Board of Directors and independent directors determine that such sale is in our best interests and the best interests of our stockholders, and our stockholders as well as those stockholders that are not affiliated with us approve such sale in accordance with the requirements of the 1940 Act. In any such case, the price at which our securities are to be issued and sold may not be less than a price that, in the determination of our Board of Directors, closely approximates the market value of such securities (less any underwriting commission or discount).

We also may make rights offerings to our stockholders at prices less than net asset value, subject to applicable requirements of the 1940 Act. If we raise additional funds by issuing more shares of our common stock or issuing senior securities convertible into, or exchangeable for, our common stock, the percentage ownership of our stockholders may decline at that time and such stockholders may experience dilution. Moreover, we can offer no assurance that we will be able to issue and sell additional equity securities in the future, on terms favorable to us or at all.

In addition, we may in the future seek to securitize our portfolio securities to generate cash for funding new investments. To securitize loans, we would likely create a wholly-owned subsidiary and contribute a pool of loans to the subsidiary. We would then sell interests in the subsidiary on a non-recourse basis to purchasers and we would retain all or a portion of the

equity in the subsidiary. An inability to successfully securitize our loan portfolio could limit our ability to grow our business or fully execute our business strategy and may decrease our earnings, if any. The securitization market is subject to changing market conditions and we may not be able to access this market when we would otherwise deem appropriate. Moreover, the successful securitization of our portfolio might expose us to losses as the residual investments in which we do not sell interests will tend to be those that are riskier and more apt to generate losses. The 1940 Act also may impose restrictions on the structure of any securitization.

We may experience fluctuations in our quarterly results.

We could experience fluctuations in our quarterly results due to a number of factors, including our ability or inability to make investments in companies that meet our investment criteria, the interest rate payable on the debt securities we acquire, changes in accrual status of our portfolio company investments, distributions, the level of our expenses, variations in and the timing of the recognition of realized and unrealized gains or losses, the degree to which we encounter competition in our market and general economic conditions. As a result of these factors, results for any period should not be relied upon as being indicative of performance in future periods.

Our Board of Directors may change our investment objective, operating policies and strategies without prior notice or stockholder approval, the effects of which may be adverse.

Our Board of Directors has the authority to modify or waive our current investment objective, operating policies and strategies without prior notice and without stockholder approval. We cannot predict the effect any changes to our current investment objective, operating policies and strategies would have on our business, net asset value, operating results and value of our stock. However, the effects might be adverse, which could negatively impact our ability to pay you distributions and cause you to lose part or all of your investment.

We may not be able to pay you distributions, our distributions may not grow over time and a portion of our distributions may be a return of capital.

We intend to pay distributions to our stockholders out of assets legally available for distribution. We cannot assure you that we will achieve investment results that will allow us to sustain a specified level of cash distributions or periodic increases in cash distributions. In addition, the inability to satisfy the asset coverage test applicable to us as a business development company can limit our ability to pay distributions. All distributions will be paid at the discretion of our Board of Directors and will depend on our earnings, our financial condition, maintenance of our ability to be subject to tax as a RIC, compliance with applicable business development company regulations and such other factors as our Board of Directors may deem relevant from time to time. We cannot assure you that we will continue to pay distributions to our stockholders at current levels, or at all.

When we make distributions, our distributions generally will be treated as dividends for U.S. federal income tax purposes to the extent such distributions are paid out of our current or accumulated earnings and profits. Distributions in excess of current and accumulated earnings and profits will be treated as a non-taxable return of capital to the extent of a stockholder's basis in our stock and, assuming that a stockholder holds our stock as a capital asset, thereafter as a capital gain. A return of capital generally is a return of a stockholder's investment rather than a return of earnings or gains derived from our investment activities. Moreover, we may pay all or a substantial portion of our distributions from the proceeds of the sale of shares of our common stock or from borrowings in anticipation of future cash flow, which could constitute a return of stockholders' capital and will lower such stockholders' tax basis in our shares, which may result in increased tax liability to stockholders when they sell or otherwise dispose of such shares. The tax liability incurred by such stockholders upon the sale or other disposition of shares of our common stock may increase even if such shares are sold at a loss.

We will be subject to corporate-level U.S. federal income tax if we are unable to maintain our qualification as a RIC under Subchapter M of the Code or do not satisfy the Annual Distribution Requirement.

To maintain our tax status as a RIC and be relieved of U.S. federal taxes on income and gains distributed to our stockholders, we must meet the following annual distribution, income source and asset diversification requirements:

- The Annual Distribution Requirement will be satisfied if we distribute dividends to our stockholders each taxable year of an amount generally at least equal to 90% of the sum of our net taxable income plus realized net short-term capital gains in excess of realized net long-term capital losses, if any. Because we use debt financing, we are and may, in the future, be subject to certain financial covenants under our debt arrangements that could, under certain circumstances, restrict us from making distributions necessary to satisfy the Annual Distribution Requirement. If we are unable to obtain cash from other sources, we could fail to qualify for RIC tax treatment and thus could become subject to corporate-level income tax.
- The 90% Income Test will be satisfied if we earn at least 90% of our gross income for each taxable year from dividends, interest, gains from the sale of stock or securities or similar sources.

• The Diversification Tests will be satisfied if, at the end of each quarter of our taxable year, at least 50% of the value of our assets consist of cash, cash equivalents, U.S. government securities, securities of other RICs, and other acceptable securities; and no more than 25% of the value of our assets can be invested in the securities, other than U.S. government securities or securities of other RICs, of one issuer, of two or more issuers that are controlled, as determined under applicable Code rules, by us and that are engaged in the same or similar or related trades or businesses or of certain "qualified publicly traded partnerships." Failure to meet these requirements may result in our having to dispose of certain investments quickly in order to prevent the loss of RIC status. Because most of our investments will be in private companies, and therefore will be relatively illiquid, any such dispositions could be made at disadvantageous prices and could cause us to incur substantial losses.

If we fail to be subject to tax as a RIC and are subject to entity-level U.S. federal corporate income tax, the resulting corporate taxes could substantially reduce our net assets, the amount of income available for distribution and the amount of our distributions.

We may have difficulty paying our required distributions if we are required to recognize income for U.S. federal income tax purposes before or without receiving cash representing such income.

For U.S. federal income tax purposes, we generally are required to include in income certain amounts that we have not yet received in cash, such as OID or certain income accruals on contingent payment debt instruments, which may occur if we receive warrants in connection with the origination of a loan or possibly in other circumstances. Such OID is generally required to be included in income before we receive any corresponding cash payments. In addition, our loans typically contain PIK interest provisions. Any PIK interest, computed at the contractual rate specified in each loan agreement, is generally required to be added to the principal balance of the loan and recorded as interest income. We also may be required to include in income certain other amounts that we do not receive, and may never receive, in cash. To avoid the imposition of corporate-level tax on us, this non-cash source of income may need to be distributed to our stockholders in cash or, in the event that we determine to do so, in shares of our common stock, even though we may have not yet collected and may never collect the cash relating to such income.

Since, in certain cases, we may recognize income before or without receiving cash representing such income, we may have difficulty meeting the Annual Distribution Requirement necessary to be relieved of entity-level U.S. federal taxes on income and gains distributed to our stockholders. Accordingly, we may have to sell or otherwise dispose of some of our investments at times and/or at prices we would not consider advantageous, raise additional debt or equity capital or forgo new investment opportunities for this purpose. If we are not able to obtain cash from other sources, we may fail to satisfy the Annual Distribution Requirement and thus become subject to corporate-level U.S. federal income tax.

We may in the future choose to pay distributions partly in our own stock, in which case you may be subject to tax in excess of the cash you receive.

We may distribute taxable distributions that are payable in part in our stock. In accordance with certain applicable Treasury regulations and other related administrative pronouncements issued by the Internal Revenue Service, or the IRS, a RIC may be eligible to treat a distribution of its own stock as fulfilling its RIC distribution requirements if each stockholder is permitted to elect to receive his or her entire distribution in either cash or stock of the RIC, subject to the satisfaction of certain guidelines. If too many stockholders elect to receive cash (which generally may not be less than 20% of the value of the overall distribution), each stockholder electing to receive cash must receive a pro rata amount of cash (with the balance of the distribution paid in stock). If these and certain other requirements are met, for U.S. federal income tax purposes, the amount of the distribution paid in stock generally will be equal to the amount of cash that could have been received instead of stock. Taxable stockholders receiving such distributions will be required to include the full amount of the distribution as ordinary income (or as long-term capital gain to the extent such distribution is properly reported as a capital gain dividend) to the extent of their share of our current and accumulated earnings and profits for U.S. federal income tax purposes. As a result, a U.S. stockholder may be subject to tax with respect to such distributions in excess of any cash received. If a U.S. stockholder sells the stock it receives as a distribution in order to pay this tax, the sales proceeds may be less than the amount included in income with respect to withhold U.S. tax with respect to such distribution, including in respect of all or a portion of such distribution that is payable in stock. In addition, if a significant number of our stockholders determine to sell shares of our stock in order to pay taxes owed on a distribution, such sales may put downward pressure on the trading price of our stock.

We may enter into reverse repurchase agreements, which are another form of leverage.

We may enter into reverse repurchase agreements as part of our management of our temporary investment portfolio. Our entry into any such reverse repurchase agreements would be subject to the 1940 Act limitations on leverage. In connection

with entry into a reverse repurchase agreement, we would effectively pledge our assets as collateral to secure a short-term loan. Generally, the other party to the agreement would make a loan to us in an amount equal to a percentage of the fair value of the collateral we have pledged. At the maturity of the reverse repurchase agreement, we will be required to repay the loan and then receive back our collateral. While used as collateral, the assets continue to pay principal and interest which are for the benefit of us.

Our use of reverse repurchase agreements, if any, involves many of the same risks involved in our use of leverage. For example, the market value of the securities acquired in the reverse repurchase agreement may decline below the price of the securities that we have sold but we would remain obligated to purchase those securities, meaning that we bear the risk of loss that the proceeds at settlement are less than the fair value of the securities pledged. In addition, the market value of the securities retained by us may decline. If a buyer of securities under a reverse repurchase agreement were to file for bankruptcy or experience insolvency, we would be adversely affected. In addition, due to the interest costs associated with reverse repurchase agreements, our net asset value would decline, and, in some cases, we may be worse off than if we had not used such agreements.

We are currently subject to an SEC investigation that could adversely affect our financial condition, business and results of operations.

We are the subject of an SEC investigation principally related to the activities of our Former Adviser, and we may possibly be subject to a variety of additional claims and lawsuits as well as additional SEC examinations or investigations. See "Business - Legal Proceedings." The outcome of the SEC investigation may materially adversely affect our business, financial condition, and/or operating results and may continue without resolution for long periods of time. Litigation and responses to the SEC's inquiries might consume substantial amounts of our management's time and attention, and that time and the devotion of these resources may, at times, be disproportionate to the amounts at stake. The SEC investigation is subject to inherent uncertainties and management's view of these matters may change in the future. A material adverse impact on our financial statements also could occur for the period in which the effect of an unfavorable final outcome becomes probable and reasonably estimable, particularly where the claims with respect to a particular period exceed both the amount of our insurance coverage relating to claims made with respect to the same period and the amount of any indemnification recoverable from Fifth Street Holdings L.P. In addition, we may incur expenses associated with defending ourselves against this litigation and other future claims and responding to the SEC's inquiries, and these expenses may be material to our earnings in future periods that might exceed the amount of any indemnification recoverable from Fifth Street Holdings L.P. Under the New Investment Advisory Agreement, we are required to indemnify our Investment Adviser for its expenses incurred in any litigation arising from the rendering of our Investment Adviser's services under the investment advisory agreement or otherwise as our Investment Adviser absent willful misfeasance, bad faith or gross negligence in the performance of its duties or by reason of the reckless disregard of its duties and obligations, and our Former Advise

We may be unable to invest a significant portion of the net proceeds from an offering of our securities on acceptable terms within an attractive timeframe.

Delays in investing the net proceeds raised in an offering of our securities may cause our performance to be worse than that of other fully invested business development companies or other lenders or investors pursuing comparable investment strategies. We cannot assure you that we will be able to identify any investments that meet our investment objective or that any investment that we make will produce a positive return. We may be unable to invest the net proceeds of any offering on acceptable terms within the time period that we anticipate or at all, which could harm our financial condition and operating results.

We anticipate that, depending on market conditions, it may take us a substantial period of time to invest substantially all of the net proceeds of any offering in securities meeting our investment objective. During this period, we will invest the net proceeds of an offering primarily in cash, cash equivalents, U.S. government securities, repurchase agreements and high-quality debt instruments maturing in one year or less from the time of investment, which may produce returns that are significantly lower than the returns which we expect to achieve when our portfolio is fully invested in securities meeting our investment objective. As a result, any distributions that we pay during this period may be substantially lower than the distributions that we may be able to pay when our portfolio is fully invested in securities meeting our investment objective. In addition, until such time as the net proceeds of an offering are invested in securities meeting our investment objective, the market price for our common stock may decline. Thus, the return on your investment may be lower than when, if ever, our portfolio is fully invested in securities meeting our investment objective.

Changes in laws or regulations governing our operations may adversely affect our business or cause us to alter our business strategy.

We and our portfolio companies are subject to regulation at the local, state and federal level. New legislation may be enacted or new interpretations, rulings or regulations could be adopted, including those governing the types of investments we are permitted to make or that impose limits on our ability to pledge a significant amount of our assets to secure loans or that restrict the operations of a portfolio company, any of which could harm us and our stockholders and the value of our investments, potentially with retroactive effect. For example, President Trump and certain members of Congress have indicated that they intend to seek to amend or repeal the Dodd-Frank Wall Street Reform and Consumer Protection Act, which influences many aspects of the financial services industry, and to substantially amend and reform the Code. Any amendment or repeal of such legislation, or changes in regulations or regulatory interpretations thereof, could create uncertainty in the near term, which could have a material adverse impact on our business, financial condition and results of operations.

Additionally, any changes to the laws and regulations governing our operations relating to permitted investments may cause us to alter our investment strategy in order to avail ourselves of new or different opportunities. Such changes could result in material differences to the strategies and plans set forth herein and may result in our investment focus shifting from the areas of expertise of our Investment Adviser to other types of investments in which our Investment Adviser may have less expertise or little or no experience. Thus, any such changes, if they occur, could have a material adverse effect on our results of operations and the value of your investment.

We have identified a material weakness in our internal control over financial reporting that, if not properly remediated, could result in material misstatements in our financial statements in future periods.

We identified a material weakness relating to our internal control over financial reporting under standards established by the Public Company Accounting Oversight Board, or PCAOB, for the period ended September 30, 2017. The PCAOB defines a material weakness as a deficiency, or a combination of deficiencies, in internal control over financial reporting such that there is a reasonable possibility that a material misstatement of the company's annual or interim financial statements will not be prevented or detected on a timely basis. A deficiency in internal control exists when the design or operation of a control does not allow management or employees, in the normal course of performing their assigned functions, to prevent or detect misstatements on a timely basis.

We have taken and will take a number of actions to remediate this material weakness, but some of these measures will take time to be fully integrated and confirmed to be effective. We cannot assure you that the steps taken will remediate such weaknesses, nor can we be certain of whether additional actions will be required or the costs of any such actions. Until measures are fully implemented and tested, the identified material weakness may continue to exist.

We may need to take additional measures to fully mitigate these issues, and the measures we have taken, and expect to take, to improve our internal controls may not be sufficient to address the issues identified, to ensure that our internal controls are effective or to ensure that the identified material weaknesses or significant deficiencies or other material weaknesses or deficiencies will not result in a material misstatement of our annual or interim financial statements. In addition, other material weaknesses or deficiencies may be identified in the future. If we are unable to correct material weaknesses or deficiencies in internal controls in a timely manner, our ability to record, process, summarize and report financial information accurately and within the time periods specified in the rules and forms of the SEC will be adversely affected. This failure could negatively affect the market price and trading liquidity of our securities, cause investors to lose confidence in our reported financial information, subject us to civil and criminal investigations and penalties, and generally materially and adversely impact our business and financial condition.

Future control deficiencies could prevent us from accurately and timely reporting our financial results.

We may identify deficiencies in our internal control over financial reporting in the future, including significant deficiencies and material weaknesses. A "significant deficiency" is a deficiency, or a combination of deficiencies, in internal control over financial reporting that is less severe than a material weakness, yet important enough to merit attention by those responsible for oversight of a company's financial reporting.

Our failure to identify deficiencies in our internal control over financial reporting in a timely manner or remediate any deficiencies, or the identification of material weaknesses or significant deficiencies in the future could prevent us from accurately and timely reporting our financial results.

Our SBIC subsidiaries are subject to SBA regulations.

As of September 30, 2017, we held two licenses from the SBA to operate two of our wholly-owned subsidiaries as SBICs under Section 301(c) of the Small Business Investment Act of 1958, as amended, or the Small Business Investment Act. As of September 30, 2017, we had commenced actions to surrender such licenses to the SBA. Our SBIC subsidiaries are subject to regulation and oversight by the SBA, including certain limitations on the financing terms of investments by SBICs in portfolio

companies and prohibitions on providing funds for certain purposes or to businesses in a few prohibited industries. SBA regulations require that an SBIC be periodically examined and audited by the SBA to determine its compliance with the relevant SBA regulations.

Until our SBIC licenses are surrendered to the SBA, we are partially dependent on our SBIC subsidiaries for cash distributions to enable us to meet the RIC distribution requirements. Our SBIC subsidiaries may be limited by the Small Business Investment Act and SBA regulations governing SBICs, from making certain distributions to us that may be necessary to maintain our status as a RIC. We cannot assure you that the SBA will grant any waivers from such restrictions and if our SBIC subsidiaries are unable to obtain a waiver, compliance with the SBA regulations may prevent us from making certain distributions and result in our loss of RIC tax treatment and a consequent imposition of an entity-level tax on us.

We are subject to risks associated with communications and information systems.

We depend on the communications and information systems of our Investment Adviser and its affiliates as well as certain third-party service providers. As our reliance on these systems has increased, so have the risks posed to these communications and information systems. Any failure or interruption in these systems could cause disruptions in our activities. In addition, these systems are subject to potential attacks, including through adverse events that threaten the confidentiality, integrity or availability of our information resources. These attacks, which may include cyber incidents, may involve a third party gaining unauthorized access to our communications or information systems for purposes of misappropriating assets, stealing confidential information, corrupting data or causing operational disruption. Any such attack could result in disruption to our business, misstated or unreliable financial data, liability for stolen assets or information, increased cybersecurity protection and insurance costs, litigation and damage to our business relationships, any of which could have a material adverse effect on our business, financial condition and results of operations.

We incur significant costs as a result of being a publicly traded company.

As a publicly-traded company, we incur legal, accounting and other expenses, including costs associated with the periodic reporting requirements applicable to a company whose securities are registered under the Exchange Act, as well as additional corporate governance requirements, including requirements under the Sarbanes-Oxley Act, and other rules implemented by the SEC and the listing standards of the NASDAQ Global Select Market.

Risks Relating to Our Investments

Our investments in portfolio companies may be risky, and we could lose all or parts of our investments.

The companies in which we invest are typically highly leveraged, and, in most cases, our investments in such companies are not rated by any rating agency. If such investments were rated, we believe that they would likely receive a rating from a nationally recognized statistical rating organization of below investment grade (i.e., below BBB- or Baa), which is often referred to as "high yield" and "junk." Exposure to below investment grade securities involves certain risks, and those securities are viewed as having predominately speculative characteristics with respect to the issuer's capacity to pay interest and repay principal. Investing in small and mid-sized companies involves a number of significant risks. As of September 30, 2017, 53.0% of our debt portfolio at fair value consisted of debt securities for which issuers were not required to make principal payments until the maturity of such debt securities, which could result in a substantial loss to us if such issuers are unable to refinance or repay their debt at maturity. Increases in interest rates may affect the ability of our portfolio companies to repay debt or pay interest, which may in turn affect the value of our portfolio investments, and our business, financial condition and results of operations. Among other things, our portfolio companies:

- may have limited financial resources, may have limited or negative EBITDA and may be unable to meet their obligations under their debt instruments
 that we hold, which may be accompanied by a deterioration in the value of any collateral and a reduction in the likelihood of us realizing any
 guarantees from subsidiaries or affiliates of our portfolio companies that we may have obtained in connection with our investments, as well as a
 corresponding decrease in the value of the equity components of our investments;
- may have shorter operating histories, narrower product lines, smaller market shares and/or significant customer concentrations than larger businesses, which tend to render them more vulnerable to competitors' actions and market conditions, as well as general economic downturns;
- may operate in regulated industries and/or provide services to federal, state or local governments, or operate in industries that provide services to
 regulated industries or federal, state or local governments, any of which could lead to delayed payments for services or subject the company to
 changing payment and reimbursement rates or other terms;
- may not have collateral sufficient to pay any outstanding interest or principal due to us in the event of a default by these companies;

- are more likely to depend on the management talents and efforts of a small group of people; therefore, the death, disability, resignation or termination of one or more of these persons could have a material adverse impact on our portfolio company and, in turn, on us;
- may have difficulty accessing the capital markets to fund capital needs, which may limit their ability to grow or repay outstanding indebtedness at maturity;
- generally have less predictable operating results, may from time to time be parties to litigation, may be engaged in rapidly changing businesses with products subject to a substantial risk of obsolescence, and may require substantial additional capital to support their operations, finance expansion or maintain their competitive position; and
- generally have less publicly available information about their businesses, operations and financial condition. If we are unable to uncover all material information about these companies, we may not make a fully informed investment decision, and as a result may lose part or all of our investment.

In addition, in the course of providing managerial assistance to certain of our portfolio companies, certain of our officers and directors may serve as directors on the boards of such companies. To the extent that litigation arises out of our investments in these companies, our officers and directors may be named as defendants in such litigation, which could result in an expenditure of funds (through our indemnification of such officers and directors) and the diversion of management time and resources.

We may be exposed to higher risks with respect to our investments that include OID or PIK interest.

Our investments may include OID and contractual PIK interest, which represents contractual interest added to a loan balance and due at the end of such loan's term. To the extent OID or PIK interest constitute a portion of our income, we are exposed to typical risks associated with such income being required to be included in taxable and accounting income prior to receipt of cash, including the following:

- OID and PIK instruments may have higher yields, which reflect the payment deferral and credit risk associated with these instruments;
- OID and PIK accruals may create uncertainty about the source of our distributions to stockholders;

• OID and PIK instruments may have unreliable valuations because their continuing accruals require continuing judgments about the collectability of the deferred payments and the value of the collateral; and

• OID and PIK instruments may represent a higher credit risk than coupon loans.

An investment strategy focused primarily on privately held companies presents certain challenges, including the lack of available information about these companies.

We invest primarily in privately held companies. Generally, little public information exists about these companies, including typically a lack of audited financial statements and ratings by third parties. Furthermore, such an investment strategy involves a dependence on the management talents and efforts of a small group of people as well as a greater vulnerability to economic downturns. We must therefore rely on the ability of our Investment Adviser to obtain adequate information to evaluate the potential risks of investing in these companies. These companies and their financial information may not be subject to the Sarbanes-Oxley Act and other rules that govern public companies. If we are unable to uncover all material information about these companies, we may not make a fully informed investment decision, and we may lose money on our investments. These factors could affect our investment returns.

If we acquire the securities and obligations of distressed or bankrupt companies, such investments may be subject to significant risks, including lack of income, extraordinary expenses, uncertainty with respect to satisfaction of debt, lower-than-expected investment values or income potentials and resale restrictions.

We may acquire the securities and other obligations of distressed or bankrupt companies. At times, distressed debt obligations may not produce income and may require us to bear certain extraordinary expenses (including legal, accounting, valuation and transaction expenses) in order to protect and recover our investment. Therefore, to the extent we invest in distressed debt, our ability to achieve current income for our stockholders may be diminished, particularly where the portfolio company has negative EBITDA.

We also will be subject to significant uncertainty as to when and in what manner and for what value the distressed debt we invest in will eventually be satisfied whether through a liquidation, an exchange offer or plan of reorganization involving the distressed debt securities or a payment of some amount in satisfaction of the obligation. In addition, even if an exchange offer is made or plan of reorganization is adopted with respect to distressed debt held by us, there can be no assurance that the securities or other assets received by us in connection with such exchange offer or plan of reorganization will not have a lower value or income potential than may have been anticipated when the investment was made.

Moreover, any securities received by us upon completion of an exchange offer or plan of reorganization may be restricted as to resale. As a result of our participation in negotiations with respect to any exchange offer or plan of reorganization with respect to an issuer of distressed debt, we may be restricted from disposing of such securities.

The lack of liquidity in our investments may adversely affect our business.

We invest, and will continue to invest, in companies whose securities are not publicly traded, and whose securities are subject to legal and other restrictions on resale or are otherwise less liquid than publicly traded securities. In fact, all of our assets may be invested in illiquid securities. The illiquidity of these investments may make it difficult for us to sell these investments when desired. In addition, if we are required to liquidate all or a portion of our portfolio quickly, we may realize significantly less than the value at which we had previously recorded these investments. Our investments are usually subject to contractual or legal restrictions on resale or are otherwise illiquid because there is usually no established trading market for such investments. In addition, we may also face restrictions on our ability to liquidate our investments if our Investment Adviser or any of its affiliates have material nonpublic information regarding the portfolio company. The illiquidity of most of our investments may make it difficult for us to dispose of them at a favorable price, and, as a result, we may suffer losses.

We may not have the funds or ability to make additional investments in our portfolio companies.

After our initial investment in a portfolio company, we may be called upon from time to time to provide additional funds to such company or have the opportunity to increase our investment through a follow-on investment. There is no assurance that we will make, or will have sufficient funds to make, follow-on investments. Any decisions not to make a follow-on investment or any inability on our part to make such an investment may have a negative impact on a portfolio company in need of such an investment, may result in a missed opportunity for us to increase our participation in a successful operation, may reduce the expected yield on the investment or impair the value of our investment in any such portfolio company.

Our portfolio companies may incur debt that ranks equally with, or senior to, our investments in such companies.

We invest primarily in first lien, second lien and subordinated debt issued by small and mid-sized companies. Our portfolio companies may have, or may be permitted to incur, other debt that ranks equally with, or senior to, the debt in which we invest. By their terms, such debt instruments may entitle the holders to receive payments of interest or principal on or before the dates on which we are entitled to receive payments with respect to the debt instruments in which we invest. Also, in the event of insolvency, liquidation, dissolution, reorganization or bankruptcy of a portfolio company, holders of debt instruments ranking senior to our investment in that portfolio company would typically be entitled to receive payment in full before we receive any distribution. After repaying such senior creditors, such portfolio company may not have any remaining assets to use for repaying its obligation to us. In the case of debt ranking equally with debt instruments in which we invest, we would have to share on an equal basis any distributions with other creditors holding such debt in the event of an insolvency, liquidation, dissolution, reorganization or bankruptcy of the relevant portfolio company.

The disposition of our investments may result in contingent liabilities.

In connection with the disposition of an investment in private securities, we may be required to make representations about the business and financial affairs of the portfolio company typical of those made in connection with the sale of a business. We may also be required to indemnify the purchasers of such investment to the extent that any such representations turn out to be inaccurate or with respect to certain potential liabilities. These arrangements may result in contingent liabilities that ultimately yield funding obligations that must be satisfied through our return of certain distributions previously made to us.

There may be circumstances where our debt investments could be subordinated to claims of other creditors or we could be subject to lender liability claims.

Even though we have structured some of our investments as senior loans, if one of our portfolio companies were to enter bankruptcy proceedings, a bankruptcy court might re-characterize our debt investment and subordinate all or a portion of our claim to that of other creditors, depending on the facts and circumstances, including the extent to which we actually provided managerial assistance to that portfolio company. We may also be subject to lender liability claims for actions taken by us with respect to a borrower's business or instances where we exercise control over the borrower. It is possible that we could become subject to a lender's liability claim, including as a result of actions taken in rendering significant managerial assistance.

Second priority liens on collateral securing loans that we make to our portfolio companies may be subject to control by senior creditors with first priority liens. If there is a default, the value of the collateral may not be sufficient to repay in full both the first priority creditors and us.

Certain loans that we make to portfolio companies will be secured on a second priority basis by the same collateral securing senior secured debt of such companies. The first priority liens on the collateral will secure the portfolio company's obligations under any outstanding senior debt and may secure certain other future debt that may be permitted to be incurred by the company under the agreements governing the loans. The holders of obligations secured by the first priority liens on the collateral will generally control the liquidation of and be entitled to receive proceeds from any realization of the collateral to repay their obligations in full before us. In addition, the value of the collateral in the event of liquidation will depend on market and economic conditions, the availability of buyers and other factors. There can be no assurance that the proceeds, if any, from the sale or sales of all of the collateral would be sufficient to satisfy the loan obligations secured by the second priority liens after payment in full of all obligations secured by the first priority liens, then we, to the extent not repaid from the proceeds of the sale of the collateral, will only have an unsecured claim against the company's remaining assets, if any.

The rights we may have with respect to the collateral securing the loans we make to our portfolio companies with senior debt outstanding may also be limited pursuant to the terms of one or more inter-creditor agreements that we enter into with the holders of senior debt. Under such an inter-creditor agreement, at any time that obligations that have the benefit of the first priority liens are outstanding, any of the following actions may be taken with respect to the collateral and will be at the direction of the holders of the obligations secured by the first priority liens: the ability to cause the commencement of enforcement proceedings against the collateral; the ability to control the conduct of such proceedings; the approval of amendments to collateral documents; releases of liens on the collateral; and waivers of past defaults under collateral documents. We may not have the ability to control or direct such actions, even if our rights are adversely affected.

If we make unsecured debt investments, we may lack adequate protection in the event our portfolio companies become distressed or insolvent and will likely experience a lower recovery than more senior debtholders in the event such portfolio companies default on their indebtedness.

We have made, and may in the future make, unsecured debt investments in portfolio companies. Unsecured debt investments are unsecured and junior to other indebtedness of the portfolio company. As a consequence, the holder of an unsecured debt investment may lack adequate protection in the event the portfolio company becomes distressed or insolvent and will likely experience a lower recovery than more senior debtholders in the event the portfolio company defaults on its indebtedness. In addition, unsecured debt investments of small and mid-sized companies are often highly illiquid and in adverse market conditions may experience steep declines in valuation even if they are fully performing.

We may incur greater risk with respect to investments we acquire through assignments or participations of interests.

Although we originate a substantial portion of our loans, we may acquire loans through assignments or participations of interests in such loans. The purchaser of an assignment typically succeeds to all the rights and obligations of the assigning institution and becomes a lender under the credit agreement with respect to such debt obligation. However, the purchaser's rights can be more restricted than those of the assigning institution, and we may not be able to unilaterally enforce all rights and remedies under an assigned debt obligation and with regard to any associated collateral. A participation typically results in a contractual relationship only with the institution participating out the interest and not directly with the borrower. Sellers of participations typically include banks, broker-dealers, other financial institutions and lending institutions. In purchasing participations, we generally will have no right to enforce compliance by the borrower with the terms of the loan agreement against the borrower, and we may not directly benefit from the collateral supporting the debt obligation in which we have purchased the participations in lending syndicates, we will not be able to conduct the same level of due diligence on a borrower or the quality of the loan with respect to which we are buying a participation as we would conduct if we were investing directly in the loan. This difference may result in us being exposed to greater credit or fraud risk with respect to such loans than we expected when initially purchasing the participation.

Our investments in Internet and software companies are subject to many risks, including regulatory concerns, litigation risks and intense competition.

As of September 30, 2017, our investments in Internet and software companies represented 17.2% of our total portfolio, at fair value. Our investments in Internet and software companies are subject to substantial risks. For example, our portfolio companies face intense competition since their businesses are rapidly evolving and intensely competitive, and are subject to changing technology, shifting user needs, and frequent introductions of new products and services. Internet and software companies have many competitors in different industries, including general purpose search engines, vertical search engines and e-commerce sites, social networking sites, traditional media companies, and providers of online products and services. Potential competitors to our portfolio companies in the Internet and software industries range from large and established companies to emerging start-ups. Further, such companies are subject to laws that were adopted prior to the advent of the Internet and related technologies and, as a result, do not contemplate or address the unique issues of the Internet and related technologies. The laws that do reference the Internet are being interpreted by the courts, but their applicability and scope remain uncertain. For example, the laws relating to the liability of providers of online services are currently unsettled both within the United States and abroad. Claims have been threatened and filed under both U.S. and foreign laws for defamation, invasion of privacy and other tor claims, unlawful activity, copyright and trademark infringement, or other theories based on the nature and content of the materials searched and the ads posted by a company's users, a company's users. Further, the growth of Internet and software companies into a variety of new regulatory issues and may subject such companies to increased regulatory scrutiny, particularly in the United States and Europe. As a result, these portfolio companies into a tware the considerable risk. This could, in turn, materially adversely af

Our investments in the healthcare sector face considerable uncertainties including substantial regulatory challenges.

As of September 30, 2017, our investments in portfolio companies that operate in the healthcare sector represented 10.8% of our total portfolio, at fair value. Our investments in the healthcare sector are subject to substantial risks. The laws and rules governing the business of healthcare companies and interpretations of those laws and rules are subject to frequent change. Broad latitude is given to the agencies administering those regulations. Existing or future laws and rules could force our portfolio companies that operate in the healthcare sector to change how they do business, restrict revenue, increase costs, change reserve levels and change business practices.

Healthcare companies often must obtain and maintain regulatory approvals to market many of their products, change prices for certain regulated products and consummate some of their acquisitions and divestitures. Delays in obtaining or failing to obtain or maintain these approvals could reduce revenue or increase costs. Policy changes on the local, state and federal level, such as the expansion of the government's role in the healthcare arena and alternative assessments and tax increases specific to the healthcare industry or healthcare products as part of federal health care reform initiatives, could fundamentally change the dynamics of the healthcare industry. In addition, insurance company and other reimbursement rates may be subject to change, often with little notice, and decreases in such rates could materially adversely affect the value of the healthcare companies in our portfolio.

We generally do not, and do not expect to, control our portfolio companies.

We do not, and do not expect to, control most of our portfolio companies. As a result, we are subject to the risk that a portfolio company in which we invest may make business decisions with which we disagree and the management of such company, as representatives of the holders of their common equity, may take risks or otherwise act in ways that do not serve our interests as a debt investor, including actions that could decrease the value of our investment. Due to the lack of liquidity for our investments in non-traded companies, we may not be able to dispose of our interests in our portfolio companies as readily as we would like or at an appropriate valuation.

Defaults by our portfolio companies would harm our operating results.

A portfolio company's failure to satisfy financial or operating covenants imposed by us or other lenders could lead to defaults and, potentially, termination of its loans and foreclosure on its secured assets, which could trigger cross-defaults under other agreements and jeopardize a portfolio company's ability to meet its obligations under the debt or equity securities that we hold. We may incur expenses to the extent necessary to seek recovery upon default or to negotiate new terms, which may include the waiver of certain financial covenants, with a defaulting portfolio company. In addition, we may write-down the value of a portfolio company investment upon the worsening of the financial condition of the portfolio company or in anticipation of a default, which could also have a material adverse effect on our business, financial condition and results of operations.

Our portfolio companies may experience financial distress and our investments in such companies may be restructured.

Our portfolio companies may experience financial distress from time to time. Debt investments in such companies may cease to be income-producing, may require us to bear certain expenses to protect our investment and may subject us to uncertainty as to when, in what manner and for what value such distressed debt will eventually be satisfied, including through liquidation, reorganization or bankruptcy. Any restructuring can fundamentally alter the nature of the related investment, and restructurings may not be subject to the same underwriting standards that our Investment Adviser employs in connection with the origination of an investment. In addition, we may write-down the value of our investment in any such company to reflect the status of financial distress and future prospects of the business. Any restructuring could alter, reduce or delay the payment of interest or principal on any investment, which could delay the timing and reduce the amount of payments made to us. For example, if an exchange offer is made or plan of reorganization is adopted with respect to the debt securities we currently hold, there can be no assurance that the securities or other assets received by us in connection with such exchange offer or plan of reorganization will have a value or income potential similar to what we anticipated when our original investment was made or even at the time of restructuring. Restructurings of investments might also result in extensions of the term thereof, which could delay the timing of payments made to us, or we may receive equity securities, which may require significantly more of our management's time and attention or carry restrictions on their disposition. We cannot assure you that any particular restructuring strategy pursued by our Investment Adviser will maximize the value of or recovery on any investment.

We may not realize gains from our equity investments.

Certain investments that we have made in the past and may make in the future include warrants or other equity securities. In addition, we have made in the past and may make in the future direct equity investments in companies. Our goal is ultimately to realize gains upon our disposition of such equity interests. However, the equity interests we receive may not appreciate in value and, in fact, may decline in value. Accordingly, we may not be able to realize gains from our equity interests, and any gains that we do realize on the disposition of any equity interests may not be sufficient to offset any other losses we experience. We also may be unable to realize any value if a portfolio company does not have a liquidity event, such as a sale of the business, recapitalization or public offering, which would allow us to sell the underlying equity interests. We may seek puts or similar rights to give us the right to sell our equity securities back to the portfolio company issuer. We may be unable to exercise these put rights for the consideration provided in our investment documents if the issuer is in financial distress.

We are subject to certain risks associated with foreign investments.

We have made in the past and may make in the future investments in foreign companies. Investing in foreign companies may expose us to additional risks not typically associated with investing in U.S. companies. These risks include changes in foreign exchange rates, exchange control regulations, political and social instability, expropriation, imposition of foreign taxes, less liquid markets and less available information than is generally the case in the U.S., higher transaction costs, less government supervision of exchanges, brokers and issuers, less developed bankruptcy laws, difficulty in enforcing contractual obligations, lack of uniform accounting and auditing standards and greater price volatility. In addition, our foreign investments generally do not constitute "qualifying assets" under the 1940 Act, under which qualifying assets must represent at least 70% of our total assets. See "Business Development Company Regulations — Qualifying Assets."

Our success will depend, in part, on our ability to anticipate and effectively manage these and other risks. We cannot assure you that these and other factors will not have a material adverse effect on our business as a whole.

We may expose ourselves to risks if we engage in hedging transactions.

Subject to applicable provisions of the 1940 Act and applicable regulations promulgated by the Commodities Futures Trading Commission, we have in the past and may in the future enter into hedging transactions, which may expose us to risks associated with such transactions. Such hedging may utilize instruments such as forward contracts, currency options and interest rate swaps, caps, collars and floors to seek to hedge against fluctuations in the relative values of our portfolio positions and amounts due under our credit facilities from changes in currency exchange rates and market interest rates. Use of these hedging instruments may include counterparty credit risk. Hedging against a decline in the values of our portfolio positions does not eliminate the possibility of fluctuations in the values of such positions and amounts due under our credit facilities or prevent losses if the values of such positions decline. However, such hedging can establish other positions designed to gain from those same developments, thereby offsetting the decline in the value of such portfolio positions. Such hedging transactions may also limit the opportunity for gain if the values of the underlying portfolio positions should increase. Moreover, it may not be possible to hedge against an exchange rate or interest rate fluctuation that is so generally anticipated that we are not able to enter into a hedging transaction at an acceptable price.

The success of any hedging transactions will depend on our ability to correctly predict movements in currencies and interest rates. Therefore, while we may enter into such transactions to seek to reduce currency exchange rate and interest rate risks, unanticipated changes in currency exchange rate or interest rates may result in poorer overall investment performance than if we had not engaged in any such hedging transactions. In addition, the degree of correlation between price movements of the instruments used in a hedging strategy and price movements in the portfolio positions being hedged may vary. Moreover,

for a variety of reasons, we may not seek to (or be able to) establish a perfect correlation between such hedging instruments and the portfolio holdings or credit facilities being hedged. Any such imperfect correlation may prevent us from achieving the intended hedge and expose us to risk of loss. In addition, it may not be possible to hedge fully or perfectly against currency fluctuations affecting the value of securities denominated in non-U.S. currencies because the value of those securities is likely to fluctuate as a result of factors not related to currency fluctuations. See also "Risks Relating to Our Business and Structure- Changes in interest rates, changes in the method for determining LIBOR and the potential replacement of LIBOR may affect our cost of capital and net investment income."

We are a non-diversified investment company within the meaning of the 1940 Act, and therefore have few restrictions with respect to the proportion of our assets that may be invested in securities of a single industry or issuer.

We are classified as a non-diversified investment company within the meaning of the 1940 Act, which means that we are not limited by the 1940 Act with respect to the proportion of our assets that we may invest in securities of a single industry or issuer, excluding limitations on investments in other investment companies. We cannot predict the industries or sectors in which our investment strategy may cause us to concentrate and cannot predict the level of our diversification among industries or issuers. To the extent that we assume large positions in a certain type of security or the securities of a small number of industries or issuers, our net asset value may fluctuate to a greater extent than that of a diversified investment company as a result of changes in the financial condition or the market's assessment of the security, industry or issuer. We may also be more susceptible to any single economic or regulatory occurrence than a diversified investment company. Beyond RIC diversification requirements, we do not have fixed guidelines for diversification, and our investments could be concentrated in relatively few industries or issuers.

Our portfolio may be concentrated in a limited number of portfolio companies and industries, which will subject us to a risk of significant loss if any of these companies defaults on its obligations under any of its debt instruments or if there is a downturn in a particular industry.

Our portfolio may be concentrated in a limited number of portfolio companies and industries. As a result, the aggregate returns we realize may be significantly and adversely affected if a small number of investments perform poorly or if we need to write down the value of any one investment. Additionally, while we are not targeting any specific industries, our investments may be concentrated in relatively few industries, including the healthcare and Internet and software industries. As a result, a downturn in any particular industry in which we are invested could also significantly impact the aggregate returns we realize.

We may allocate the net proceeds from an offering in ways with which you may not agree.

We have significant flexibility in investing the net proceeds of an offering, and may do so in a way with which you may not agree. Additionally, our Investment Adviser will select our investments subsequent to the closing of an offering, and our stockholders will have no input with respect to such investment decisions. Further, other than general limitations that may be included in a future credit facility, the holders of our debt securities will generally not have veto power or a vote in approving any changes to our investment or operational policies. These factors increase the uncertainty, and thus the risk, of investing in our securities. In addition, pending such investments, we will invest the net proceeds from an offering primarily in high quality, short-term debt securities, consistent with our business development company election and our election to be taxed as a RIC, at yields significantly below the returns which we expect to achieve when our portfolio is fully invested in securities meeting our investment objective. If we are not able to identify or gain access to suitable investments, our income may be limited.

Risks Relating to Our Common Stock

Shares of closed-end investment companies, including business development companies, may trade at a discount to their net asset value.

Shares of closed-end investment companies, including business development companies, may trade at a discount from net asset value. This characteristic of closed-end investment companies and business development companies is separate and distinct from the risk that our net asset value per share may decline. During the last two years, share of our common stock have regularly traded below our net asset value. We cannot predict whether our common stock will trade at, above or below net asset value.

Investing in our common stock may involve an above average degree of risk.

The investments we make in accordance with our investment objective may result in a higher amount of risk than alternative investment options and a higher risk of volatility or loss of principal. Our investments in portfolio companies involve higher levels of risk, and therefore, an investment in our shares may not be suitable for someone with lower risk tolerance.

The market price of our common stock may fluctuate significantly.

The market price and liquidity of the market for shares of our common stock may be significantly affected by numerous factors, some of which are beyond our control and may not be directly related to our operating performance. These factors include:

- significant volatility in the market price and trading volume of securities of business development companies or other companies in our sector, which are not necessarily related to the operating performance of these companies;
- inability to obtain any exemptive relief that may be required by us from the SEC;
- changes in regulatory policies, accounting pronouncements or tax guidelines, particularly with respect to RICs, business development companies and SBICs;
- loss of our business development company or RIC status;
- changes in earnings or variations in operating results;
- increases in expenses associated with defense of litigation and responding to SEC inquiries;
- changes in the value of our portfolio of investments;
- any shortfall in revenue or net income or any increase in losses from levels expected by investors or securities analysts;
- · departure of our Investment Adviser's key personnel; and
- general economic trends and other external factors.

Sales of substantial amounts of our common stock in the public market may have an adverse effect on the market price of our common stock.

Sales of substantial amounts of our common stock, or the availability of such common stock for sale, could adversely affect the prevailing market prices for our common stock. If this occurs and continues for a sustained period of time, it could impair our ability to raise additional capital through the sale of securities should we desire to do so.

Certain provisions of our restated certificate of incorporation and third amended and restated bylaws as well as the Delaware General Corporation Law could deter takeover attempts and have an adverse impact on the price of our common stock.

Our restated certificate of incorporation and our third amended and restated bylaws as well as the Delaware General Corporation Law contain provisions that may have the effect of discouraging a third party from making an acquisition proposal for us. These anti-takeover provisions may inhibit a change in control in circumstances that could give the holders of our common stock the opportunity to realize a premium over the market price for our common stock.

Stockholders may incur dilution if we issue securities to subscribe to, convert to or purchase shares of our common stock.

The 1940 Act prohibits us from selling shares of our common stock at a price below the current net asset value per share of such stock with certain exceptions. One such exception is prior stockholder approval of issuances of securities to subscribe to, convert to or purchase shares of our common stock at the time of any such subscription, conversion or purchase. At our 2011 annual meeting of stockholders, our stockholders approved a proposal to authorize us to issue securities to subscribe to, convert to, or purchase shares of our common stock in one or more offerings, including under such circumstance. Such authorization has no expiration. Any decision to sell securities to subscribe to, convert to, or purchase shares of our common stock holders' best interests. If we issue securities to subscribe to, convert to or purchase shares of our common stock. Any such exercise or conversion would be dilutive on the voting power of existing stockholders, and could be dilutive with regard to distributions and our net asset value, and other economic aspects of the common stock.

Because the number of shares of common stock that could be so issued and the timing of any issuance is not currently known, the actual dilutive effect cannot be predicted; however, the table below illustrates the impact on the net asset value per common share of a business development company that would be experienced upon the exercise of a subscription right to acquire shares of common stock of the business development company.

Example of Impact of Exercise of Subscription Right to Acquire Common Stock on Net Asset Value Per Share

The example assumes that the business development company has 1,000,000 shares of common stock outstanding, \$15,000,000 in total assets and \$5,000,000 in total liabilities at the time of the exercise of the subscription right. As a result, the net asset value and net asset value per common share of the business development company are \$10,000,000 and \$10.00, respectively.



Further, the example assumes that the subscription right permits the holder thereof to acquire 250,000 common shares under the following three different scenarios: (i) with an exercise price equal to a 10% premium to the business development company's net asset value per share at the time of exercise, or \$11.00 per share, (ii) with an exercise price equal to the business development company's net asset value per share at the time of exercise, or \$10.00 per share, and (iii) with an exercise price equal to a 10% discount to the business development company's net asset value per share at the time of exercise, or \$9.00 per share.

Subscription Rights Exercise Price	set Value Per Share rior To Exercise	N	let Asset Value Per Share After Exercise
10% premium to net asset value per common share	\$ 10.00	\$	10.20
Net asset value per common share	\$ 10.00	\$	10.00
10% discount to net asset value per common share	\$ 10.00	\$	9.80

Although have we chosen to demonstrate the impact on the net asset value per common share of a business development company that would be experienced by existing stockholders of the business development company upon the exercise of a subscription right to acquire shares of common stock of the business development company, the results noted above would be similar in connection with the exercise or conversion of other securities exercisable or convertible into shares of the business development company's common stock. In addition, the example does not take into account the impact of other securities that may be issued in connection with the issuance of exercisable or convertible securities (*e.g.*, the issuance of shares of common stock in conjunction with the issuance of subscription rights to acquire shares of common stock).

Risks Related to Our Notes

The Notes are unsecured and therefore are effectively subordinated to any secured indebtedness we have currently incurred or may incur in the future.

Our 2028 Notes, 2024 Notes, and 2019 Notes, or, collectively, the Notes, are not secured by any of our assets or any of the assets of our subsidiaries. As a result, the Notes are effectively subordinated to any secured indebtedness we or our subsidiaries have currently incurred and may incur in the future (or any indebtedness that is initially unsecured to which we subsequently grant security) to the extent of the value of the assets securing such indebtedness. In any liquidation, dissolution, bankruptcy or other similar proceeding, the holders of any of our existing or future secured indebtedness and the secured indebtedness of our subsidiaries may assert rights against the assets pledged to secure that indebtedness in order to receive full payment of their indebtedness before the assets may be used to pay other creditors, including the holders of the Notes. As of September 30, 2017, we had \$226.5 million of outstanding borrowings under our ING facility and \$29.5 million of borrowings outstanding under our Sumitomo facility.

The Notes are structurally subordinated to the indebtedness and other liabilities of our subsidiaries.

The Notes are obligations exclusively of Oaktree Specialty Lending Corporation and not of any of our subsidiaries. None of our subsidiaries is a guarantor of the Notes and the Notes are not required to be guaranteed by any subsidiaries we may acquire or create in the future. The assets of such subsidiaries are not directly available to satisfy the claims of our creditors, including holders of the Notes.

Except to the extent we are a creditor with recognized claims against our subsidiaries, all claims of creditors (including trade creditors) and holders of preferred stock, if any, of our subsidiaries have priority over our equity interests in such subsidiaries (and therefore the claims of our creditors, including holders of the Notes) with respect to the assets of such subsidiaries. Even if we are recognized as a creditor of one or more of our subsidiaries, our claims are effectively subordinated to any security interests in the assets of any such subsidiary and to any indebtedness or other liabilities of any such subsidiary senior to our claims. Consequently, the Notes are structurally subordinated to all indebtedness and other liabilities (including trade payables) of any of our subsidiaries and any subsidiaries that we may in the future acquire or establish as financing vehicles or otherwise.

In addition, our subsidiaries may incur substantial additional indebtedness in the future, all of which would be structurally senior to the Notes.

The indentures under which the Notes are issued contains limited protection for holders of the Notes.

The indentures under which the Notes are issued offers limited protection to holders of the Notes. The terms of the indentures and the Notes do not restrict our or any of our subsidiaries' ability to engage in, or otherwise be a party to, a variety of corporate transactions, circumstances or events that could have a material adverse impact on investments in the Notes. In particular, the terms of the indenture and the Notes do not place any restrictions on our or our subsidiaries' ability to:

- issue securities or otherwise incur additional indebtedness or other obligations, including (1) any indebtedness or other obligations that would be equal
 in right of payment to the Notes, (2) any indebtedness or other obligations that would be secured and therefore rank effectively senior in right of
 payment to the Notes to the extent of the values of the assets securing such debt, (3) indebtedness or obligations issued or incurred by one or more of our
 subsidiaries and which therefore is structurally senior to the Notes and (4) securities, indebtedness or obligations issued or incurred by our subsidiaries
 that would be senior to our equity interests in our subsidiaries and therefore rank structurally senior to the Notes with respect to the assets of our
 subsidiaries, in each case other than an incurrence of indebtedness or other obligation that would cause a violation of Section 18(a)(1)(A) of the 1940
 Act as modified by Section 61(a)(1) of the 1940 Act or any successor provisions, whether or not we continue to be subject to such provisions of the
 1940 Act, but giving effect, in either case, to any exemptive relief granted to us by the SEC (currently, these provisions generally prohibit us from
 making additional borrowings, including through the issuance of additional debt or the sale of additional debt securities, unless our asset coverage, as
 defined in the 1940 Act, equals at least 200% after such borrowings);
- pay dividends on, or purchase or redeem or make any payments in respect of, capital stock or other securities ranking junior in right of payment to the Notes, including subordinated indebtedness, in each case, while the Notes remain outstanding, other than dividends, purchases, redemptions or payments that would cause a violation of Section 18(a)(1)(B) of the 1940 Act as modified by Section 61(a)(1) of the 1940 Act, or any successor provisions giving effect to any exemptive relief granted to us by the SEC (these provisions generally prohibit us from declaring any cash dividend or distribution upon any class of our capital stock, or purchasing any such capital stock if our asset coverage, as defined in the 1940 Act, is below 200% at the time of the declaration of the dividend or distribution or the purchase and after deducting the amount of such dividend, distribution or purchase);
- sell assets (other than certain limited restrictions on our ability to consolidate, merge or sell all or substantially all of our assets);
- enter into transactions with affiliates;
- · create liens (including liens on the shares of our subsidiaries) or enter into sale and leaseback transactions;
- make investments; or
- create restrictions on the payment of dividends or other amounts to us from our subsidiaries and maintain our ability to be subject to tax as a RIC.

Furthermore, the terms of the indenture and the Notes do not protect holders of the Notes in the event that we experience changes (including significant adverse changes) in our financial condition, results of operations or credit ratings, as they do not require that we or our subsidiaries adhere to any financial tests or ratios or specified levels of net worth, revenues, income, cash flow or liquidity.

Our ability to recapitalize, incur additional debt and take a number of other actions that are not limited by the terms of the Notes may have important consequences for holders of the Notes, including making it more difficult for us to satisfy our obligations with respect to the Notes or negatively affecting the trading value of the Notes.

Certain of our current debt instruments include more protections for their holders than the indenture and the Notes. In addition, other debt we issue or incur in the future could contain more protections for its holders than the indenture and the Notes, including additional covenants and events of default. The issuance or incurrence of any such debt with incremental protections could affect the market for and trading levels and prices of the Notes.

An active trading market for the Notes may not exist, which could limit your ability to sell the Notes or affect the market price of the Notes.

We cannot provide any assurances that an active trading market for the Notes will exist in the future or that holders will be able to sell their Notes. Even if an active trading market does exist, the Notes may trade at a discount from their initial offering price depending on prevailing interest rates, the market for similar securities, our credit ratings, if any, general economic conditions, our financial condition, performance and prospects and other factors. To the extent an active trading market does not exist, the liquidity and trading price for the Notes may be harmed. Accordingly, holder of the Notes may be required to bear the financial risk of an investment in the Notes for an indefinite period of time.

If we default on our obligations to pay our other indebtedness, we may not be able to make payments on the Notes.

Any default under the agreements governing our indebtedness, including the ING facility and our Notes or other indebtedness to which we may be a party that is not waived by the required lenders or holders, and the remedies sought by the holders of such indebtedness could make us unable to pay principal, premium, if any, and interest on the Notes and substantially decrease the market value of the Notes. If we are unable to generate sufficient cash flow and are otherwise unable to obtain funds necessary to meet required payments of principal, premium, if any, and interest on our indebtedness, or if we otherwise fail to comply with the various covenants, including financial and operating covenants, in the instruments governing our indebtedness, we could be in default under the terms of the agreements governing such indebtedness. In the event of such default, the holders of such indebtedness could elect to declare all the funds borrowed thereunder to be due and payable, together with accrued and unpaid interest, the lenders under the ING facility or other debt we may incur in the future could elect to terminate their commitments, cease making further loans and institute foreclosure proceedings against our assets, and we could be forced into bankruptcy or liquidation. If our operating performance declines, we may in the future need to seek to obtain waivers from the required lenders under the ING facility or the required holders of our Notes or other debt that we may incur in the future to avoid being in default. If we breach our covenants under the ING facility, our Notes or other debt and seek a waiver, we may not be able to obtain a waiver from the required lenders or holders. If this occurs, we would be in default and our lenders or debt holders could exercise their rights as described above, and we could be forced into bankruptcy or liquidation. If we are unable to repay debt, lenders having secured obligations, including the lenders under the ING facility, could proceed against the collateral securing the debt. Because the ING facility and our Notes have, and any future credit facilities will likely have, customary cross-default provisions, if the indebtedness thereunder or under any future credit facility is accelerated, we may be unable to repay or finance the amounts due. In the event holders of any debt securities we have outstanding exercise their rights to accelerate following a cross-default, those holders would be entitled to receive the principal amount of their investment, subject to any subordination arrangements that may be in place. We cannot assure you that we will have sufficient liquidity to be able to repay such amounts, in which case we would be in default under the accelerated debt and holders would have the ability to sue us to recover amounts then owing.

Item 1B. Unresolved Staff Comments

None.

Item 2. Properties

We do not own any real estate or other physical properties material to our operations. Our administrative and principal executive offices are located at 333 South Grand Avenue, 28th Floor, Los Angeles, CA 90071. We believe that our office facilities are suitable and adequate for our business as it is presently conducted.

Item 3. Legal Proceedings

Although we may, from time to time, be involved in litigation arising out of our operations in the normal course of business or otherwise, we are currently not a party to any pending material legal proceedings except as described below.

SEC Examination and Investigation

On March 23, 2016, the Division of Enforcement of the SEC sent document subpoenas and document preservation notices to us, FSAM, FSCO GP LLC - General Partner of Fifth Street Opportunities Fund, L.P., or FSOF, and OCSI. The subpoenas sought production of documents relating to a variety of issues principally related to the activities of our Former Adviser, including those raised in an ordinary-course examination of the Former Adviser by the SEC's Office of Compliance Inspections and Examinations that began in October 2015, and in the previously disclosed securities class actions and other previously disclosed litigation. The subpoenas were issued pursuant to a formal order of private investigation captioned In the Matter of the Fifth Street Group of Companies, No. HO-12925, dated March 23, 2016, which addresses (among other things) (i) the valuation of our portfolio companies and investments, (ii) the expenses allocated or charged to us and OCSI, (iii) FSOF's trading in the securities of publicly traded business development companies, (iv) statements to our board of directors, other representatives of pooled investment vehicles, investors, or prospective investors concerning the fair value of our portfolio companies or investments as well as expenses allocated or charged to us and OCSI, (v) various issues relating to adoption and implementation of policies and procedures under the Advisers Act, (vi) statements and/or potential omissions in the entities' SEC filings, (vii) the entities' books, records, and accounts and whether they fairly and accurately reflected the entities' transactions and dispositions of assets, and (viii) several other issues relating to corporate books and records. The formal order cites various provisions of the Securities Act, the Exchange Act and the Advisers Act, as well as rules promulgated under those Acts, as the bases of the investigation. We are cooperating with the Division of Enforcement investigation, have produced requested documents, and have been communicating with Division

Item 4. Mine Safety Disclosures

Not applicable.

PART II

Item 5. Market for Registrant's Common Equity, Related Stockholder Matters and Issuer Purchases of Equity Securities

Price Range of Common Stock

Our common stock currently trades on the NASDAQ Global Select Market under the symbol "OCSL." Through October 17, 2017, our common stock traded under the symbol "FSC." The following table sets forth, for each fiscal quarter during the two most recently completed fiscal years, the range of high and low sales prices of our common stock as reported on the NASDAQ Global Select Market:

	High	Low
Fiscal year ended September 30, 2017		
First quarter	\$ 5.95	\$ 5.10
Second quarter	\$ 5.71	\$ 4.31
Third quarter	\$ 5.00	\$ 3.90
Fourth quarter	\$ 5.72	\$ 4.51
Fiscal year ended September 30, 2016		
First quarter	\$ 6.53	\$ 5.53
Second quarter	\$ 6.52	\$ 4.40
Third quarter	\$ 5.53	\$ 4.71
Fourth quarter	\$ 6.32	\$ 4.86

The last reported price for our common stock on November 28, 2017 was \$5.20 per share. As of November 28, 2017, we had 66 stockholders of record, which did not include stockholders for whom shares are held in nominee or "street" name.

Sales of Unregistered Securities

We did not engage in any sales of unregistered securities during the fiscal year ended September 30, 2017.

Distributions

Our distributions, if any, are determined by our Board of Directors.

In addition, we have elected to be treated for U.S. federal income tax purposes as a RIC under Subchapter M of the Code. As long as we continue to qualify as a RIC, we will not be subject to tax on our investment company taxable income or realized net capital gains, to the extent that such taxable income or gains are distributed as dividends for U.S. federal income tax purposes, or deemed to be distributed, to our stockholders on a timely basis.

To maintain RIC tax treatment, we must, among other things, distribute dividends to our stockholders each taxable year of an amount generally, with respect to each taxable year, at least equal to 90% of our investment company net taxable income (i.e., the sum of our net ordinary income plus our realized net short-term capital gains in excess of realized net long-term capital losses determined without regard to any deduction for dividends paid). Depending on the level of taxable income earned in a taxable year, we may choose to carry forward taxable income in excess of current year distributions into the next taxable year and incur a 4% U.S. federal excise tax on such income. Any such carryover taxable income must be distributed through a dividend declared prior to filing the final tax return related to the taxable year in which such taxable income was generated. We may, in the future, make actual distributions to our stockholders of our net capital gains. We can offer no assurance that we will achieve results that will permit the payment of any cash distributions and we may be prohibited from making distributions if doing so causes us to fail to maintain the asset coverage ratios stipulated by the 1940 Act or if distributions are limited by the terms of any of our borrowings. See "Business -Taxation as a Regulated Investment Company" and "Management's Discussion and Analysis of Financial Condition and Results of Operations -Regulated Investment Company Status and Distributions."

We have adopted an "opt out" dividend reinvestment plan, or DRIP, for our common stockholders. As a result, if we make a cash distribution, then stockholders' cash distributions will be automatically reinvested in additional shares of our common stock, unless they specifically "opt out" of the DRIP so as to receive cash distributions.

In accordance with certain applicable Treasury regulations and related administrative authorities issued by the IRS, a RIC may treat a distribution of its own stock as fulfilling its RIC distribution requirements if each stockholder may elect to receive his or her entire distribution in either cash or stock of the RIC, subject to certain requirements, including those relating to the amount of cash to be distributed to all stockholders in connection with such distributions. If too many stockholders elect to receive cash (which generally may not be less than 20% of the value of the overall distribution), each stockholder electing to receive cash must receive a pro rata amount of cash (with the balance of the distribution paid in stock). If these and certain other requirements are met, for U.S federal income tax purposes, the amount of the dividend paid in stock will be equal to the amount of cash that could have been received instead of stock. We have no current intention of paying dividends in shares of our stock in accordance with these Treasury regulations or administrative authorities.

The following table reflects the distributions per share, including any return of capital, that our Board of Directors has declared, including shares issued under our DRIP, on our common stock since October 1, 2015:

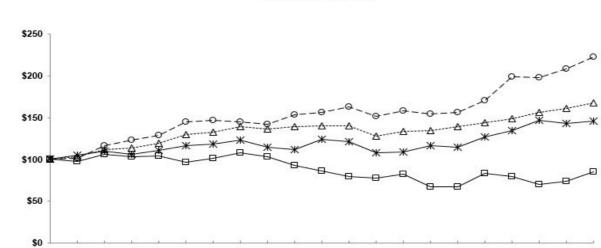
Date Declared	Record Date	Payment Date	Amount per Share		Cash Distribution	DRIP Shares Issued		DRIP Shares Value
August 4, 2015	October 15, 2015	October 30, 2015	\$	0.06	\$8.4 million	106,185	(1)	\$ 0.6 million
August 4, 2015	November 16, 2015	November 30, 2015		0.06	8.4 million	91,335	(1)	0.6 million
November 30, 2015	December 15, 2015	December 30, 2015		0.06	8.4 million	99,673	(1)	0.6 million
November 30, 2015	January 15, 2016	January 28, 2016		0.06	8.4 million	113,905	(1)	0.7 million
November 30, 2015	February 12, 2016	February 26, 2016		0.06	8.4 million	123,342	(1)	0.6 million
February 8, 2016	March 15, 2016	March 31, 2016		0.06	8.6 million	86,806	(1)	0.4 million
February 8, 2016	April 15, 2016	April 29, 2016		0.06	8.2 million	112,569	(1)	0.6 million
February 8, 2016	May 13, 2016	May 31, 2016		0.06	8.4 million	76,432	(1)	0.4 million
May 5, 2016	June 15, 2016	June 30, 2016		0.06	8.2 million	108,629	(1)	0.5 million
May 5, 2016	July 15, 2016	July 29, 2016		0.06	8.2 million	100,268	(1)	0.6 million
May 5, 2016	August 15, 2016	August 31, 2016		0.06	8.3 million	59,026	(1)	0.4 million
August 3, 2016	September 15, 2016	September 30, 2016		0.06	8.3 million	65,170	(1)	0.4 million
August 3, 2016	October 14, 2016	October 31, 2016		0.06	8.2 million	81,391	(1)	0.4 million
August 3, 2016	November 15, 2016	November 30, 2016		0.06	8.2 million	80,962	(1)	0.4 million
October 18, 2016	December 15, 2016	December 30, 2016		0.06	7.7 million	70,316	(1)	0.4 million
October 18, 2016	January 13, 2017	January 31, 2017		0.06	8.0 million	73,940	(1)	0.4 million
October 18, 2016	February 15, 2017	February 28, 2017		0.06	8.0 million	86,120	(1)	0.4 million
February 6, 2017	March 15, 2017	March 31, 2017		0.02	2.7 million	27,891	(1)	0.1 million
February 6, 2017	June 15, 2017	June 30, 2017		0.02	2.7 million	20,502	(1)	0.1 million
February 6, 2017	September 15, 2017	September 29, 2017	0	.125	17.0 million	118,992	(1)	0.7 million
August 7, 2017	December 15, 2017	December 29, 2017	0	.125				

(1) Shares were purchased on the open market and distributed.

Stock Performance Graph

The following graph compares the cumulative 5-year total return provided to shareholders on Oaktree Specialty Lending Corporation's common stock relative to the cumulative total returns of the NYSE Composite index, the NASDAQ Financial index and a customized peer group of six companies that includes: Apollo Investment Corp., Ares Capital Corp., Blackrock Capital Investment Corp., Gladstone Capital Corp. and MVC Capital Inc. An investment of \$100 (with reinvestment of all dividends) is assumed to have been made in our common stock, in each index and in the peer group on September 30, 2012 and its relative performance is tracked through September 30, 2017. The stock performance graph shows returns during management by the Former Adviser.

COMPARISON OF 5 YEAR CUMULATIVE TOTAL RETURN* Among Oaktree Specialty Lending Corporation, the NYSE Composite Index, the NASDAQ Financial Index, and a Peer Group



 Sep
 Dec
 Mar
 Jun
 Sep
 Jun

- - - NASDAQ Financial

- Peer Group

*\$100 invested on 9/30/12 in stock or index, including reinvestment of dividends. Fiscal year ending September 30.

	Sep 2012	Dec 2012	Mar 2013	Jun 201	3 Sep 2013	Dec 2	013 Mai	2014 J	un 2014	Sep 2014	Dec 2014
Oaktree Specialty Lending Corporation	100.00	97.52	105.90	103.1	9 104.32	. 96	.13 1	100.93	107.72	103.27	93.02
NYSE Composite	100.00	102.95	111.75	113.2	3 119.62	130	.01 1	32.40	138.99	136.26	138.78
NASDAQ Financial	100.00	101.10	116.33	123.3	3 129.19	144	.60 1	46.42	145.11	141.78	153.14
Peer Group	100.00	105.20	110.14	106.2	9 110.83	116	.78	118.39	122.82	114.86	111.82
	Mar 2015	Jun 2015	Sep 2015	Dec 2015	Mar 2016	Jun 2016	Sep 2016	Dec 2016	Mar 2017	Jun 2017	Sep 2017
Oaktree Specialty Lending Corporation (cont.)	86.49	79.62	77.10	82.07	66.93	66.97	82.83	79.03	69.95	73.95	85.17
NYSE Composite (cont.)	140.37	140.10	127.85	133.11	134.88	139.62	143.64	149.00	155.83	160.59	167.69
NASDAQ Financial (cont.)	156.01	162.51	151.30	158.00	154.11	156.68	170.11	199.15	198.43	208.84	223.04
Peer Group (cont.)	123.87	121.31	107.83	108.86	116.36	114.26	126.45	134.32	146.31	143.00	145.47

Selected unaudited quarterly financial data for Oaktree Specialty Lending Corporation for the years ended September 30, 2017, 2016 and 2015 are below:

									Fo	r the three n	ıon	ths ended								
(dollars in thousands, except per share amounts)	Se	ptember 30, 2017	June 30, 2017	March 31, 2017	D	ecember 31, 2016	Se	ptember 30, 2016		June 30, 2016		March 31, 2016	D	ecember 31, 2015	eptember 30, 2015	 June 30, 2015	1	March 31, 2015	De	cember 31, 2014
Total investment income	\$	35,732	\$ 44,917	\$ 45,555	\$	51,760	\$	59,160	\$	64,026	\$	59,563	\$	65,122	\$ 63,770	\$ 69,900	\$	66,467	\$	65,338
Net investment income		11,464	19,390	18,504		23,294		25,695		29,106		25,343		26,582	28,159	32,251		28,123		26,407
Net realized and unrealized loss		(136,935)	(25,447)	(9,703)		(97,536)		(29,128)		(34,324)		(20,363)		(89,468)	(30,548)	(11,740)		(2,380)		(54,877)
Net increase (decrease) in net assets resulting from operations		(125,471)	(6,057)	8,801		(74,242)		(3,433)		(5,218)		4,980		(62,886)	(2,389)	20,511		25,743		(28,470)
Net assets		867,657	1,010,750	1,019,626		1,030,272		1,142,288		1,184,376		1,225,974		1,263,113	1,353,094	1,403,213		1,410,302		1,407,822
Total investment income per common share	\$	0.25	\$ 0.32	\$ 0.32	\$	0.36	\$	0.41	\$	0.44	\$	0.40	\$	0.43	\$ 0.42	\$ 0.46	\$	0.43	\$	0.43
Net investment income per common share		0.08	0.14	0.13		0.16		0.18		0.20		0.17		0.18	0.18	0.21		0.18		0.17
Earnings (loss) per common share		(0.89)	(0.04)	0.06		(0.52)		(0.02)		(0.04)		0.03		(0.42)	(0.02)	0.13		0.17		(0.19)
Net asset value per common share at period end		6.16	7.17	7.23		7.31		7.97		8.15		8.33		8.41	9.00	9.15		9.20		9.18

Stock Repurchase Program

On November 20, 2014, our Board of Directors terminated our previous \$100 million common stock repurchase program and approved a new \$100 million common stock repurchase program. The program expired on November 20, 2015 and on November 30, 2015, our Board of Directors approved a new \$100 million common stock repurchase program through November 30, 2016. For the fiscal year ended September 30, 2016, we repurchased 7,004,139 shares at the weighted average price of \$5.34 per share, resulting in \$37.6 million of cash paid under the stock repurchase program.

On November 28, 2016, our Board of Directors approved a new common stock repurchase program authorizing us to repurchase up to \$12.5 million in the aggregate of our outstanding common stock through November 28, 2017. Common stock repurchases under the program were made in the open market. During the year ended September 30, 2017, we repurchased 2,298,247 shares of our common stock for \$12.5 million, including commissions. As of September 30, 2017, there is no availability to repurchase additional common stock.

The following table presents the number of shares purchased during the year ended September 30, 2017, the average price paid per share, the number of shares that were purchased and the dollar value of shares that still could have been purchased, pursuant to our repurchase authorization:

Period	Total Number of Shares Purchased	Average Price Paid per Share	Total Number of Shares Purchased as Part of Publicly Announced Programs	Dollar Value of Shares That May Yet be Purchased Under the Plans or Programs
October 1 - October 31	—	\$ —		
November 1 - November 30	—	—	—	
December 1 - December 31	2,298,247	5.44	2,298,247	
January 1 - January 31	—	—	—	
February 1 - February 29	—	—	—	
March 1- March 31	—	—	—	
April 1 - April 30	—	—	—	
May 1 - May 31	—	—	—	
June 1- June 30	—	—	—	
July 1 - July 31	—	—	—	
August 1 - August 31	—	—	—	
September 1 - September 30	_			
Total	2,298,247	\$ 5.44	2,298,247	\$

Item 6. Selected Financial Data

The following selected financial data should be read together with our Consolidated Financial Statements and the related notes and the discussion under "Management's Discussion and Analysis of Financial Condition and Results of Operations" which is included elsewhere in this annual report on Form 10-K. The financial information as of and for the fiscal years ended September 30, 2017, 2016, 2015, 2014 and 2013 set forth below was derived from our audited financial statements and related notes for Oaktree Specialty Lending Corporation.

	As of and for the Years Ended						
(dollars in thousands, except per share amounts)	September 30, 2017	September 30, 2016	September 30, 2015	September 30, 2014	September 30, 2013		
Statement of Operations data:							
Total investment income	\$177,964	\$247,872	\$265,475	\$293,954	\$221,612		
Base management fee, net	31,129	41,145	51,069	51,048	33,427		
Incentive fee	10,713	22,091	28,575	35,472	28,158		
All other expenses	64,729	97,338	70,891	64,860	45,074		
Gain on extinguishment of unsecured convertible notes	—	—	—	—	—		
Insurance recoveries	1,259	19,429	—	—	—		
Net investment income	72,652	106,727	114,940	142,574	114,953		
Net unrealized appreciation (depreciation) on investments	(97,543)	(47,924)	(71,674)	(32,164)	13,397		
Net unrealized (appreciation) depreciation on secured borrowings	(296)	(76)	658	(53)	_		
Realized gain (loss) on investments	(171,782)	(125,283)	(28,529)	2,175	(26,529)		
Net increase (decrease) in net assets resulting from operations	(196,969)	(66,556)	15,395	112,532	101,821		
Per share data:							
Net asset value per common share at period end	\$6.16	\$7.97	\$9.00	\$9.64	\$9.85		
Market price at period end	5.47	5.81	6.17	9.18	10.29		
Net investment income	0.51	0.72	0.75	1.00	1.04		
Net realized and unrealized loss on investments and secured borrowings	(1.90)	(1.17)	(0.65)	(0.21)	(0.12)		
Net increase (decrease) in net assets resulting from operations	(1.39)	(0.45)	0.10	0.79	0.92		
Distributions per common share	0.465	0.72	0.79	1.00	1.15		
Balance Sheet data at period end:							
Total investments at fair value	\$1,541,755	\$2,165,491	\$2,402,495	\$2,495,914	\$1,893,046		
Cash, cash equivalents and restricted cash	59,913	130,362	143,484	109,046	147,359		
Other assets	14,380	47,432	39,678	63,258	31,928		
Total assets	1,616,048	2,343,285	2,585,657	2,668,218	2,072,333		
Total liabilities	748,391	1,200,997	1,232,563	1,189,743	703,461		
Total net assets	867,657	1,142,288	1,353,094	1,478,475	1,368,872		
Other data:							
Weighted average yield on debt investments (1)	9.6%	10.4%	10.8%	11.1%	11.1%		
Number of portfolio companies at period end	125	129	135	124	99		

(1) Weighted average yield is calculated based upon our debt investments, including the return on the subordinated note investment in SLF JV I, at the end of the period.

Item 7. Management's Discussion and Analysis of Financial Condition and Results of Operations

The following discussion and analysis should be read in conjunction with the Consolidated Financial Statements and the notes thereto included elsewhere in this annual report on Form 10-K.

Some of the statements in this annual report on Form 10-K constitute forward-looking statements because they relate to future events or our future performance or financial condition. The forward-looking statements contained in this annual report on Form 10-K may include statements as to:

- our future operating results and distribution projections;
- the ability of our Investment Adviser to find lower-risk investments to reposition our portfolio and to implement our Investment Adviser's future plans with respect to our business;
- our business prospects and the prospects of our portfolio companies;
 - 55

- the impact of the investments that we expect to make;
- the ability of our portfolio companies to achieve their objectives;
- our expected financings and investments;
- the adequacy of our cash resources and working capital;
- the timing of cash flows, if any, from the operations of our portfolio companies; and
- the cost or potential outcome of any litigation to which we may be a party.

In addition, words such as "anticipate," "believe," "expect," "seek," "plan," "should," "estimate," "project" and "intend" indicate forward-looking statements, although not all forward-looking statements include these words. The forward-looking statements contained in this annual report on Form 10-K involve risks and uncertainties. Our actual results could differ materially from those implied or expressed in the forward-looking statements for any reason, including the factors set forth in "Item 1A. Risk Factors" and elsewhere in this annual report on Form 10-K.

Other factors that could cause actual results to differ materially include:

- changes in the economy, financial markets and political environment;
- risks associated with possible disruption in our operations or the economy generally due to terrorism or natural disasters;
- future changes in laws or regulations (including the interpretation of these laws and regulations by regulatory authorities) and conditions in our operating areas, particularly with respect to business development companies or RICs; and
- other considerations that may be disclosed from time to time in our publicly disseminated documents and filings.

We have based the forward-looking statements included in this annual report on Form 10-K on information available to us on the date of this annual report, and we assume no obligation to update any such forward-looking statements. Although we undertake no obligation to revise or update any forward-looking statements, whether as a result of new information, future events or otherwise, you are advised to consult any additional disclosures that we may make directly to you or through reports that we in the future may file with the SEC, including annual reports on Form 10-K, quarterly reports on Form 10-Q and current reports on Form 8-K.

Except as otherwise specified, references to the "Company," "we," "us," and "our," refer to Oaktree Specialty Lending Corporation and its consolidated subsidiaries.

All dollar amounts in tables are in thousands, except share and per share amounts, percentages and as otherwise indicated.

Business Overview

We are a specialty finance company dedicated to providing customized, one-stop credit solutions to companies with limited access to public or syndicated capital markets. We are a closed-end, externally managed, non-diversified management investment company that has elected to be regulated as a business development company under the 1940 Act. In addition, we have qualified and elected to be treated as a RIC under the Code for tax purposes.

As of October 17, 2017, we are externally managed by Oaktree, a subsidiary of OCG, a global investment manager specializing in alternative investments, pursuant the New Investment Advisory Agreement. OFA, a subsidiary of our Investment Adviser, also provides certain administrative and other services necessary for us to operate. Prior to October 17, 2017, we were externally managed and advised by our Former Adviser, and we were named Fifth Street Finance Corp.

We generally lend to and invest in small and mid-sized companies, primarily in connection with investments by private equity sponsors. Our Former Adviser defined small and mid-sized companies as those with annual EBITDA between \$10 million and \$120 million. Our investment objective is to maximize our portfolio's total return by generating current income from our debt investments, and to a lesser extent, capital appreciation from our equity investments.

Following entry into the New Investment Advisory Agreement, our Investment Adviser intends to reposition our portfolio into investments that are better aligned with our Investment Adviser's overall approach to credit investing. We expect that our Investment Adviser will focus on middle-market companies, which we define as companies with enterprise values of between \$100 and \$750 million. Going forward, we expect our portfolio to include a mix of first and second lien loans, including asset backed loans, unitranche loans, unsecured and mezzanine loans, preferred equity and certain equity coinvestments as well as certain structured finance and other non-traditional structures. We generally invest in securities that are rated below investment grade by rating agencies or that would be rated below investment grade if they were rated. Below investment grade securities, which are often referred to as "high yield" and "junk," have predominantly speculative characteristics with respect to the issuer's capacity to pay interest and repay principal.

Business Environment and Developments

The opportunity set in credit is still dominated by the search for yield as central banks in Japan and Europe continue their accommodative monetary policies. This glut of capital is resulting in significant inflows into sub-investment grade credit from investors seeking higher spreads as investment grade and highly rated sub-investment grade credit trade at close-to-historically tight levels.

During the fiscal year 2017, the spread on the BAML High Yield Single B Index ranged between 3.43% and 5.34% and was 3.57% as of September 30, 2017. In addition, during fiscal year 2017 the Credit Suisse Leveraged Loan Index spread ranged between 3.64% and 4.57% and was 3.87% as of September 30, 2017. The weighted average annual yield on the OCSL portfolio of 9.6% compares favorably in the current environment.

In this environment, we believe attractive risk-adjusted returns can be achieved by investing in companies that cannot efficiently access traditional debt capital markets. We believe that the Company has the resources and experience to source, diligence and structure investments in these companies and is well placed to generate attractive returns for investors.

New Investment Advisory Agreement with Oaktree

Upon the closing of the Transaction on October 17, 2017, Oaktree became the investment adviser to each of OCSI and us, and Oaktree paid gross cash consideration of \$320 million to our Former Adviser. The closing of the Transaction resulted in an assignment for purposes of the 1940 Act of the Former Investment Advisory Agreement and, as a result, its immediate termination. The material terms of the services to be provided under the New Investment Advisory Agreement, other than the fee structure, are substantially the same as the Former Investment Advisory Agreement, except that services are provided by Oaktree. See "Business-The Investment Adviser" and "-New Investment Advisory Agreement."

Critical Accounting Policies

Basis of Presentation

Our Consolidated Financial Statements have been prepared in accordance with accounting principles generally accepted in the United States of America, or GAAP, and pursuant to the requirements for reporting on Form 10-K and Regulation S-X. All intercompany balances and transactions have been eliminated. We are an investment company following the accounting and reporting guidance in Financial Accounting Standards Board, or FASB, Accounting Standards Codification, or ASC, Topic 946, Financial Services-Investment Companies, or ASC 946.

Investment Valuation

We report our investments for which current market values are not readily available at fair value. We value our investments in accordance with FASB ASC Topic 820, Fair Value Measurements and Disclosures, or ASC 820, which defines fair value as the amount that would be received to sell an asset or paid to transfer a liability in an orderly transaction between market participants at the measurement date. A liability's fair value is defined as the amount that would be paid to transfer the liability to a new obligor, not the amount that would be paid to settle the liability with the creditor. ASC 820 prioritizes the use of observable market prices derived from such prices over entity-specific inputs. Where observable prices or inputs are not available or reliable, valuation techniques are applied. These valuation techniques involve some level of management estimation and judgment, the degree of which is dependent on the price transparency for the investments or market and the investments' complexity.

Hierarchical levels, defined by ASC 820 and directly related to the amount of subjectivity associated with the inputs to fair valuation of these assets and liabilities, are as follow:

- Level 1 Unadjusted, quoted prices in active markets for identical assets or liabilities at the measurement date.
- Level 2 Observable inputs other than Level 1 prices, such as quoted prices for similar assets or liabilities; quoted prices in markets that are not active; or other inputs that are observable or can be corroborated by observable market data at the measurement date for substantially the full term of the assets or liabilities.
- Level 3 Unobservable inputs that reflect management's best estimate of what market participants would use in pricing the asset or liability at the measurement date. Consideration is given to the risk inherent in the valuation technique and the risk inherent in the inputs to the model.

If inputs used to measure fair value fall into different levels of the fair value hierarchy, an investment's level is based on the lowest level of input that is significant to the fair value measurement. Our assessment of the significance of a particular input to the fair value measurement in its entirety requires judgment and considers factors specific to the investment. This includes investment securities that are valued using "bid" and "ask" prices obtained from independent third party pricing services or directly from brokers. These investments

may be classified as Level 3 because the quoted prices may be indicative in nature for securities that are in an inactive market, may be for similar securities or may require adjustments for investment-specific factors or restrictions.

Financial instruments with readily available quoted prices generally will have a higher degree of market price observability and a lesser degree of judgment inherent in measuring fair value. As such, our Investment Adviser obtains and analyzes readily available market quotations provided by independent pricing services for all of our first lien and second lien, or senior secured, debt investments for which quotations are available. In determining the fair value of a particular investment, pricing services use observable market information, including both binding and non-binding indicative quotations.

Our Investment Adviser evaluates the prices obtained from independent pricing services and company specific data that could affect the credit quality and/or fair value of the investment. Investments for which market quotations are readily available may be valued at such market quotations. In order to validate market quotations, our Investment Adviser looks at a number of factors to determine if the quotations are representative of fair value, including the source and nature of the quotations. Our Investment Adviser does not adjust the prices unless it has a reason to believe market quotations are not reflective of the fair value of an investment. Examples of events that would cause market quotations to not reflect fair value could include cases when a security trades infrequently causing a quoted purchase or sale price to become stale or in the event of a "fire sale" by a distressed seller. In these instances, we value such investments by using the valuation procedure that we use with respect to assets for which market quotations are not readily available (as discussed below).

If the quotation provided by the pricing service is based on only one or two market sources, we perform additional procedures to corroborate such information, which may include the market yield technique discussed below and a quantitative and qualitative assessment of the credit quality and market trends affecting the portfolio company.

We perform detailed valuations of our debt and equity investments for which market quotations are not readily available or are deemed not to represent fair value of the investments. We typically use three different valuation techniques. The first valuation technique is the transaction precedent technique, which utilizes recent or expected future transactions of the investment to determine fair value, to the extent applicable. The second valuation technique is an analysis of the enterprise value, or EV, of the portfolio company. EV means the entire value of the portfolio company to a market participant, including the sum of the values of debt and equity securities used to capitalize the enterprise at a point in time. The EV analysis is typically performed to determine the value of equity investments, to determine if there is credit impairment for debt investments and to determine the value for debt investments that we are deemed to control under the 1940 Act. To estimate the EV of a portfolio company, the Investment Adviser analyzes various factors, including the portfolio company's historical and projected financial results, macroeconomic impacts on the company, and competitive dynamics in the company's industry. The Investment Adviser also utilizes some or all of the following information based on the individual circumstances of the portfolio company, including: (i) valuations of comparable public companies, (ii) recent sales of private and public comparable companies in similar industries or having similar business or earnings characteristics, (iii) purchase price multiples as a multiple of their earnings or cash flow, (iv) the portfolio company's ability to meet its forecasts and its business prospects, (v) a discounted cash flow analysis, (vi) estimated liquidation or collateral value of the portfolio company's assets and (vii) offers from third parties to buy the portfolio company. We may probability weight potential sale outcomes with respect to a portfolio company due to the uncertainty that exists as of the valuation date. The third valuation technique is a market yield technique, which is typically performed for non-credit impaired debt investments. To determine fair value using a market yield technique, a current price is imputed for the investment based upon an assessment of the expected market yield for a similarly structured investment with a similar level of risk. In the market yield technique, we consider the current contractual interest rate, the capital structure and other terms of the investment relative to risk of the company and the specific investment. A key determinant of risk, among other things, is the leverage through the investment relative to the EV of the portfolio company. As debt investments held by us are substantially illiquid with no active transaction market, we depend on primary market data, including newly funded transactions and industry-specific market movements, as well as secondary market data with respect to high yield debt instruments and syndicated loans, as inputs in determining the appropriate market yield, as applicable.

In accordance with ASC 820-10, certain investments that qualify as investment companies in accordance with ASC 946 may be valued using net asset value as a practical expedient for fair value. Consistent with FASB guidance under ASC 820, these investments are excluded from the hierarchical levels.

We estimate the fair value of privately held warrants using a Black Scholes pricing model, which includes an analysis of various factors and subjective assumptions including, the current stock price (by using an EV analysis as described above), the expected period until exercise, expected volatility of the underlying stock price, expected dividends and the risk-free rate. Changes in the subjective input assumptions can materially affect the fair value estimates.

Our Board of Directors undertakes a multi-step valuation process each quarter in connection with determining the fair value of our investments:

- The quarterly valuation process begins with each portfolio company or investment being initially valued by our Investment Adviser's valuation team in conjunction with the Investment Adviser's portfolio management team and investment professionals responsible for each portfolio investment;
- · Preliminary valuations are then reviewed and discussed with management of our Investment Adviser;



- Separately, independent valuation firms engaged by our Board of Directors prepare valuations of our investments, on a selected basis, for which market quotations are not readily available or are readily available but deemed not reflective of the fair value of the investment, and submit the reports to us and provide such reports to our Investment Adviser and the Audit Committee of our Board of Directors;
- The Investment Adviser compares and contrasts its preliminary valuations to the valuations of the independent valuation firms and prepares a valuation report for the Audit Committee of our Board of Directors;
- The Audit Committee of our Board of Directors reviews the preliminary valuations with our Investment Adviser, and our Investment Adviser responds and supplements the preliminary valuations to reflect any discussions between our Investment Adviser and the Audit Committee;
- The Audit Committee of our Board of Directors makes a recommendation to our Board of Directors regarding the fair value of the investments in our portfolio; and
- Our Board of Directors discusses valuations and determines the fair value of each investment in our portfolio.

The fair value of our investments at September 30, 2017 and September 30, 2016 was determined in good faith by our Board of Directors. Our Board of Directors has authorized the engagement of independent valuation firms to provide valuation assistance. We will continue to engage independent valuation firms to provide assistance regarding the determination of the fair value of a portion of our portfolio securities for which market quotations are not readily available or are readily available but deemed not reflective of the fair value of the investment each quarter, and the Board of Directors may reasonably rely on that assistance. As of September 30, 2017, 76.6% of our portfolio at fair value was valued by independent valuation firms. The percentage of our portfolio valued by independent valuation firms may vary from period to period based on the availability of market quotations for our portfolio investments during the respective periods. Typically, a higher percentage of our portfolio is valued by independent valuation firms in our fiscal fourth quarter due to additional year-end procedures. However, our Board of Directors is responsible for the ultimate valuation of the portfolio investments at fair value as determined in good faith pursuant to our valuation policy and a consistently applied valuation process.

The percentages of our portfolio, at fair value, valued by independent valuation firms as of the end of each period during the current and two preceding fiscal years were as follows:

As of December 31, 2014	78.5%
As of March 31, 2015	72.9%
As of June 30, 2015	73.1%
As of September 30, 2015	88.3%
As of December 31, 2015	77.1%
As of March 31, 2016	69.2%
As of June 30, 2016	67.8%
As of September 30, 2016	89.8%
As of December 31, 2016	69.4%
As of March 31, 2017	68.6%
As of June 30, 2017	67.3%
As of September 30, 2017	76.6%

As of September 30, 2017 and September 30, 2016, approximately 95.4% and 92.4%, respectively, of our total assets represented investments in portfolio companies valued at prices equal to fair value.

Revenue Recognition

Interest and Dividend Income

Interest income, adjusted for accretion of OID, is recorded on the accrual basis to the extent that such amounts are expected to be collected. We stop accruing interest on investments when it is determined that interest is no longer collectible. Investments that are expected to pay regularly scheduled interest in cash are generally placed on non-accrual status when there is reasonable doubt that principal or interest cash payments will be collected. Cash interest payments received on investments may be recognized as income or a return of capital depending upon management's judgment. Such non-accrual investments are restored to accrual status if past due principal and interest are paid in cash, and the portfolio companies, in management's judgment, are likely to continue timely payment of their remaining interest. As of September 30, 2017, there were eight investments on which we had stopped accruing cash and/or PIK interest or OID income.

In connection with our investment in a portfolio company, we sometimes receive nominal cost equity that is valued as part of the negotiation process with the portfolio company. When we receive nominal cost equity, we allocate our cost basis in the investment between debt securities and the nominal cost equity at the time of origination. Any resulting discount from recording the loan, or otherwise purchasing a security at a discount, is accreted into interest income over the life of the loan.

We generally recognize dividend income on the ex-dividend date. Distributions received from equity investments are evaluated to determine if the distribution should be recorded as dividend income or a return of capital. Generally, we will not record distributions from such equity investments as dividend income unless there are sufficient earnings at the portfolio company prior to the distribution. Distributions that are classified as a return of capital are recorded as a reduction in the cost basis of the investment.

Fee Income

We receive a variety of fees in the ordinary course of business, including servicing, advisory, amendment, structuring and prepayment fees, which are classified as fee income and recognized as they are earned.

We have also structured exit fees across certain of our portfolio investments to be received upon the future exit of those investments. Exit fees are payable upon the exit of a debt security. These fees are to be paid to us upon the sooner to occur of (i) a sale of the borrower or substantially all of the assets of the borrower, (ii) the maturity date of the loan or (iii) the date when full prepayment of the loan occurs. The receipt of such fees is contingent upon the occurrence of one of the events listed above for each of the investments. A percentage of these fees is included in net investment income over the life of the loan. As of September 30, 2017, we had a receivable for \$1.5 million in aggregate exit fees of one portfolio investment upon the future exit of this investment.

PIK Interest

Our loans may contain contractual PIK interest provisions. The PIK interest, which represents contractually deferred interest added to the loan balance that is generally due at the end of the loan term, is generally recorded on the accrual basis to the extent such amounts are expected to be collected. We generally cease accruing PIK interest if there is insufficient value to support the accrual or if we do not expect the portfolio company to be able to pay all principal and interest due. Our decision to cease accruing PIK interest involves subjective judgments and determinations based on available information about a particular portfolio company, including whether the portfolio company is current with respect to its payment of principal and interest on its loans and debt securities; financial statements and financial projections for the portfolio company; our assessment of the portfolio company's business development success; information obtained by us in connection with periodic formal update interviews with the portfolio company operates. Based on this and other information, we determine whether to cease accruing PIK interest on a loan or debt security when it is determined that PIK interest is no longer collectible. Our determination to cease accruing PIK interest on a loan or debt security when it is determined that PIK interest is no longer collectible. Our determination to cease accruing PIK interest on a loan or debt security is generally made well before our full write-down of such loan or debt security. In addition, if it is subsequently determined that we will not be able to collect any previously accrued PIK interest, the fair value of our loans or debt securities would be reduced by the amount of such previously accrued, but uncollectible, PIK interest. The accrual of PIK interest on our debt investments for purposes of computing the capital gains incentive fee payable by us to our Investment Adviser.

For a discussion of risks we are subject to as a result of our use of PIK interest in connection with our investments, see "Risk Factors - Risks Relating to Our Business and Structure - We may have difficulty paying our required distributions if we are required to recognize income for U.S. federal income tax purposes before or without receiving cash representing such income," "- We may in the future choose to pay distributions partly in our own stock, in which case you may be subject to tax in excess of the cash you receive" and "- Our incentive fee may induce our Investment Adviser to make speculative investments" elsewhere in this annual report.

To maintain our status as a RIC, income from PIK interest must be paid out to our stockholders as distributions, even though we have not yet collected the cash and may never collect the cash relating to the PIK interest. Accumulated PIK interest was \$69.4 million, or 4.5%, of the fair value of our portfolio of investments as of September 30, 2017 and \$62.6 million, or 2.9%, of fair value of our portfolio investments as of September 30, 2016. The net increases in loan balances as a result of contractual PIK arrangements are separately identified in our Consolidated Statements of Cash Flows.

Portfolio Composition

Our investments principally consist of loans, purchased equity investments and equity grants in privately-held companies and SLF JV I. Our loans are typically secured by a first, second or subordinated lien on the assets of the portfolio company and generally have terms of up to ten years (but an expected average life of between three and four years). We believe the environment for direct lending remains active, and, as a result, a number of our portfolio companies were able to refinance and repay their loans during the fiscal year ended September 30, 2017.

During the year ended September 30, 2017, we originated \$574.9 million of investment commitments in 45 new and 12 existing portfolio companies and funded \$568.3 million of investments.

During the year ended September 30, 2017, we received \$800.9 million in connection with the full repayments and exits of 47 of our investments and an additional \$144.5 million in connection with other paydowns and sales of investments.

A summary of the composition of our investment portfolio at cost and fair value as a percentage of total investments is shown in the following tables:

	September 30, 2017	September 30, 2016
Cost:		
Senior secured debt	74.73%	78.36%
Subordinated debt	6.42	7.49
Debt investments in SLF JV I	7.32	6.34
LLC equity interests of SLF JV I	0.92	0.70
Purchased equity	6.40	3.61
Equity grants	2.78	2.40
Limited partnership interests	1.43	1.10
Total	100.00%	100.00%

	September 30, 2017	September 30, 2016
Fair value:		
Senior secured debt	78.01%	78.02%
Subordinated debt	6.06	7.22
Debt investments in SLF JV I	8.35	5.96
LLC equity interests of SLF JV I	0.36	0.63
Purchased equity	5.10	5.27
Equity grants	0.45	1.86
Limited partnership interests	1.67	1.04
Total	100.00%	100.00%

The industry composition of our portfolio at cost and fair value as a percentage of total investments was as follows:

	September 30, 2017	September 30, 2016
Cost:		
Internet software & services	15.37%	15.80%
Healthcare services	11.98	16.60
Multi-sector holdings (1)	9.87	7.80
Healthcare equipment	5.67	5.24
Advertising	4.82	7.47
Data processing & outsourced services	4.42	3.68
Construction & engineering	3.86	2.90
Pharmaceuticals	3.46	2.61
Specialty stores	3.33	2.04
Airlines	3.28	3.11
Application software	2.93	2.13
Education services	2.85	1.03
Environmental & facilities services	2.84	4.34
Research & consulting services	2.16	2.76
Air freight and logistics	1.85	1.39
Leisure facilities	1.76	1.49
Integrated telecommunication services	1.75	2.47
Housewares & specialties	1.70	_
Oil & gas equipment services	1.57	2.00
Casinos & gaming	1.33	
Consumer electronics	1.32	1.09
Home improvement retail	1.31	1.07
Diversified support services	1.29	3.73
Auto parts & equipment	1.21	0.73
Industrial machinery	0.86	2.04
Distributors	0.85	_
Security & alarm services	0.75	0.59
Real Estate Services	0.74	_
Other diversified financial services	0.69	0.65
Hypermarkets & super centers	0.68	_
Precious metals & minerals	0.42	_
Thrift & mortgage finance	0.41	0.35
Trucking	0.40	
Computer & electronics retail	0.36	
Multi-utilities	0.35	_
Commercial printing	0.34	0.27
Apparel, accessories & luxury goods	0.29	0.69
Restaurants	0.28	0.00
Food retail	0.24	0.18
IT consulting & other services	0.24	2.27
Specialized finance	0.23	2.27
Food distributors		0.52
	—	0.52 0.39
Specialized consumer services		
Healthcare technology		0.35
Total	100.00%	100.00%

Fair value: Internet software & services Multi-sector holdings (1) Healthcare services	17.20% 10.67 6.09 5.43	15.09% 7.37 16.64
Multi-sector holdings (1)	10.67 6.09	7.37
	6.09	
Healthcare services		10.04
	5.43	16.64
Advertising		6.90
Healthcare equipment	4.73	5.58
Data processing & outsourced services	4.43	3.71
Pharmaceuticals	4.07	2.79
Airlines	3.86	3.56
Specialty stores	3.69	2.09
Application software	3.50	2.35
Environmental & facilities services	3.29	4.66
Construction & engineering	3.26	2.90
Research & consulting services	2.50	2.93
Education services	2.48	0.91
Leisure facilities	2.11	1.59
Integrated telecommunication services	2.03	2.45
Housewares & specialties	1.93	_
Oil & gas equipment services	1.84	0.78
Home improvement retail	1.61	1.21
Consumer electronics	1.56	1.16
Casinos & gaming	1.52	_
Diversified support services	1.46	3.50
Auto parts & equipment	1.41	0.86
Industrial machinery	0.97	2.38
Distributors	0.96	—
Security & alarm services	0.85	0.64
Real Estate Services	0.84	—
Other diversified financial services	0.76	0.68
Hypermarkets & super centers	0.75	—
Precious metals & minerals	0.48	—
Trucking	0.46	—
Computer & electronics retail	0.42	—
Multi-utilities	0.41	—
Thrift & mortgage finance	0.40	0.27
Commercial printing	0.39	0.28
Leisure products	0.38	1.62
Restaurants	0.32	0.23
Food retail	0.28	0.19
IT consulting & other services	0.25	2.38
Specialized finance	0.21	—
Air freight and logistics	0.12	0.33
Apparel, accessories & luxury goods	0.08	0.68
Food distributors	_	0.53
Specialized consumer services	—	0.42
Healthcare technology		0.34
Total	100.00%	100.00%

(1) This industry includes our investment in SLF JV I.

Loans and Debt Securities on Non-Accrual Status

As of September 30, 2017, there were eight investments on which we had stopped accruing cash and/or PIK interest or OID income. As of

September 30, 2016, there were five investments on which we had stopped accruing cash and/or PIK interest or OID income. As of September 30, 2015, there were four investments on which we had stopped accruing cash and/or PIK interest or OID income.

The percentages of our debt investments at cost and fair value by accrual status as of September 30, 2017, September 30, 2016 and September 30, 2015 were as follows:

	September 30, 2017				September 30, 2016				September 30, 2015			
	Cost	% of Debt Portfolio	Fair Value	% of Debt Portfolio	Cost	% of Debt Portfolio	Fair Value	% of Debt Portfolio	Cost	% of Debt Portfolio	Fair Value	% of Debt Portfolio
Accrual	\$ 1,299,793	83.59%	\$ 1,357,794	95.29%	\$ 1,890,606	89.80%	\$ 1,854,228	93.89%	\$ 2,226,334	95.08%	\$ 2,206,418	97.97%
PIK non-accrual (1)	10,227	0.66	379	0.03	40,187	1.91	31,548	1.60	66,579	2.84	28,145	1.25
Cash non-accrual (2)	244,952	15.75	66,636	4.68	174,629	8.29	89,036	4.51	48,694	2.08	17,600	0.78
Total	\$ 1,554,972	100.00%	\$ 1,424,809	100.00%	\$ 2,105,422	100.00%	\$ 1,974,812	100.00%	\$ 2,341,607	100.00%	\$ 2,252,163	100.00%

(1) PIK non-accrual status is inclusive of other non-cash income, where applicable.

(2) Cash non-accrual status is inclusive of PIK and other non-cash income, where applicable.

The non-accrual status of our portfolio investments as of September 30, 2017, September 30, 2016 and September 30, 2015 was as follows:

	September 30, 2017	September 30, 2016	September 30, 2015
Phoenix Brands Merger Sub LLC - subordinated term loan (2)	—		PIK non-accrual (1)
CCCG, LLC (3)	—	—	Cash non-accrual (1)
JTC Education, Inc. (2)	—	—	Cash non-accrual (1)
Answers Corporation (4)(5)	—	Cash non-accrual (1)	PIK non-accrual (1)
Dominion Diagnostics, LLC - subordinated term loan	Cash non-accrual (1)	Cash non-accrual (1)	
Express Group Holdings LLC (3)	—	Cash non-accrual (1)	_
AdVenture Interactive, Corp. (6)	—	Cash non-accrual (1)	—
ERS Acquisition Corp. (4)	_	PIK non-accrual (1)	_
TransTrade Operators, Inc.	Cash non-accrual (1)	_	_
Ameritox Ltd.	Cash non-accrual (1)	_	_
Cenegenics, LLC	Cash non-accrual (1)	_	—
Maverick Healthcare Group, LLC	Cash non-accrual (1)	_	_
Edmentum, Inc unsecured junior PIK note	PIK non-accrual (1)	_	—
Advanced Pain Management	Cash non-accrual (1)	_	_
Metamorph US 3, LLC	Cash non-accrual (1)	—	_

(1) PIK non-accrual status is inclusive of other non-cash income, where applicable. Cash non-accrual status is inclusive of PIK and other non-cash income, where applicable.

(2) We no longer held this investment as of September 30, 2017 and September 30, 2016.

- (3) In March 2016, we restructured our investment in CCCG, LLC. As part of the restructuring, we exchanged cash and our debt securities for debt and equity securities in a newly restructured entity, Express Group Holdings LLC. As of September 30, 2017, we no longer held an investment in Express Group Holdings LLC.
- (4) We no longer held this investment as of September 30, 2017.
- (5) As of September 30, 2016, both the first lien term loan and the second lien term loan were on cash non-accrual. As of September 30, 2015, only the second lien term loan was on PIK non-accrual.
- (6) In March 2017, we restructured our investment in AdVenture Interactive, Corp. As part of the restructuring, we exchanged a portion of our debt securities for equity securities in the restructured entity.

Income non-accrual amounts, which may include amounts for investments that were no longer held at the end of the period, for the years ended September 30, 2017, September 30, 2016 and September 30, 2015 were as follows:

		Year ended September 30, 2017				Year ended September 30, 2016				Year ended September 30, 2015
Cash interest income	\$	18,327	\$	13,737	\$	5,179				
PIK interest income		7,801		7,225		8,423				
OID income		154		27,886		4,627				
Total	\$	26,282	\$	48,848	\$	18,229				

Senior Loan Fund JV I, LLC

In May 2014, we entered into a limited liability company, or LLC, agreement with Kemper to form SLF JV I. On July 1, 2014, SLF JV I began investing in senior secured loans of middle-market companies and other corporate debt securities. We co-invest in these securities with Kemper through our investment in SLF JV I. SLF JV I is managed by a four person board of directors, two of whom are selected by us and two of whom are selected by Kemper. All portfolio decisions and investment decisions in respect of SLF JV I must be approved by the SLF JV I investment committee, which consists of one representative selected by us and one representative selected by Kemper (with approval from a representative of each required). SLF JV I is capitalized pro rata with LLC equity interests as transactions are completed and may be capitalized with additional Class A mezzanine senior secured deferrable floating rate notes and Class B mezzanine senior secured deferrable fixed rate notes, or, collectively, the mezzanine notes, issued to the Company and Kemper by SLF Repack Issuer 2016 LLC, a wholly-owned subsidiary of SLF JV I. The mezzanine notes mature on October 12, 2036. As of September 30, 2017 and September 30, 2016, we and Kemper owned, in the aggregate, 87.5% and 12.5%, respectively, of the LLC equity interests of SLF JV I. As of September 30, 2017 and September 30, 2016, we owned 87.5% of the outstanding mezzanine notes and subordinated notes, respectively, and Kemper owned 12.5% of the outstanding mezzanine notes and subordinated notes, respectively.

SLF JV I's portfolio consisted of middle-market and other corporate debt securities of 32 and 37 "eligible portfolio companies" (as defined in the Section 2(a)(46) of the 1940 Act) as of September 30, 2017 and September 30, 2016, respectively. The portfolio companies in SLF JV I are in industries similar to those in which we may invest directly.

SLF JV I has the \$200.0 million Deutsche Bank I facility with Deutsche Bank AG, New York Branch with a maturity date of July 1, 2019. Borrowings under the Deutsche Bank I facility bear interest at a rate equal to LIBOR plus 2.50% per annum. There was \$71.5 million and \$100.0 million outstanding under this facility as of September 30, 2017 and September 30, 2016, respectively.

SLF JV I also has the \$200.0 million Deutsche Bank II facility with Deutsche Bank AG, New York Branch, or the Deutsche Bank II facility, bringing SLF JV I's total debt capacity to \$400.0 million. On June 29, 2017, the Deutsche Bank II facility was assigned by Credit Suisse AG, Cayman Islands Branch to Deutsche Bank AG, New York Branch. The Deutsche Bank II facility has a maturity date of July 7, 2023 and borrowings under the facility bear interest at a rate equal to LIBOR plus 2.50% per annum. There was \$41.6 million and \$67.0 million outstanding under this facility as of September 30, 2017 and September 30, 2016, respectively.

Borrowings under the Deutsche Bank I facility and Deutsche Bank II facility are secured by all of the assets of the respective special purpose financing vehicles of SLF JV I.

We have determined that SLF JV I is an investment company under ASC 946, however, in accordance with such guidance, we will generally not consolidate our investment in a company other than a wholly-owned investment company subsidiary or a controlled operating company whose business consists of providing services to us. Accordingly, we do not consolidate our non-controlling interest in SLF JV I.

As of September 30, 2017 and September 30, 2016, SLF JV I had total assets of \$276.8 million and \$338.5 million. As of September 30, 2017, our investment in SLF JV I consisted of LLC equity interests of \$5.5 million, at fair value, and Class A mezzanine secured deferrable floating rate notes and Class B mezzanine secured deferrable fixed rate notes of approximately \$101.0 million and \$27.6 million, at fair value, respectively. As of September 30, 2016, our investment in SLF JV I consisted of LLC equity interests of \$13.7 million and subordinated notes of \$129.0 million, at fair value. In connection with the restructuring of our and Kemper's investment in SLF JV I, we and Kemper exchanged our holdings of subordinated notes of SLF JV I for the mezzanine notes issued by SLF Repack Issuer 2016 LLC, a newly formed, wholly-owned, special purpose issuer subsidiary of SLF JV I, which are secured by SLF JV I's LLC equity interests in the special purpose entities serving as borrowers under the Deutsche Bank I facility and Deutsche Bank II facility described above. The mezzanine notes are senior in right of payment to the SLF JV I LLC equity interests and any contributions we make to fund investments of SLF JV I through SLF Repack Issuer 2016 LLC.

As of September 30, 2017 and September 30, 2016, we and Kemper had funded approximately \$165.5 million and \$183.9 million, respectively, to SLF JV I, of which \$144.8 million and \$160.9 million, respectively, was from us. As of September 30, 2017, we and Kemper had the option to fund additional mezzanine notes, subject to additional equity funding to SLF JV I. As of September 30, 2016, we had commitments to fund subordinated notes to SLF JV I of \$157.5 million, of which \$12.7 million was unfunded. As of September 30, 2017 and September 30, 2016, we had commitments to fund LLC equity interests in SLF JV I of \$17.5 million, of which \$1.3 million and \$1.4 million was unfunded, respectively.

Below is a summary of SLF JV I's portfolio, followed by a listing of the individual loans in SLF JV I's portfolio as of September 30, 2017 and September 30, 2016:

	September 30, 2017	September 30, 2016
Senior secured loans (1)	\$245,063	\$324,406
Weighted average interest rate on senior secured loans (2)	7.70%	7.84%
Number of borrowers in SLF JV I	32	37
Largest exposure to a single borrower (1)	\$18,374	\$19,775
Total of five largest loan exposures to borrowers (1)	\$82,728	\$93,926

(1) At principal amount.

(2) Computed using the annual interest rate on accruing senior secured loans.

SLF JV I Portfolio as of September 30, 2017

					Cash Interest			
Portfolio Company	Industry	Investment Type	Maturity Date	Current Interest Rate(1)(4)	Rate	Principal	Cost	Fair Value (2)
AdVenture Interactive, Corp. (3)	Advertising	927 Common Stock Shares					\$ 1,088	\$ 1,412
Allied Universal Holdco LLC (3)	Security & alarm services	First Lien	7/28/2022	LIBOR+3.75% (1% floor)	5.08%	\$ 6,982	7,040	6,976
Ameritox Ltd. (3)(5)	Healthcare services	First Lien	4/11/2021	LIBOR+5% (1% floor) 3% PIK	6.33%	5,759	5,638	668
		301,913.06 Class B Preferred Units					302	_
		928.96 Class A Common Units					5,474	
Total Ameritox, Ltd.						5,759	11,414	668
BeyondTrust Software, Inc. (3)	Application software	First Lien	9/25/2019	LIBOR+7% (1% floor)	8.33%	15,330	15,231	15,329
BJ's Wholesale Club, Inc. (3)	Hypermarkets & super centers	First Lien	1/26/2024	LIBOR+3.75% (1% floor)	4.99%	4,988	4,993	4,793
Compuware Corporation	Internet software & services	First Lien B3	12/15/2021	LIBOR+4.25% (1% floor)	5.49%	11,154	11,041	11,293
DFT Intermediate LLC (3)	Specialized finance	First Lien	3/1/2023	LIBOR+5.5% (1% floor)	6.74%	10,723	10,474	10,652
Digital River, Inc.	Internet software & services	First Lien	2/12/2021	LIBOR+6.5% (1% floor)	7.82%	4,524	4,541	4,546
Dodge Data & Analytics LLC (3)	Data processing & outsourced services	First Lien	10/31/2019	LIBOR+8.75% (1% floor)	10.13%	9,339	9,372	8,744
DTZ U.S. Borrower, LLC (3)	Real estate services	First Lien	11/4/2021	LIBOR+3.25% (1% floor)	4.57%	6,964	6,998	6,990
Edge Fitness, LLC	Leisure facilities	First Lien	12/31/2019	LIBOR+7.75% (1% floor)	9.05%	10,600	10,602	10,600
EOS Fitness Opco Holdings, LLC (3)	Leisure facilities	First Lien	12/30/2019	LIBOR+8.75% (0.75% floor)	9.99%	18,374	18,182	18,557
Everi Payments Inc.(3)	Casinos & gaming	First Lien	5/9/2024	LIBOR+4.5% (1% floor)	5.74%	4,988	4,964	5,039
Falmouth Group Holdings Corp.	Specialty chemicals	First Lien	12/13/2021	LIBOR+6.75% (1% floor)	8.08%	4,610	4,578	4,610
Garretson Resolution Group, Inc.	Diversified support services	First Lien	5/22/2021	LIBOR+6.5% (1% floor)	7.83%	5,836	5,818	5,766

Portfolio Company	Industry	Investment Type	Maturity Date	Current Interest Rate (1)(4)	Cash Interest Rate	Principal	Cost	Fair Value (2)
InMotion Entertainment Group,	industry	investment Type	Maturity Date			Тпсра		Fair Value (2)
LLC (3)	Consumer electronics	First Lien	10/1/2018	LIBOR+7.75% (1.25% floor)	9.09%	8,875	8,884	8,875
		First Lien B	10/1/2018	LIBOR+7.75% (1.25% floor)	9.09%	8,875	8,828	8,871
Total InMotion Entertainment Group, LLC						17,750	17,712	17,746
Keypath Education, Inc. (3)	Advertising	First Lien	4/3/2022	LIBOR+7% (1.00% floor)	8.33%	2,040	2,040	2,039
		927 shares Common Stock					1,391	809
						2,040	3,431	2,848
Lift Brands, Inc. (3)	Leisure facilities	First Lien	12/23/2019	LIBOR+7.5% (1% floor)	8.83%	18,276	18,257	18,275
Metamorph US 3, LLC (3)(5)	Internet software & services	First Lien	12/1/2020	LIBOR+5.5% (1% floor) 2% PIK	6.74%	9,969	9,481	3,786
Motion Recruitment Partners LLC	Human resources & employment services	First Lien	2/13/2020	LIBOR+6% (1% floor)	7.24%	4,330	4,281	4,330
NAVEX Global, Inc.	Internet software & services	First Lien	11/19/2021	LIBOR+4.75% (1% floor)	5.49%	5,959	5,925	5,982
New IPT, Inc. (3)	Oil & gas equipment & services	First Lien	3/17/2021	LIBOR+5% (1% floor)	6.33%	1,794	1,794	1,794
		Second Lien	9/17/2021	LIBOR+5.1% (1% floor)	6.43%	1,094	1,094	1,094
		21.876 Class A Common Units					_	321
Total New IPT, Inc.						2,888	2,888	3,209
Novetta Solutions, LLC	Internet software & services	First Lien	9/30/2022	LIBOR+5% (1% floor)	6.34%	6,118	6,066	5,950
OmniSYS Acquisition Corporation (3)	Diversified support services	First Lien	11/21/2018	LIBOR+7.5% (1% floor)	8.83%	10,896	10,900	10,833
Refac Optical Group (3)	Specialty stores	First Lien A	9/30/2018	LIBOR+8%	9.23%	4,623	4,605	4,623
Salient CRGT, Inc. (3)	IT consulting & other services	First Lien	2/28/2022	LIBOR+5.75% (1% floor)	6.99%	2,457	2,412	2,440
Scientific Games International, Inc. (3)	Casinos & gaming	First Lien	8/14/2024	LIBOR+3.25% (1% floor)	4.58%	6,632	6,598	6,651
SHO Holding I Corporation	Footwear	First Lien	10/27/2022	LIBOR+5% (1% floor)	6.24%	8,594	8,566	8,487
TravelClick, Inc. (3)	Internet software & services	Second Lien	11/6/2021	LIBOR+7.75% (1% floor)	8.99%	5,127	5,127	5,153
TV Borrower US, LLC	Integrated telecommunications services	First Lien	2/22/2024	LIBOR+4.75% (1% floor)	6.08%	3,582	3,565	3,607
Valet Merger Sub, Inc. (3)	Environmental & facilities services	First Lien	9/24/2021	LIBOR+7% (1% floor)	8.24%	12,998	12,862	12,998
Vubiquity, Inc.	Application software	First Lien	8/12/2021	LIBOR+5.5% (1% floor)	6.83%	2,653	2,636	2,633
1						\$ 245,063	\$251,648	\$ 235,526

(1) Represents the current interest rate as of September 30, 2017. All interest rates are payable in cash, unless otherwise noted.

(2) Represents the current determination of fair value as of September 30, 2017 utilizing a similar technique as us in accordance with ASC 820. However, the determination of such fair value is not included in our Board of Directors' valuation process described elsewhere herein.

(3) This investment is held by both us and SLF JV I as of September 30, 2017.

(4) The interest rate on the principal balance outstanding for all floating rate loans is indexed to LIBOR and an alternate base rate (e.g., prime rate), which typically resets semiannually, quarterly, or monthly at the borrower's option. The borrower may also elect to have multiple interest reset periods for each loan. For each of these loans, we have provided the applicable margin over LIBOR based on each respective credit agreement.

(5) This investment was on cash non-accrual status as of September 30, 2017.

SLF JV I Portfolio as of September 30, 2016

Portfolio Company	Industry	Investment Type	Maturity Date	Current Interest Rate (1)(4)	Cash Interest Rate	Principal	Cost	Fair Value (2)
AccentCare, Inc.	Healthcare services	First Lien	9/3/2021	LIBOR+5.75% (1% floor)	6.75%	\$ 4,906	\$ 4,837	\$ 4,830
AdVenture Interactive, Corp. (3) (5)	Advertising	First Lien	3/22/2018	LIBOR+7.75% (1% floor)	8.75%	9,178	9,150	7,066
AF Borrower, LLC	IT consulting & other services	First Lien	1/28/2022	LIBOR+5.25% (1% floor)	6.25%	8,083	8,105	8,121
Ameritox Ltd. (3)	Healthcare services	First Lien	4/11/2021	LIBOR+5% (1% floor) 3% PIK	6.00%	5,890	5,884	5,848
		301,913.06 Class B Preferred Units					302	331
		928.96 Class A Common Units					5,474	2,471
Total Ameritox, Ltd.						5,890	11,660	8,650
BeyondTrust Software, Inc. (3)	Application software	First Lien	9/25/2019	LIBOR+7% (1% floor)	8.00%	17,198	17,038	17,059
Compuware Corporation	Internet software & services	First Lien B1	12/15/2019	LIBOR+5.25% (1% floor)	6.25%	3,194	3,164	3,206
		First Lien B2	12/15/2021	LIBOR+5.25% (1% floor)	6.25%	9,825	9,689	9,806
Total Compuware Corporation						13,019	12,853	13,012
CRGT, Inc.	IT consulting & other services	First Lien	12/21/2020	LIBOR+6.5% (1% floor)	7.50%	2,294	2,289	2,300
Digital River, Inc.	Internet software & services	First Lien	2/12/2021	LIBOR+6.5% (1% floor)	7.50%	4,524	4,563	4,515
Dodge Data & Analytics LLC (3)	Data processing & outsourced services	First Lien	10/31/2019	LIBOR+8.75% (1% floor)	9.75%	9,688	9,740	9,810
Edge Fitness, LLC	Leisure facilities	First Lien	12/31/2019	LIBOR+8.75% (1% floor)	9.75%	10,600	10,602	10,565
EOS Fitness Opco Holdings, LLC (3)	Leisure facilities	First Lien	12/30/2019	LIBOR+8.75% (0.75% floor)	9.50%	19,160	18,869	18,672
Falmouth Group Holdings Corp.	Specialty chemicals	First Lien	12/13/2021	LIBOR+6.75% (1% floor)	7.75%	4,963	4,920	4,968
Garretson Resolution Group, Inc.	Diversified support services	First Lien	5/22/2021	LIBOR+6.5% (1% floor)	7.50%	5,991	5,966	5,946
InMotion Entertainment Group, LLC (3)	Consumer electronics	First Lien	10/1/2018	LIBOR+7.75% (1.25% floor)	9.00%	9,375	9,394	9,252
		First Lien B	10/1/2018	LIBOR+7.75% (1.25% floor)	9.00%	9,375	9,270	9,252
Total InMotion Entertainment Group, LLC						18,750	18,664	18,504
Integrated Petroleum Technologies, Inc. (3)	Oil & gas equipment services	First Lien	3/31/2019	LIBOR+7.5% (1% floor)	8.50%	8,267	8,267	2,839
Legalzoom.com, Inc. (3)	Specialized consumer services	First Lien	5/13/2020	LIBOR+7% (1% floor)	8.00%	19,775	19,410	19,660
Lift Brands, Inc. (3)	Leisure facilities	First Lien	12/23/2019	LIBOR+7.5% (1% floor)	9.00%	19,043	19,015	18,858
Lytx, Inc. (3)	Research & consulting services	First Lien	3/15/2023	LIBOR+8.5% (1% floor)	9.50%	7,981	7,981	7,981
MedTech Group, Inc.	Healthcare equipment	First Lien	1/1/2019	LIBOR+5.25% (1% floor)	6.25%	11,910	11,910	11,696
Metamorph US 3, LLC (3)	Internet software & services	First Lien	12/1/2020	LIBOR+6.5% (1% floor)	7.50%	10,078	9,945	8,390
Motion Recruitment Partners LLC	Human resources & employment services	First Lien	2/13/2020	LIBOR+6% (1% floor)	7.00%	4,563	4,487	4,550
My Alarm Center, LLC	Security & alarm services	First Lien A	1/9/2019	LIBOR+8% (1% floor)	9.00%	3,000	2,993	3,005
		First Lien B	1/9/2019	LIBOR+8% (1% floor)	9.00%	4,506	4,493	4,514
		First Lien C	1/9/2019	LIBOR+8% (1% floor)	9.00%	1,136	1,128	1,133
Total My Alarm Center, LLC						8,642	8,614	8,652

			Maturity		Cash Interest			Fair Value
Portfolio Company	Industry	Investment Type	Date	Current Interest Rate (1)(4)	Rate	Principal	Cost	(2)
NAVEX Global, Inc.	Internet software & services	First Lien	11/19/2021	LIBOR+4.75% (1% floor)	5.75%	995	943	990
Novetta Solutions, LLC	Internet software & services	First Lien	9/30/2022	LIBOR+5% (1% floor)	6.00%	6,614	6,528	6,357
OmniSYS Acquisition Corporation (3)	Diversified support services	First Lien	11/21/2018	LIBOR+7.5% (1% floor)	8.50%	10,896	10,903	10,743
Refac Optical Group (3)	Specialty stores	First Lien A	9/30/2018	LIBOR+7.5%	8.02%	7,116	7,049	7,107
SHO Holding I Corporation	Footwear	First Lien	10/27/2022	LIBOR+5% (1% floor)	6.00%	4,466	4,426	4,461
TIBCO Software, Inc.	Internet software & services	First Lien	12/4/2020	LIBOR+5.5% (1% floor)	6.50%	4,748	4,548	4,691
Too Faced Cosmetics, LLC	Personal products	First Lien	7/7/2021	LIBOR+5% (1% floor)	6.00%	1,135	1,028	1,140
TravelClick, Inc. (3)	Internet software & services	Second Lien	11/8/2021	LIBOR+7.75% (1% floor)	8.75%	8,460	8,460	7,576
TrialCard Incorporated	Healthcare services	First Lien	12/31/2019	LIBOR+4.5% (1% floor)	5.50%	13,319	13,222	13,255
TV Borrower US, LLC	Integrated telecommunications services	First Lien	1/8/2021	LIBOR+5% (1% floor)	6.00%	9,800	9,633	9,763
Valet Merger Sub, Inc. (3)	Environmental & facilities services	First Lien	9/24/2021	LIBOR+7% (1% floor)	8.00%	14,887	14,692	15,138
Vitera Healthcare Solutions, LLC	Healthcare technology	First Lien	11/4/2020	LIBOR+5% (1% floor)	6.00%	4,863	4,863	4,747
Vubiquity, Inc.	Application software	First Lien	8/12/2021	LIBOR+5.5% (1% floor)	6.50%	2,680	2,658	2,666
Worley Claims Services, LLC (3)	Internet software & services	First Lien	10/31/2020	LIBOR+8% (1% floor)	9.00%	9,924	9,882	9,875
						\$ 324,406	\$327,720	\$ 315,153

(1) Represents the current interest rate as of September 30, 2016. All interest rates are payable in cash, unless otherwise noted.

(2) Represents the current determination of fair value as of September 30, 2016 utilizing a similar technique as us in accordance with ASC 820. However, the determination of such fair value is not included in our Board of Directors' valuation process described elsewhere herein.

(3) This investment is held by both us and SLF JV I as of September 30, 2016.

(4) The interest rate on the principal balance outstanding for all floating rate loans is indexed to LIBOR and an alternate base rate (e.g., prime rate), which typically resets semiannually, quarterly, or monthly at the borrower's option. The borrower may also elect to have multiple interest reset periods for each loan. For each of these loans, we have provided the applicable margin over LIBOR based on each respective credit agreement.

(5) This investment is on cash non-accrual status as of September 30, 2016.

The cost and fair value of the Class A mezzanine secured deferrable floating rate notes of SLF JV I held by us was \$101.0 million as of September 30, 2017. We earned interest of \$5.2 million on its investments in these notes for the year ended September 30, 2017. The cost and fair value of the Class B mezzanine secured deferrable fixed rate notes of SLF JV I held by us was \$27.6 million as of September 30, 2017. We earned PIK interest of \$3.0 million on our investments in these notes for the year ended September 30, 2017. The cost and fair value of the subordinated notes of SLF JV I held by us was \$144.8 million and \$129.0 million as of September 30, 2016. Prior to their repayment, the subordinated notes bore interest at a rate of LIBOR plus 8.0% per annum and we earned interest income of \$2.9 million, \$12.0 million and \$6.9 million on its investments in these notes for the years ended September 30, 2017, September 30, 2016 and September 30, 2017, and \$6.9 million and \$13.7 million, respectively, as of September 30, 2017, and \$16.1 million and \$13.7 million, respectively, as of September 30, 2016. We earned dividend income of \$1.1 million, \$5.8 million and \$7.9 million for the years ended September 30, 2017, 2016 and 2015, respectively, with respect to its LLC equity interests. The LLC equity interests are dividend producing to the extent SLF JV I has residual cash to be distributed on a quarterly basis.

Below is certain summarized financial information for SLF JV I as of September 30, 2017 and September 30, 2016 and for the years ended September 30, 2017 and September 30, 2016:

	September 30, 2017	September 30, 2016
Selected Balance Sheet Information:		
Investments in loans at fair value (cost September 30, 2017: \$251,648; cost September 30, 2016: \$327,720)	\$ 235,526	\$ 315,153
Receivables from secured financing arrangements at fair value (cost September 30, 2017: \$9,783; cost September 30,		
2016: \$10,014)	8,305	9,672
Cash and cash equivalents	24,389	1,878
Restricted cash	5,097	7,080
Other assets	3,485	4,700
Total assets	\$ 276,802	\$ 338,483
Senior credit facilities payable	\$ 113,053	\$ 167,012
Debt securities payable at fair value (proceeds September 30, 2017: \$147,052; proceeds September 30, 2016:		
\$165,533)	147,052	147,433
Other liabilities	10,383	8,371
Total liabilities	\$ 270,488	\$ 322,816
Members' equity	6,314	15,667
Total liabilities and members' equity	\$ 276,802	\$ 338,483

	l September 30, 2017	Year ende	ed September 30, 2016
Selected Statements of Operations Information:			
Interest income	\$ 23,222	\$	30,156
Other income	869		840
Total investment income	24,091		30,996
Interest expense	22,195		23,262
Other expenses	700		501
Total expenses (1)	 22,895		23,763
Net unrealized appreciation (depreciation)	(22,789)		7,438
Net realized gain (loss)	13,350		(7,771)
Net income (loss)	\$ (8,243)	\$	6,900

(1) There are no management fees or incentive fees charged at SLF JV I.

SLF JV I has elected to fair value the debt securities issued to us and Kemper under ASC Topic 825 — *Financial Instruments*, or ASC 825. The debt securities are valued based on the total assets less the total liabilities senior to the mezzanine notes of SLF JV I in an amount not exceeding par under the enterprise value technique.

During the year ended September 30, 2017, we sold \$10.5 million of senior secured debt investments to SLF JV I at fair value in exchange for \$10.5 million cash consideration. During the year ended September 30, 2016, the Company sold \$99.4 million of senior secured debt investments at fair value to SLF JV I in exchange for \$92.8 million cash consideration, \$5.9 million of subordinated notes and \$0.7 million of LLC equity interests in SLF JV I. The Company recognized a \$0.9 million realized loss on these transactions.

Discussion and Analysis of Results and Operations

Results of Operations

The principal measure of our financial performance is the net increase (decrease) in net assets resulting from operations, which includes net investment income, net realized gain (loss) and net unrealized appreciation (depreciation). Net investment income is the difference between our income from interest, dividends, fees, and other investment income and total expenses. Net realized gain (loss) on investments and secured borrowings is the difference between the proceeds received from dispositions of portfolio investments and secured borrowings and their stated costs. Net unrealized appreciation (depreciation) is the net change in the fair value of our investment

portfolio and secured borrowings during the reporting period, including the reversal of previously recorded unrealized appreciation (depreciation) when gains or losses are realized.

Comparison of Years ended September 30, 2017 and September 30, 2016

Total Investment Income

Total investment income includes interest on our investments, fee income and other investment income.

Total investment income for the years ended September 30, 2017 and September 30, 2016 was \$178.0 million and \$247.9 million, respectively. For the year ended September 30, 2017, this amount primarily consisted of \$163.4 million of interest income from portfolio investments (which included \$11.1 million of PIK interest), \$10.5 million of fee income and \$4.0 million of dividend income. For the year ended September 30, 2016, this amount primarily consisted of \$211.2 million of interest income from portfolio investments (which included \$14.0 million of PIK interest), \$22.7 million of fee income and \$14.0 million of dividend income.

The decrease of \$69.9 million in our total investment income for the year ended September 30, 2017, as compared to the year ended September 30, 2016, was due primarily to a \$47.8 million decrease in interest income, which was attributable to a decrease in the size of our investment portfolio, a \$12.2 million decrease in fee income, which was attributable to a lower number of direct originations during the current year, and a \$10.0 million decrease in dividend income earned on our investments in Yeti Acquisition, LLC and SLF JV I in the current year.

Expenses

Net expenses (expenses net of base management fee waivers and insurance recoveries) for the years ended September 30, 2017 and September 30, 2016 were \$105.3 million and \$141.1 million, respectively. Net expenses decreased for the year ended September 30, 2017, as compared to the year ended September 30, 2016, by \$35.8 million, or 25.4%, due primarily to a \$10.1 million decrease in base management fees, which was attributable to a reduction in the size of our portfolio, an \$11.4 million decrease in Part I incentive fees, which was attributable to lower pre-incentive fee net investment income in the current year, a \$9.5 million decrease in professional fees due to the settlement of litigation matters and a \$4.7 million decrease in interest expense attributable to lower levels of outstanding debt in the current year.

Net Investment Income

As a result of the \$69.9 million decrease in total investment income and the \$35.8 million decrease in net expenses, net investment income for the year ended September 30, 2017 decreased by \$34.1 million, or 31.9%, compared to the year ended September 30, 2016.

Realized Gain (Loss) on Investments and Secured Borrowings

Realized gain (loss) is the difference between the net proceeds received from dispositions of portfolio investments and secured borrowings and their stated costs. Realized losses may also be recorded in connection with our determination that certain investments are considered worthless securities and/or meet the conditions for loss recognition per the applicable tax rules.

Realized losses on investments and secured borrowings increased from \$125.3 million for the year ended September 30, 2016 to \$171.8 million for the year ended September 30, 2017. Realized losses for the year ended September 30, 2017 were primarily the result of the restructuring or disposition of investments in five portfolio companies on non-accrual status as well as the restructuring of SLF JV I. For the year ended September 30, 2016, realized losses were driven primarily by the restructuring or disposition of investments in four portfolio companies on non-accrual status.

See "Note 9. Realized Gains or Losses and Net Unrealized Appreciation or Depreciation on Investments and Secured Borrowings" in the Consolidated Financial Statements for more details regarding investment realization events for the years ended September 30, 2017 and September 30, 2016.

Net Unrealized Appreciation (Depreciation) on Investments and Secured Borrowings

Net unrealized appreciation or depreciation is the net change in the fair value of our investments and secured borrowings during the reporting period, including the reversal of previously recorded unrealized appreciation or depreciation when gains or losses are realized.

Net unrealized depreciation on investments and secured borrowings increased from \$48.0 million for the year ended September 30, 2016 to \$97.8 million for the year ended September 30, 2017. Net unrealized depreciation for the year ended September 30, 2017 was primarily the result of significant write-downs on our investment portfolio, including \$111.9 million of aggregate write-downs on four investments, partially offset by net reclassifications to realized losses (resulting in unrealized appreciation). Net unrealized depreciation for the year ended September 30, 2016 was primarily the result of significant write-downs on our investment portfolio, including \$67.4 million

of aggregate write-downs on four investments, partially offset by net reclassifications to realized losses (resulting in unrealized appreciation).

See "Note 9. Realized Gains or Losses and Net Unrealized Appreciation or Depreciation on Investments and Secured Borrowings" in the Consolidated Financial Statements for more details regarding unrealized appreciation (depreciation) on investments and secured borrowings for the years ended September 30, 2017 and September 30, 2016.

Comparison of Years ended September 30, 2016 and September 30, 2015

Total Investment Income

Total investment income for the years ended September 30, 2016 and September 30, 2015 was \$247.9 million and \$265.5 million, respectively. For the year ended September 30, 2016, this amount primarily consisted of \$211.2 million of interest income from portfolio investments (which included \$14.0 million of PIK interest) and \$22.7 million of fee income. For the year ended September 30, 2015, this amount primarily consisted of \$229.3 million of interest income from portfolio investments (which included \$13.4 million of PIK interest) and \$22.3 million of fee income.

The decrease of \$17.6 million in our total investment income for the year ended September 30, 2016, as compared to the year ended September 30, 2015, was primarily due to a decrease in interest income, which was attributable to a decrease in the size of our investment portfolio and, to a lesser extent, additional investments on which we stopped accruing cash and/or PIK interest or OID income.

Expenses

Net expenses (expenses net of base management fee waivers and insurance recoveries) for the years ended September 30, 2016 and September 30, 2015 were \$141.1 million and \$150.5 million, respectively. Net expenses decreased for the year ended September 30, 2016, as compared to the year ended September 30, 2015, by \$9.4 million, or 6.2%, due primarily to a \$9.9 million decrease in base management fees, which was attributable to the permanent fee reduction that we agreed to with our Former Adviser effective January 1, 2016, a \$6.5 million decrease in Part I incentive fees, which was attributable to lower pre-incentive fee net investment income in the year ended September 30, 2016, and a \$2.0 million decrease in interest expense, which was attributable to the repayment of our convertible notes on April 1, 2016, partially offset by a \$9.9 million increase in professional fees related to litigation and matters related to the solicitation of proxies in connection with meetings of our stockholders.

Net Investment Income

As a result of the \$17.6 million decrease in total investment income and the \$9.4 million decrease in net expenses, net investment income for the year ended September 30, 2016 decreased by \$8.2 million, or 7.1%, compared to the year ended September 30, 2015.

Realized Gain (Loss) on Investments and Secured Borrowings

Realized losses on investments and secured borrowings increased from \$28.5 million for the year ended September 30, 2015 to \$125.3 million for the year ended September 30, 2016. For the year ended September 30, 2016, realized losses were driven primarily by the restructuring or disposition of investments in four portfolio companies on non-accrual status. For the year ended September 30, 2015, realized loss was primarily the result of the restructuring of one portfolio company on non-accrual status and the disposition of one portfolio company.

See "Note 9. Realized Gains or Losses and Net Unrealized Appreciation or Depreciation on Investments and Secured Borrowings" in the Consolidated Financial Statements for more details regarding investment realization events for the years ended September 30, 2016 and September 30, 2015.

Net Unrealized Appreciation (Depreciation) on Investments and Secured Borrowings

Net unrealized depreciation on investments and secured borrowings decreased from \$71.0 million for the year ended September 30, 2015 to \$48.0 million for the year ended September 30, 2016. Net unrealized depreciation for the year ended September 30, 2016 was primarily the result of significant write-downs on our investment portfolio, including \$67.4 million of aggregate write-downs on four investments, partially offset by net reclassifications to realized losses (resulting in unrealized appreciation). Net unrealized depreciation for the year ended September 30, 2015 was primarily the result of significant write-downs on our investment portfolio, including \$71.9 million of aggregate write-downs on four investments, partially offset by net reclassifications to realized losses (resulting in unrealized appreciation).

See "Note 9. Realized Gains or Losses and Net Unrealized Appreciation or Depreciation on Investments and Secured Borrowings" in the Consolidated Financial Statements for more details regarding unrealized appreciation (depreciation) on investments and secured borrowings for the years ended September 30, 2016 and September 30, 2015.

Financial Condition, Liquidity and Capital Resources

We have a number of alternatives available to fund our investment portfolio and our operations, including raising equity, increasing debt and funding from operational cash flow. Additionally, to generate liquidity we may reduce investment size by syndicating a portion of any given transaction. We intend to continue to generate cash primarily from cash flows from operations, including interest earned and future borrowings. We may also from time to time issue securities in public or private offerings, which offerings will depend on future market conditions, funding needs and other factors. We intend to fund our future distribution obligations through operating cash flow or with funds obtained through future equity and debt offerings or credit facilities, as we deem appropriate.

In the future, we may also securitize a portion of our investments to the extent permitted by applicable law and regulation. To securitize investments, we would likely create a wholly-owned subsidiary and contribute a pool of loans to the subsidiary. We would then sell interests in the subsidiary on a non-recourse basis to purchasers and we would retain all or a portion of the equity in the subsidiary. Our primary uses of funds are investments in our targeted asset classes and cash distributions to holders of our common stock. We may from time to time repurchase or redeem some or all of our outstanding Notes in open-market transactions, privately negotiated transactions or otherwise.

Although we may fund the growth of our investment portfolio through equity offerings, our plans to do so may not be successful. In this regard, because our common stock has at times traded at a price below our then-current net asset value per share (which has primarily been the case for several years) and we are limited in our ability to sell our common stock at a price below net asset value per share, we are currently limited in our ability to raise equity capital absent stockholder approval to issue shares of our common stock at prices below then-current net asset value per share.

For the year ended September 30, 2017, we experienced a net decrease in cash and cash equivalents of \$64.9 million. During that period, we received \$492.4 million of net cash from operating activities, primarily from \$945.4 million of principal payments, PIK payments and sale proceeds received and the cash activities related to \$72.7 million of net investment income, partially offset by funding \$568.3 million of investments and net revolvers. During the same period, net cash used by financing activities was \$557.3 million, primarily consisting of \$260.3 million of net repayments under our credit facilities, \$213.3 million of repayments of borrowings under SBA debentures payable, \$62.5 million of cash distributions paid to our stockholders, \$14.8 million of repurchases of common stock under our stock repurchase program and DRIP, and \$5.4 million of repayments of secured borrowings.

For the year ended September 30, 2016, we experienced a net decrease in cash and cash equivalents of \$20.5 million. During that period, we received \$164.8 million of net cash from operating activities, primarily from \$818.2 million of principal payments, PIK payments and sale proceeds received and the cash activities related to \$106.7 million of net investment income, partially offset by funding \$735.5 million of investments and net revolvers. During the same period, net cash used by financing activities was \$185.2 million, primarily consisting of \$100.3 million of cash distributions paid to our stockholders, \$37.6 million of repurchases of common stock under stock repurchase program, \$11.7 million of repayments of SBA debentures payable, \$6.4 million of repurchases of common stock under our DRIP and \$2.9 million of repayments of secured borrowings, partially offset by \$89.0 million of net borrowings under our credit facilities (including borrowings to repay the \$115.0 million Convertible Notes at maturity).

For the year ended September 30, 2015, we experienced a net increase in cash and cash equivalents of \$51.6 million. During that period, we received \$146.2 million of net cash from operating activities, primarily from \$1.4 billion of principal payments, PIK payments and sale proceeds received and cash activities related to \$114.9 million of net investment income, partially offset by funding \$1.4 billion of investments and net revolvers. During the same period, net cash used by financing activities was \$94.5 million, primarily consisting of \$114.7 million of cash distributions paid to our stockholders, \$62.8 million of repayments of secured borrowings, \$20.0 million of repurchases of common stock under our share repurchase program (including treasury shares) and \$6.0 million of repurchases of common stock under our DRIP, partially offset by \$109.9 million of net borrowings under our credit facilities.

As of September 30, 2017, we had \$59.9 million in cash and cash equivalents (including \$6.9 million of restricted cash), portfolio investments (at fair value) of \$1.5 billion, \$6.9 million of interest, dividends and fees receivable, \$58.7 million of net payables from unsettled transactions, \$256.0 million of borrowings outstanding under our credit facilities, \$406.1 million of unsecured notes payable (net of unamortized financing costs), \$13.3 million of secured borrowings (at fair value) and unfunded commitments of \$118.1 million. As of September 30, 2017, included in restricted cash was \$6.8 million that was held at U.S. Bank, National Association in connection with our credit facility with SMBC.

As of September 30, 2016, we had \$130.4 million in cash and cash equivalents (including \$12.4 million of restricted cash), portfolio investments (at fair value) of \$2.2 billion, \$15.6 million of interest, dividends and fees receivable, \$210.0 million of SBA debentures payable (net of unamortized financing costs), \$516.3 million of borrowings outstanding under our credit facilities, \$404.6 million of

unsecured notes payable (net of unamortized financing costs), \$18.4 million of secured borrowings (at fair value) and unfunded commitments of \$215.7 million. As of September 30, 2016, included in restricted cash was \$12.4 million that was held at U.S. Bank, National Association in connection with our credit facility with SMBC.

Significant Capital Transactions

The following table reflects the distributions per share that our Board of Directors has declared, including shares issued under our DRIP, on our common stock since October 1, 2015:

Date Declared	Record Date	Payment Date	Amount per Share	Cash Distribution	DRIP Shares Issued (1)	DRIP Shares Value
August 4, 2015	October 15, 2015	October 30, 2015	\$ 0.06	\$ 8.4 million	106,185	\$ 0.6 million
August 4, 2015	November 16, 2015	November 30, 2015	0.06	8.4 million	91,335	0.6 million
November 30, 2015	December 15, 2015	December 30, 2015	0.06	8.4 million	99,673	0.6 million
November 30, 2015	January 15, 2016	January 28, 2016	0.06	8.4 million	113,905	0.7 million
November 30, 2015	February 12, 2016	February 26, 2016	0.06	8.4 million	123,342	0.6 million
February 8, 2016	March 15, 2016	March 31, 2016	0.06	8.6 million	86,806	0.4 million
February 8, 2016	April 15, 2016	April 29, 2016	0.06	8.2 million	112,569	0.6 million
February 8, 2016	May 13, 2016	May 31, 2016	0.06	8.4 million	76,432	0.4 million
May 5, 2016	June 15, 2016	June 30, 2016	0.06	8.2 million	108,629	0.5 million
May 5, 2016	July 15, 2016	July 29, 2016	0.06	8.2 million	100,268	0.6 million
May 5, 2016	August 15, 2016	August 31, 2016	0.06	8.3 million	59,026	0.4 million
August 3, 2016	September 15, 2016	September 30, 2016	0.06	8.3 million	65,170	0.4 million
August 3, 2016	October 14, 2016	October 31, 2016	0.06	8.2 million	81,391	0.4 million
August 3, 2016	November 15, 2016	November 30, 2016	0.06	8.2 million	80,962	0.4 million
October 18, 2016	December 15, 2016	December 30, 2016	0.06	7.7 million	70,316	0.4 million
October 18, 2016	January 13, 2017	January 31, 2017	0.06	8.0 million	73,940	0.4 million
October 18, 2016	February 15, 2017	February 28, 2017	0.06	8.0 million	86,120	0.4 million
February 6, 2017	March 15, 2017	March 31, 2017	0.02	2.7 million	27,891	0.1 million
February 6, 2017	June 15, 2017	June 30, 2017	0.02	2.7 million	20,502	0.1 million
February 6, 2017	September 15, 2017	September 29, 2017	0.125	17.0 million	118,992	0.7 million
August 7, 2017	December 15, 2017	December 29, 2017	0.125			

(1) Shares were purchased on the open market and distributed.

On November 30, 2015, our Board of Directors approved a common stock repurchase program authorizing us to repurchase up to \$100 million in the aggregate of the outstanding shares of our common stock through November 30, 2016. For the fiscal year ended September 30, 2016, we repurchased 7,004,139 shares at the weighted average price of \$5.34 per share, resulting in \$37.6 million of cash paid under the stock repurchase program.

On November 28, 2016, our Board of Directors approved a new common stock repurchase program authorizing us to repurchase up to \$12.5 million in the aggregate of our outstanding common stock through November 28, 2017. Common stock repurchases under the program were made in the open market. During the year ended September 30, 2017, we repurchased 2,298,247 shares of our common stock for \$12.5 million, including commissions, under the new common stock repurchase program. As of September 30, 2017, there is no availability under the new common stock repurchase program to repurchase additional common stock.

Indebtedness

See "Note 6. Borrowings" in the Consolidated Financial Statements for more details regarding our indebtedness and secured borrowings.

SBIC Subsidiaries

As of September 30, 2017, FSMP IV had no SBA-guaranteed debentures outstanding, and we had commenced actions to surrender the license for FSMP IV to the SBA. During the year ended September 30, 2017, FSMP IV repaid \$138.3 million of SBA-guaranteed

debentures. As of September 30, 2016, FSMP IV had \$75.0 million in regulatory capital and \$138.3 million in SBA-guaranteed debentures outstanding, which had a carrying value of \$136.6 million (net of unamortized financing costs) and a fair value of \$131.0 million.

As of September 30, 2017, FSMP V had no SBA-guaranteed debentures outstanding, and we had commenced actions to surrender the license for FSMP V to the SBA. During the year ended September 30, 2017, FSMP V repaid \$75.0 million of SBA-guaranteed debentures. As of September 30, 2016, FSMP V had \$37.5 million in regulatory capital and \$75.0 million in SBA-guaranteed debentures outstanding, which had a carrying value of \$73.4 million (net of unamortized financing costs) and a fair value of \$67.5 million.

For the years ended September 30, 2017, 2016 and 2015, we recorded aggregate interest expense of \$9.3 million, \$9.5 million and \$9.3 million, respectively, related to the SBA-guaranteed debentures of both SBIC subsidiaries.

ING Facility

As of September 30, 2017, the ING facility permitted up to \$525 million of borrowings, and borrowings under the facility bore interest at a rate equal to LIBOR (1-, 2-, 3- or 6-month, at our option) plus 2.25% per annum, with no LIBOR floor, assuming we maintain our current credit rating. As of September 30, 2017, the period during which the Company may make and reinvest borrowings under the facility expires on January 31, 2018 and the maturity date of the facility is August 6, 2018.

Each loan or letter of credit originated under the ING facility is subject to the satisfaction of certain conditions. We cannot be assured that we will be able to borrow funds under the ING facility at any particular time or at all.

The following table describes significant financial covenants, as of September 30, 2017, with which we must comply under the ING facility on a quarterly basis:

Financial Covenant	Description	Target Value	June 30, 2017 Reported Value (1)
Minimum shareholders' equity	Net assets shall not be less than the greater of (a) 40% of total assets and (b) \$825 million plus 50% of the aggregate net proceeds of all sales of equity interests after August 6, 2013	\$900 million	\$1,011 million
Asset coverage ratio	Asset coverage ratio shall not be less than 2.10:1	2.10:1	2.32:1
Interest coverage ratio	Interest coverage ratio shall not be less than 2.25:1	2.25:1	2.72:1
Minimum net worth	Net worth shall not be less than \$750 million	\$750 million	\$848 million

(1) As contractually required, we report financial covenants based on the last filed quarterly or annual report, in this case our Quarterly Report on Form 10-Q for the fiscal quarter ended June 30, 2017. We were also in compliance with all financial covenants under these credit facilities based on the financial information contained in this Annual Report Form 10-K.

As of September 30, 2017, we had \$226.5 million of borrowings outstanding under the ING facility, which had a fair value of \$226.5 million. Our borrowings under the ING facility bore interest at a weighted average interest rate of 3.191%, 2.781% and 2.557% for the years ended September 30, 2017, 2016 and 2015. For the years ended September 30, 2017, 2016 and 2015, we recorded interest expense of \$13.6 million, \$15.1 million and \$13.4 million, respectively, related to the ING facility.

Sumitomo Facility

As of September 30, 2017, borrowings under the Sumitomo facility bore interest at a rate of either (i) LIBOR (1-month) plus 2.00% per annum, with no LIBOR floor, if the borrowings under the Sumitomo facility are greater than 35% of the aggregate available borrowings under the Sumitomo facility or (ii) LIBOR (1-month) plus 2.25% per annum, if the borrowings under the Sumitomo facility are less than or equal to 35% of the aggregate available borrowings under the Sumitomo facility. As of September 30, 2017, the period during which we may make and reinvest borrowings under the facility expired on September 16, 2017, and the maturity date of the facility is the earlier of (a) August 6, 2018 and (b) the date on which the ING facility is repaid, refinanced or terminated. As of September 30, 2017, we have no remaining availability under the Sumitomo facility.

As of September 30, 2017, we had \$29.5 million of borrowings outstanding under the Sumitomo facility, which had a fair value of \$29.5 million. Our borrowings under the Sumitomo facility bore interest at a weighted average interest rate of 3.108%, 2.432% and 2.433% for the years ended September 30, 2017, 2016 and 2015. For the years ended S

2019 Notes

For the years ended September 30, 2017, 2016 and 2015, we recorded interest expense of \$13.3 million, \$13.3 million and \$13.4 million, respectively, related to the 2019 Notes. During the year ended September 30, 2017, 2016 and 2015, we did not repurchase any of the 2019 Notes in the open market.

As of September 30, 2017, there were \$250.0 million of 2019 Notes outstanding, which had a carrying value and fair value of \$248.4 million and \$250.6 million, respectively. As of September 30, 2016, there were \$250.0 million of 2019 Notes outstanding, which had a carrying value and fair value of \$247.3 million and \$256.9 million, respectively.

2024 Notes

For each of the years ended September 30, 2017, 2016 and 2015, we recorded interest expense of \$4.6 million related to the 2024 Notes. During the years ended September 30, 2017, 2016 and 2015, we did not repurchase any of the 2024 Notes in the open market.

As of September 30, 2017, there were \$75.0 million of 2024 Notes outstanding, which had a carrying value and fair value of \$73.5 million and \$76.0 million, respectively. As of September 30, 2016, there were \$75.0 million of 2024 Notes outstanding, which had a carrying value and fair value of \$73.3 million and \$76.7 million, respectively. As of September 30, 2017, the 2024 Notes were listed on the New York Stock Exchange under the trading symbol "FSCE." As of October 17, 2017, the 2024 Notes were listed on the New York Stock Exchange under the trading symbol "OSLE" with a par value of \$25.00 per note.

2028 Notes

For each of the years ended September 30, 2017, 2016 and 2015, we recorded interest expense of \$5.5 million related to the 2028 Notes. During the years ended September 30, 2017, 2016 and 2015, we did not repurchase any of the 2028 Notes in the open market.

As of September 30, 2017, there were \$84.2 million of 2028 Notes outstanding, which had a carrying value and fair value of \$84.2 million and \$87.5 million, respectively. As of September 30, 2016, there were \$86.3 million of 2028 Notes outstanding, which had a carrying value and fair value of \$84.0 and \$88.7 million, respectively. As of September 30, 2017, the 2028 Notes were listed on the NASDAQ Global Select Market under the trading symbol "FSCFL." As of October 17, 2017, the 2028 Notes were listed on the NASDAQ Global Select Market under the trading symbol "OCSLL" with a par value of \$25.00 per note.

Secured Borrowings

We follow the guidance in ASC Topic 860, *Transfers and Servicing* when accounting for loan participations and other partial loan sales. Such guidance requires a participation or other partial loan sale to meet the definition of a "participating interest," as defined in the guidance, in order for sale treatment to be allowed. Participations or other partial loan sales which do not meet the definition of a participating interest remain on our Consolidated Statements of Assets and Liabilities and the proceeds are recorded as a secured borrowing until the definition is met. Secured borrowings are carried at fair value to correspond with the related investments, which are carried at fair value.

As of September 30, 2017, secured borrowings at fair value totaled \$13.3 million and the fair value of the loan that is associated with these secured borrowings was \$40.9 million. These secured borrowings were the result of the completion of partial loan sales totaling \$22.8 million of a senior secured debt investment during the fiscal year ended September 30, 2014 that did not meet the definition of a participating interest. As a result, sale treatment was not allowed and these partial loan sales were treated as secured borrowings. During the year ended September 30, 2017, 2016 and 2015, there were \$5.4 million, \$2.9 million and \$62.8 million of net repayments on secured borrowings, respectively.

For the years ended September 30, 2017, 2016 and 2015, the secured borrowings bore interest at a weighted average interest rate of 8.08%, 7.26% and 4.80%, respectively. For the years ended September 30, 2017, 2016 and 2015, the Company recorded interest expense of \$1.2 million, \$1.5 million and \$1.7 million, respectively, related to the secured borrowings.

As of September 30, 2017, there were \$13.5 million of secured borrowings outstanding, which had a fair value of \$13.3 million. As of September 30, 2016, there were \$18.9 million of secured borrowings outstanding, which had a fair value of \$18.4 million.

Off-Balance Sheet Arrangements

We may be a party to financial instruments with off-balance sheet risk in the normal course of business to meet the financial needs of our portfolio companies. As of September 30, 2017, our only off-balance sheet arrangements consisted of \$118.1 million of unfunded commitments, which was comprised of \$107.3 million to provide debt financing to certain of our portfolio companies, \$1.3 million to provide equity financing to SLF JV I and \$9.5 million related to unfunded limited partnership interests. As of September 30, 2016, our only off-balance sheet arrangements consisted of \$215.7 million of unfunded commitments, which was comprised of \$191.7 million to provide debt financing to certain of our portfolio companies, \$1.4.1 million to provide debt and equity financing to SLF JV I and \$9.9

million related to unfunded limited partnership interests. Such commitments are subject to our portfolio companies' satisfaction of certain financial and nonfinancial covenants and may involve, to varying degrees, elements of credit risk in excess of the amount recognized in our Consolidated Statements of Assets and Liabilities.

A list of unfunded commitments by investment (consisting of revolvers, term loans with delayed draw components, SLF JV I subordinated notes and LLC interests, and limited partnership interests) as of September 30, 2017 and September 30, 2016 is shown in the table below:

	Septen	nber 30, 2017	September 30, 2016
Lift Brands Holdings, Inc.	\$	15,000	\$ 13,000
P2 Upstream Acquisition Co.		10,000	10,000
Valet Merger Sub, Inc.		9,326	5,596
Edge Fitness, LLC		8,353	8,353
InMotion Entertainment Group, LLC		7,544	6,856
BeyondTrust Software, Inc.		5,995	5,995
EOS Fitness Opco Holdings, LLC		5,000	5,000
Dominion Diagnostics, LLC (1)(2)		4,180	_
Impact Sales, LLC		3,234	—
Systems, Inc.		3,030	_
Thing5, LLC		3,000	5,000
WeddingWire, Inc.		3,000	3,000
Keypath Education, Inc.		3,000	—
Traffic Solutions Holdings, Inc.		2,998	2,682
Motion Recruitment Partners LLC		2,900	2,900
Pingora MSR Opportunity Fund I, LP (limited partnership interest)		2,760	2,054
Edmentum, Inc.(1)		2,664	2,664
OmniSYS Acquisition Corporation		2,500	2,500
Ping Identity Corporation		2,500	2,500
4 Over International, LLC		2,232	2,232
New IPT, Inc.		2,229	—
Refac Optical Group		2,080	6,400
SPC Partners VI, L.P. (limited partnership interest)		2,000	_
Ministry Brands, LLC		1,708	15,000
Sailpoint Technologies, Inc.		1,500	_
Metamorph US 3, LLC (1)		1,470	3,675
Senior Loan Fund JV 1, LLC		1,328	14,065
TransTrade Operators, Inc. (1)(3)		1,052	424
Webster Capital III, L.P. (limited partnership)		736	1,013
Riverside Fund V, LP (limited partnership interest)		539	853
Garretson Firm Resolution Group, Inc.		508	1,066
Sterling Capital Partners IV, L.P. (limited partnership interest)		490	485
Beecken Petty O'Keefe Fund IV, L.P. (limited partnership interest)		472	813
Tailwind Capital Partners II, L.P. (limited partnership interest)		391	1,005
Moelis Capital Partners Opportunity Fund I-B, L.P. (limited partnership interest)		365	476
RCP Direct II, LP (limited partnership interest)		364	654
Cenegenics, LLC (1)(3)		297	1,001
Riverside Fund IV, LP (limited partnership interest)		254	544
ACON Equity Partners III, LP (limited partnership interest)		239	204
RCP Direct, LP (limited partnership interest)		184	236
Bunker Hill Capital II (QP), LP (limited partnership interest)		183	190
Milestone Partners IV, LP (limited partnership interest)		180	261
SPC Partners V, L.P. (limited partnership interest)		159	602
Riverlake Equity Partners II, LP (limited partnership interest)		129	177
L Squared Capital Partners (limited partnership interest)			308
Legalzoom.com, Inc.		_	15,427
TigerText, Inc.			10,000
RP Crown Parent, LLC		_	9,414
TIBCO Software, Inc.			5,800
			5,000

Integrated Petroleum Technologies, Inc.	_	5,397
Trialcard Incorporated	_	4,900
Adventure Interactive, Corp. (2)	—	4,846
Baart Programs, Inc.	—	4,762
Discovery Practice Management, Inc.	—	3,958
OBHG Management Services, LLC	—	3,836
First American Payment Systems, LP	—	3,000
My Alarm Center, LLC	—	2,940
Eagle Hospital Physicians, Inc.	—	2,753
HealthDrive Corporation	—	2,534
Teaching Strategies, LLC	—	2,400
ExamSoft Worldwide, Inc.	—	2,000
Accruent, LLC	_	1,900
Total	\$ 118,073	\$ 215,651

(1) This investment was on cash or PIK non-accrual status as of September 30, 2017.
(2) This investment was on cash non-accrual status as of September 30, 2016.
(3) This portfolio company does not have the ability to draw on this unfunded commitment as of September 30, 2017.

Contractual Obligations

The following table reflects information pertaining to our debt outstanding under the SBA debentures, the ING facility, the Sumitomo facility, our 2019 Notes, our 2024 Notes, our 2028 Notes and our secured borrowings:

	Debt Outstanding as of September 30, 2016		Debt Outsta as of September		C	eighted average debt outstanding for the year ended September 30, 2017	Maximum debt outstanding for the year ended September 30, 2017		
SBA debentures	\$	213,300	\$	_	\$	159,201	\$	213,300	
ING facility		472,495		226,495		356,961		530,495	
Sumitomo facility		43,800		29,500		40,379		44,000	
2019 Notes		250,000		250,000		250,000		250,000	
2024 Notes		75,000		75,000		75,000		75,000	
2028 Notes		86,250		86,250		86,250		86,250	
Secured borrowings		18,929		13,489		14,581		18,929	
Total debt	\$ 1	,159,774	\$	680,734	\$	982,372			



The following table reflects our contractual obligations arising from the ING facility, the Sumitomo facility, our secured borrowings, our 2019 Notes, our 2024 Notes and our 2028 Notes:

	Payments due by period as of September 30, 2017									
Contractual Obligations		Total Less than 1 year 1-3 years			3-5 years		e than 5 years			
ING facility	\$	226,495	\$	226,495	\$	_	\$		\$	_
Interest due on ING facility		6,733		6,733				—		
Sumitomo facility		29,500		29,500		_		—		_
Interest due on Sumitomo facility		886		886		_		_		
Secured borrowings		13,489				13,489		—		
Interest due on secured borrowings		1,857		612		1,245		—		—
2019 Notes		250,000				250,000		—		_
Interest due on 2019 Notes		17,263		12,188		5,075		_		—
2024 Notes		75,000		_				—		75,000
Interest due on 2024 Notes		31,230		4,406		8,813		8,813		9,198
2028 Notes		86,250		_				—		86,250
Interest due on 2028 Notes		55,940		5,283		10,566		10,566		29,525
Total	\$	794,643	\$	286,103	\$	289,188	\$	19,379	\$	199,973

Regulated Investment Company Status and Distributions

We elected to be treated as a RIC under Subchapter M of the Code. As long as we continue to qualify as a RIC, we will not be subject to tax on our investment company taxable income (determined without regard to any deduction for dividends paid) or realized net capital gains, to the extent that such taxable income or gains is distributed, or deemed to be distributed as dividends, to stockholders on a timely basis.

Taxable income generally differs from net income for financial reporting purposes due to temporary and permanent differences in the recognition of income and expenses, and generally excludes net unrealized appreciation or depreciation. Distributions declared and paid by us in a taxable year may differ from taxable income for that taxable year as such distributions may include the distribution of taxable income derived from the prior taxable year carried forward into and distributed in the current taxable year. Distributions also may include returns of capital.

To maintain RIC tax treatment, we must, among other things, distribute dividends, with respect to each taxable year, of an amount at least equal to 90% of our investment company taxable income (i.e., our net ordinary income and our realized net short-term capital gains in excess of realized net long-term capital losses, if any), determined without regard to any deduction for dividends paid. As a RIC, we are also subject to a federal excise tax, based on distribution requirements of our taxable income on a calendar year basis. We anticipate timely distribution of our taxable income in accordance with tax rules. We did not incur a U.S. federal excise tax for calendar years 2015 and 2016 and do not expect to incur a U.S. federal excise tax for the calendar year 2017. We may incur a federal excise tax in future years.

We intend to distribute at least 90% of our annual taxable income (which includes our taxable interest and fee income) to our stockholders. The covenants contained in the ING facility may prohibit us from making distributions to our stockholders, and, as a result, could hinder our ability to satisfy the distribution requirement associated with our ability to be subject to tax as a RIC. Also, until we complete the surrender of our SBIC licenses to the SBA, distributions from our SBIC subsidiaries may be limited by the Small Business Investment Act and SBA regulations governing SBICs. In addition, we may retain for investment some or all of our net capital gains (i.e., realized net long-term capital gains in excess of realized net short-term capital losses) and treat such amounts as deemed distributions to our stockholders. If we do this, our stockholders will be treated as if they received actual distributions of the capital gains we retained and then reinvested the net after-tax proceeds in our common stock. Our stockholders also may be eligible to claim tax credits (or, in certain circumstances, tax refunds) equal to their allocable share of the tax we paid on the capital gains deemed distributed to them. To the extent our taxable earnings for a fiscal and taxable year fall below the total amount of our dividend distributions for that fiscal and taxable year, a portion of those distributions may be deemed a return of capital to our stockholders.

We may not be able to achieve operating results that will allow us to make distributions at a specific level or to increase the amount of these distributions from time to time. In addition, we may be limited in our ability to make distributions due to the asset coverage test for borrowings applicable to us as a business development company under the 1940 Act and due to provisions in our credit facilities and debt instruments. If we do not distribute a certain percentage of our taxable income annually, we will suffer adverse tax consequences,

including possible loss of our ability to be subject to tax as a RIC. We cannot assure stockholders that they will receive any distributions or distributions at a particular level.

A RIC may treat a distribution of its own stock as fulfilling its RIC distribution requirements if each stockholder elects to receive his or her entire distribution in either cash or stock of the RIC, subject to certain limitations regarding the aggregate amount of cash to be distributed to all stockholders. If these and certain other requirements are met, for U.S federal income tax purposes, the amount of the dividend paid in stock will be equal to the amount of cash that could have been received instead of stock. We have no current intention of paying dividends in shares of our stock in accordance with these guidelines.

We may generate qualified net interest income or qualified net short-term capital gains that may be exempt from U.S. withholding tax when distributed to foreign stockholders. A RIC is permitted to designate distributions of qualified net interest income and qualified short-term capital gains as exempt from U.S. withholding tax when paid to non-U.S. shareholders with proper documentation. The following table, which may be subject to change as we finalize our annual tax filings, lists the percentage of qualified net interest income and qualified short-term capital gains for the year ended September 30, 2017.

Year Ended	Qualified Net Interest Income	Qualified Short-Term Capital Gains
September 30, 2017	85.8%	—

Related Party Transactions

We have entered into the New Investment Advisory Agreement with our Investment Adviser and the New Administration Agreement with Oaktree Administrator, a wholly-owned subsidiary of the Investment Adviser. Mr. John B. Frank, an interested member of our Board of Directors, has an indirect pecuniary interest in our Investment Adviser. The Investment Adviser is a registered investment adviser under the Advisers Act that is partially and indirectly owned by OCG. See "Item 1. Business-The Investment Adviser" and "-New Investment Advisory Agreement."

Prior to October 17, 2017, we were externally managed and advised by our Former Adviser, and our administrator was our Former Administrator, a wholly-owned subsidiary of our Former Adviser. Messrs. Bernard D. Berman and Alexander C. Frank, each an interested member of our Board of Directors prior to October 17, 2017, had a direct or indirect pecuniary interest in our Former Adviser. See "Item 1. Business-Our Former Adviser and Administrator."

Recent Developments

On November 17, 2017, we entered into the Ninth Amendment, or the Ninth ING Amendment, that amends the documents governing the ING facility. The Ninth ING Amendment (a) decreased the minimum amount of shareholders' equity we are required to have under the documents governing the ING facility as of the last day of any fiscal quarter, starting with the quarter ending September 30, 2017, to \$700 million and (b) decreased the minimum amount of net worth that we are required to maintain at any time, starting with the quarter ending September 30, 2017, to \$650 million.

On November 24, 2017, Fifth Street Funding II, LLC, as the borrower under the Sumitomo Facility, repaid all outstanding borrowings thereunder, following which the Sumitomo facility was terminated. Obligations under the Sumitomo facility would have otherwise matured on the earlier of August 6, 2018 or the date on which the ING facility is repaid, refinanced or terminated.

Recently Issued Accounting Standards

See "Note 2. Significant Accounting Policies" in the Consolidated Financial Statements for a description of recent accounting pronouncements, including the expected dates of adoption and the anticipated impact on our Consolidated Financial Statements.

Item 7A. Quantitative and Qualitative Disclosures about Market Risk

We are subject to financial market risks, including changes in interest rates. Changes in interest rates may affect both our cost of funding and our interest income from portfolio investments, cash and cash equivalents and idle funds investments. Our risk management systems and procedures are designed to identify and analyze our risk, to set appropriate policies and limits and to continually monitor these risks and limits by means of reliable administrative and information systems and other policies and programs. Our investment income will be affected by changes in various interest rates, including LIBOR and prime rates, to the extent our debt investments include floating interest rates. In addition, our investments are carried at fair value as determined in good faith by our Board of Directors in accordance with the 1940 Act. Our valuation methodology utilizes discount rates in part in valuing our investments, and changes in those discount rates may have an impact on the valuation of our investments.

As of September 30, 2017, 83.6% of our debt investment portfolio (at fair value) and 81.9% of our debt investment portfolio (at cost) bore interest at floating rates. The composition of our floating rate debt investments by cash interest rate floor (excluding PIK) as of September 30, 2017 and September 30, 2016 was as follows:

	Septemb	er 30, 2017	September 30, 2016				
(\$ in thousands)	Fair Value	% of Floating Rate Portfolio	 Fair Value	% of Floating Rate Portfolio			
Under 1%	\$ 201,365	16.91%	\$ 271,484	16.98%			
1% to under 2%	989,575	83.09	1,324,121	82.83			
2% to under 3%	—	_	—	_			
3% and over	—	—	3,000	0.19			
Total	\$ 1,190,940	100.00%	\$ 1,598,605	100.00%			

Based on our Consolidated Statement of Assets and Liabilities as of September 30, 2017, the following table shows the approximate annualized increase (decrease) in components of net assets resulting from operations of hypothetical base rate changes in interest rates, assuming no changes in our investment and capital structure:

(\$ in thousands)

Basis point increase(1)	Interest Interest income expense		Net increase (decrease)
500	\$ 61,700	\$ (13,100)	\$ 48,600
400	50,300	(10,400)	39,900
300	39,000	(7,700)	31,300
200	27,600	(5,000)	22,600
100	16,200	(2,300)	13,900

(1) A decline in interest rates would not have a material impact on our Consolidated Financial Statements.

We regularly measure exposure to interest rate risk. We assess interest rate risk and manage our interest rate exposure on an ongoing basis by comparing our interest rate sensitive assets to our interest rate sensitive liabilities. Based on this review, we determine whether or not any hedging transactions are necessary to mitigate exposure to changes in interest rates. The following table shows a comparison of the interest rate base for our interest-bearing cash and outstanding investments, at principal, and our outstanding borrowings as of September 30, 2017 and September 30, 2016:

	September 30, 2017					September 30, 2016						
(\$ in thousands)	In	Interest Bearing Cash and Investments		Cash and		Cash and		Interest Bearing Cash and Borrowings Investments		Cash and		Borrowings
Money market rate	\$	59,913	\$	_	\$	130,362	\$	—				
Prime rate		1,061				12,344		_				
LIBOR												
30 day		42,165		255,993		42,087		516,295				
90 day		1,254,246		13,491		1,665,339		18,929				
Fixed rate		290,427		411,250		408,136		624,550				
Total	\$	1,647,812	\$	680,734	\$	2,258,268	\$	1,159,774				



Item 8. Consolidated Financial Statements and Supplementary Data

Index to Consolidated Financial Statements

Report of Independent Registered Public Accounting Firm	<u>83</u>
Consolidated Statements of Assets and Liabilities as of September 30, 2017 and 2016	<u>84</u>
Consolidated Statements of Operations for the Years Ended September 30, 2017, 2016 and 2015	<u>85</u>
Consolidated Statements of Changes in Net Assets for the Years Ended September 30, 2017, 2016 and 2015	<u>86</u>
Consolidated Statements of Cash Flows for the Years Ended September 30, 2017, 2016 and 2015	<u>87</u>
Consolidated Schedule of Investments as of September 30, 2017	<u>88</u>
Consolidated Schedule of Investments as of September 30, 2016	<u>101</u>
Notes to Consolidated Financial Statements	<u>116</u>

Report of Independent Registered Public Accounting Firm

To the Board of Directors and Shareholders of Oaktree Specialty Lending Corporation

In our opinion, the accompanying consolidated statement of assets and liabilities, including the consolidated schedule of investments and the related consolidated statements of operations, changes in net assets and cash flows present fairly, in all material respects, the financial position of Oaktree Specialty Lending Corporation (formerly known as Fifth Street Finance Corp.) and its subsidiaries as of September 30, 2017 and 2016, and the results of their operations, the changes in their net assets and their cash flows for each of the three years in the period ended September 30, 2017 in conformity with accounting principles generally accepted in the United States of America. In addition, in our opinion, the financial statement schedule listed in the accompanying index presents fairly, in all material respects, the information set forth therein when read in conjunction with the related consolidated financial statements. Also in our opinion, the Company did not maintain, in all material respects, effective internal control over financial reporting as of September 30, 2017, based on criteria established in Internal Control - Integrated Framework (2013) issued by the Committee of Sponsoring Organizations of the Treadway Commission (COSO) because a material weakness in internal control over financial reporting related to not designing or maintaining effective controls to internally communicate current accounting policies and procedures including the nature of supporting documentation required to validate certain portfolio company data existed as of that date. A material weakness is a deficiency, or a combination of deficiencies, in internal control over financial reporting, such that there is a reasonable possibility that a material misstatement of the annual or interim financial statements will not be prevented or detected on a timely basis. The material weakness referred to above is described in the accompanying Management's Report on Internal Control over Financial Reporting. We considered this material weakness in determining the nature, timing, and extent of audit tests applied in our audit of the 2017 consolidated financial statements and our opinion regarding the effectiveness of the Company's internal control over financial reporting does not affect our opinion on those consolidated financial statements. The Company's management is responsible for these financial statements and financial statement schedule, for maintaining effective internal control over financial reporting and for its assessment of the effectiveness of internal control over financial reporting included in management's report referred to above. Our responsibility is to express opinions on these financial statements, on the financial statement schedule, and on the Company's internal control over financial reporting based on our integrated audits. We conducted our audits in accordance with the standards of the Public Company Accounting Oversight Board (United States). Those standards require that we plan and perform the audits to obtain reasonable assurance about whether the financial statements are free of material misstatement and whether effective internal control over financial reporting was maintained in all material respects. Our audits of the financial statements included examining, on a test basis, evidence supporting the amounts and disclosures in the financial statements, assessing the accounting principles used and significant estimates made by management, and evaluating the overall financial statement presentation. Our audit of internal control over financial reporting included obtaining an understanding of internal control over financial reporting, assessing the risk that a material weakness exists, and testing and evaluating the design and operating effectiveness of internal control based on the assessed risk. Our audits also included performing such other procedures as we considered necessary in the circumstances. We believe that our audits, which included confirmation of securities as of September 30, 2017 by correspondence with the custodian, transfer agent and brokers, and the application of alternative auditing procedures where confirmation had not been received, provide a reasonable basis for our opinions.

A company's internal control over financial reporting is a process designed to provide reasonable assurance regarding the reliability of financial reporting and the preparation of financial statements for external purposes in accordance with generally accepted accounting principles. A company's internal control over financial reporting includes those policies and procedures that (i) pertain to the maintenance of records that, in reasonable detail, accurately and fairly reflect the transactions and dispositions of the assets of the company; (ii) provide reasonable assurance that transactions are recorded as necessary to permit preparation of financial statements in accordance with generally accepted accounting principles, and that receipts and expenditures of the company are being made only in accordance with authorizations of management and directors of the company; and (iii) provide reasonable assurance regarding prevention or timely detection of unauthorized acquisition, use, or disposition of the company's assets that could have a material effect on the financial statements.

Because of its inherent limitations, internal control over financial reporting may not prevent or detect misstatements. Also, projections of any evaluation of effectiveness to future periods are subject to the risk that controls may become inadequate because of changes in conditions, or that the degree of compliance with the policies or procedures may deteriorate.

/s/ PricewaterhouseCoopers LLP

New York, New York November 29, 2017

Oaktree Specialty Lending Corporation Consolidated Statements of Assets and Liabilities (in thousands, except per share amounts)

	Se	ptember 30, 2017	S	eptember 30, 2016
ASSETS				
Investments at fair value:				
Control investments (cost September 30, 2017: \$444,826; cost September 30, 2016: \$456,493)	\$	305,271	\$	388,267
Affiliate investments (cost September 30, 2017: \$33,743; cost September 30, 2016: \$34,955)		36,983		39,769
Non-control/Non-affiliate investments (cost September 30, 2017: \$1,279,096; cost September 30, 2016: \$1,792,410)		1,199,501		1,737,455
Total investments at fair value (cost September 30, 2017: \$1,757,665; cost September 30, 2016: \$2,283,858)		1,541,755		2,165,491
Cash and cash equivalents		53,018		117,923
Restricted cash		6,895		12,439
Interest, dividends and fees receivable		6,892		15,568
Due from portfolio companies		5,670		4,077
Receivables from unsettled transactions		—		5,346
Deferred financing costs		1,304		2,234
Insurance recoveries receivable		—		19,729
Other assets		514		478
Total assets	\$	1,616,048	\$	2,343,285
LIABILITIES AND NET ASSETS				
Liabilities:				
Accounts payable, accrued expenses and other liabilities	\$	2,417	\$	2,533
Base management fee and Part I incentive fee payable		6,750		15,958
Due to FSC CT		1,815		2,204
Interest payable		3,167		3,912
Amounts payable to syndication partners		1		754
Director fees payable		184		566
Payables from unsettled transactions		58,691		6,234
Legal settlements payable		_		19,500
Credit facilities payable		255,995		516,295
SBA debentures payable (net of \$3,289 of unamortized financing costs as of September 30, 2016)		_		210,011
Unsecured notes payable (net of \$4,737 and \$5,956 of unamortized financing costs as of September 30, 2017 and September 30, 2016, respectively)		406,115		404,630
Secured borrowings at fair value (proceeds September 30, 2017: \$13,489; proceeds September 30, 2016: \$18,929)		13,256		18,400
Total liabilities		748,391		1,200,997
Commitments and contingencies (Note 16)				
Net assets:				
Common stock, \$0.01 par value, 250,000 shares authorized; 140,961 shares issued and outstanding at September 30, 2017; 143,259 shares issued and outstanding at September 30, 2016		1,409		1,433
Additional paid-in-capital		1,579,278		1,591,467
Net unrealized depreciation on investments and secured borrowings		(215,677)		(117,838)
Net realized loss on investments and secured borrowings		(478,010)		(306,228)
Accumulated overdistributed net investment income		(19,343)		(26,546)
Total net assets (equivalent to \$6.16 and \$7.97 per common share at September 30, 2017 and September 30, 2016, respectively) (Note 12)		867,657		1,142,288
Total liabilities and net assets	\$	1,616,048	\$	2,343,285
See notes to Consolidated Financial Statements.				

Oaktree Specialty Lending Corporation Consolidated Statements of Operations (in thousands, except per share amounts)

		'ear ended ember 30, 2017		Year ended eptember 30, 2016		Year ended eptember 30, 2015
Interest income:						
Control investments	\$	14,230	\$	17,122	\$	15,541
Affiliate investments		3,939		4,110		4,338
Non-control/Non-affiliate investments		133,344		175,584		195,988
Interest on cash and cash equivalents		810		380		55
Total interest income		152,323		197,196		215,922
PIK interest income:						
Control investments		6,631		4,987		5,029
Affiliate investments		788		822		860
Non-control/Non-affiliate investments		3,674		8,219		7,500
Total PIK interest income		11,093		14,028		13,389
Fee income:						
Control investments		1,244		2,715		1,841
Affiliate investments		753		320		52
Non-control/Non-affiliate investments		8,510		19,643		20,371
Total fee income		10,507		22,678		22,264
Dividend and other income:		10,007		22,070		<i></i> ,204
Control investments		3,954		9,175		10 574
		-				12,574
Non-control/Non-affiliate investments		87		4,795		1,326
Total dividend and other income		4,041		13,970		13,900
Total investment income		177,964		247,872		265,475
Expenses:						
Base management fee		31,369		41,483		51,615
Part I incentive fee		10,713		22,091		28,575
Professional fees		5,703		15,232		4,079
Board of Directors fees		872		966		722
Interest expense		49,935		54,621		56,654
Administrator expense		2,217		1,891		3,090
General and administrative expenses		5,999		5,128		6,346
Loss on legal settlements		3		19,500		_
Total expenses		106,811		160,912		151,081
Base management fee waived		(240)		(338)		(546)
Insurance recoveries		(1,259)		(19,429)		_
Net expenses		105,312		141,145		150,535
Net investment income		72,652		106,727		114,940
Unrealized appreciation (depreciation) on investments:						
Control investments		(71,329)		(53,599)		(21,874)
Affiliate investments		(1,574)		845		962
Non-control/Non-affiliate investments		(24,640)		4,830		(50,762)
Net unrealized depreciation on investments		(97,543)		(47,924)		(71,674)
Net unrealized (appreciation) depreciation on secured borrowings		(296)		(76)		658
Realized gain (loss) on investments and secured borrowings:		(100)		(70)		
Control investments		(59,722)		(9,318)		(4,516)
Affiliate investments		(33,722)		(3,510)		(4,510)
Non-control/Non-affiliate investments		(112,060)		-		
Net realized loss on investments and secured borrowings		· , ,		(115,968)		(24,085)
Net realized loss of investments and secured borrowings Net increase (decrease) in net assets resulting from operations	¢	(171,782)	¢	(125,283)	¢	(28,529)
	\$	(196,969)	\$	(66,556)	\$	15,395
Net investment income per common share — basic	\$	0.51	\$	0.72	\$	0.75
Earnings (loss) per common share — basic	\$	(1.39)	\$, ,	\$	0.10
Weighted average common shares outstanding — basic		141,438		147,422		153,164
Net investment income per common share — diluted	\$	0.51	\$	0.71	\$	0.75
Earnings (loss) per common share — diluted (Note 5)	\$	(1.39)	\$	(0.45)	\$	0.10
Weighted average common shares outstanding — diluted		141,438		151,339		160,954
Distributions per common share	\$	0.465	\$	0.72	\$	0.79

Oaktree Specialty Lending Corporation Consolidated Statements of Changes in Net Assets (in thousands, except per share amounts)

	Year ended eptember 30, 2017	s	Year ended September 30, 2016	Year ended eptember 30, 2015
Operations:				
Net investment income	\$ 72,652	\$	106,727	\$ 114,940
Net unrealized depreciation on investments	(97,543)		(47,924)	(71,674)
Net unrealized (appreciation) depreciation on secured borrowings	(296)		(76)	658
Net realized loss on investments and secured borrowings	(171,782)		(125,283)	(28,529)
Net increase (decrease) in net assets resulting from operations	(196,969)		(66,556)	15,395
Stockholder transactions:				
Contributions from stockholders (Note 11)	287		—	_
Distributions to stockholders	(65,449)		(99,419)	(120,647)
Tax return of capital	—		(7,239)	_
Net decrease in net assets from stockholder transactions	(65,162)		(106,658)	 (120,647)
Capital share transactions:				
Issuance of common stock, net	—		—	(94)
Issuance of common stock under dividend reinvestment plan	2,924		6,398	5,953
Repurchases of treasury stock	—		—	(2,538)
Repurchases of common stock under stock repurchase program	(12,500)		(37,592)	(17,497)
Repurchases of common stock under dividend reinvestment program	(2,924)		(6,398)	(5,953)
Net decrease in net assets from capital share transactions	(12,500)		(37,592)	(20,129)
Total decrease in net assets	(274,631)		(210,806)	 (125,381)
Net assets at beginning of period	1,142,288		1,353,094	1,478,475
Net assets at end of period	\$ 867,657	\$	1,142,288	\$ 1,353,094
Net asset value per common share	\$ 6.16	\$	7.97	\$ 9.00
Common shares outstanding at end of period	 140,961		143,259	 150,263

Oaktree Specialty Lending Corporation Consolidated Statements of Cash Flows (in thousands)

		Year ended eptember 30, 2017		Year ended September 30, 2016		Year ended September 30, 2015
Operating activities:	<i>•</i>	(100.000)	¢	(00 == 0)	¢	15 005
Net increase (decrease) in net assets resulting from operations Adjustments to reconcile net increase (decrease) in net assets resulting from operations to net cash provided by operating activities:	\$	(196,969)	\$	(66,556)	\$	15,395
Net unrealized depreciation on investments		97,543		47,924		71,674
Net unrealized appreciation (depreciation) on secured borrowings		296		76		(658)
Net realized loss on investments and secured borrowings		171,782		125,283		28,529
PIK interest income		(11,093)		(14,028)		(13,389)
Recognition of fee income		(10,507)		(22,678)		(22,264)
Accretion of original issue discount on investments		(11,474)		(4,248)		(7,328)
Accretion of original issue discount on unsecured notes payable		266		266		443
Amortization of deferred financing costs		6,082		4,975		5,117
Changes in operating assets and liabilities:		0,002		4,975		5,117
Fee income received		10 221		20.995		D1 E00
(Increase) decrease in restricted cash		10,321		20,885		21,588
(Increase) decrease in interest, dividends and fees receivable		5,544		(7,332)		17,208
		8,676		1,280		(1,104)
(Increase) decrease in due from portfolio companies		(1,593)		(1,436)		20,309
(Increase) decrease in receivables from unsettled transactions		5,346		(178)		(418)
(Increase) decrease in insurance recoveries receivable		19,729		(19,729)		
Increase in other assets		(36)		(347)		(131)
Increase (decrease) in accounts payable, accrued expenses and other liabilities		(116)		(2,413)		1,038
Decrease in base management fee and Part I incentive fee payable		(9,208)		(573)		(5,150)
Increase (decrease) in due to FSC CT		(389)		(761)		501
Decrease in interest payable		(745)		(388)		(1,497)
Increase in payables from unsettled transactions		52,457		2,586		3,648
Increase (decrease) in director fees payable		(382)		506		60
Increase (decrease) in legal settlements payable		(19,500)		19,500		—
Decrease in amounts payable to syndication partners		(753)		(562)		(2,501)
Purchases of investments and net revolver activity		(568,270)		(735,544)		(1,419,801)
Principal payments received on investments (scheduled payments)		29,447		30,321		29,169
Principal payments received on investments (payoffs)		818,959		543,950		653,522
PIK interest income received in cash		4,307		2,076		2,397
Proceeds from the sale of investments		92,721		241,902		749,835
Net cash provided by operating activities		492,441		164,757		146,192
Financing activities:						
Contributions received in cash		287				_
Distributions paid in cash		(62,525)		(100,260)		(114,694)
Repayments under SBA debentures		(213,300)		(100,200)		(114,004)
Borrowings under credit facilities		219,082		695,000		818,400
Repayments of borrowings under credit facilities						
		(479,382)		(606,000)		(708,500)
Repurchases of treasury stock		(= 440)		(2.050)		(2,538)
Repayments of secured borrowings		(5,440)		(2,858)		(62,836)
Repayments of unsecured convertible notes		_		(115,000)		_
Repurchases of common stock under stock repurchase program		(12,500)		(37,592)		(17,497)
Repurchases of common stock under dividend reinvestment plan		(2,924)		(6,398)		(5,953)
Deferred financing costs paid		(644)		(403)		(834)
Offering costs paid		_		_		(94)
Net cash used by financing activities		(557,346)		(185,211)		(94,546)
Net increase (decrease) in cash and cash equivalents		(64,905)		(20,454)		51,646
Cash and cash equivalents, beginning of period		117,923		138,377		86,731
Cash and cash equivalents, end of period	\$	53,018	\$	117,923	\$	138,377
Supplemental information:						
Cash paid for interest	\$	44,332	\$	49,768	\$	52,706
Non-cash operating activities:						
Purchases of investments from restructurings	\$	(165,759)	\$	(78,834)	\$	_
	•	((-,)	-	

Proceeds from investment restructurings	\$	165,759	\$ 78,834	\$ —
Non-cash financing activities:				
Issuance of shares of common stock under dividend reinvestment plan	\$	2,924	\$ 6,398	\$ 5,953
See notes to Consolidated Financial Statem	ients.			

	Cash Interest Rate			_	
Portfolio Company/Type of Investment (1)(2)(5)(9)(14) Control Investments (3)(15)	<u>(13)</u>	<u>Industry</u>	<u>Principal (8)</u>	<u>Cost</u>	<u>Fair Value</u>
Traffic Solutions Holdings, Inc.		Construction and engineering			
First Lien Term Loan, LIBOR+7% (1% floor) cash 2% PIK due 4/1/2021 (13)	8.34%	Construction and engineering	\$ 36,567 \$	\$ 36,539	\$ 36,568
First Lien Revolver, LIBOR+6% (1% floor) cash due 4/1/2021 (13)	7.34%		1,250	1,247	1,250
LC Facility, 6% cash due 4/1/2021	1.0.170		4,752	4,748	4,752
746,114 Series A Preferred Units, 10%			.,. =_	20,029	7,700
746,114 Shares of Common Stock				5,316	_
			_	67,879	50,270
TransTrade Operators, Inc.		Air freight & logistics			
First Lien Term Loan, 5% cash due 12/31/2017		0 0	15,973	15,574	1,810
First Lien Revolver, 8% cash due 12/31/2017			7,757	7,757	_
596.67 Series A Common Units				_	_
4,000 Series A Preferred Units in TransTrade Holdings LLC				4,000	_
5,200,000 Series B Preferred Units in TransTrade Holdings LLC				5,200	_
			-	32,531	1,810
First Star Speir Aviation Limited (11)(16)		Airlines			
First Lien Term Loan, 9% cash due 12/15/2020			41,395	34,542	41,395
100% equity interest (6)				8,500	3,926
			-	43,042	45,321
First Star Bermuda Aviation Limited (11)(16)		Airlines		- / -	-,-
First Lien Term Loan, 9% cash 3% PIK due 8/19/2018			11,868	11,868	11,868
100% equity interest (6)			,	2,693	2,323
			-	14,561	14,191
Eagle Hospital Physicians, LLC		Healthcare services		,	_ ,
Earn-out (19)				7,851	4,986
			-	7,851	4,986
Senior Loan Fund JV I, LLC (11)(17)(18)		Multi-sector holdings		,	
Class A Mezzanine Secured Deferrable Floating Rate Notes due 2036 in SLF	6.000/	5	101.020	101.020	101.020
Repack Issuer 2016 LLC (13) Class B Mezzanine Secured Deferrable Fixed Rate Notes, 15% PIK due 2036 in	6.88%		101,030	101,030	101,030
SLF Repack Issuer 2016 LLC			27,641	27,641	27,641
87.5% LLC equity interest (6)			_	16,172	5,525
A				144,843	134,196
Ameritox Ltd.		Healthcare services			
First Lien Term Loan, LIBOR+5% (1% floor) cash 3% PIK due 4/11/2021 (13)	6.33%		38,338	37,539	4,445
14,090,126.4 Class A Preferred Units in Ameritox Holdings II, LLC				14,090	—
1,602,260.83 Class B Preferred Units in Ameritox Holdings II, LLC				1,602	_
4,930.03 Class A Units in Ameritox Holdings II, LLC			_	29,049	
				82,280	4,445
New IPT, Inc.		Oil & gas equipment services			
First Lien Term Loan, LIBOR+5% (1% floor) cash due 3/17/2021 (13)	6.33%		4,107	4,107	4,107
Second Lien Term Loan, LIBOR+5.1% (1% floor) cash due 9/17/2021 (13)	6.43%		2,504	2,504	2,504
First Lien Revolver, LIBOR+5% (1% floor) cash due 3/17/2021 (13)	6.33%		1,009	1,009	1,009
50.087 Class A Common Units in New IPT Holdings, LLC			<u> </u>		736
AdVantuus Internetius Cours				7,620	8,356
AdVenture Interactive, Corp.		Advertising			
9,073 shares of common stock				13,611	13,818
Kaunath Education Ing. (20)				13,611	13,818
Keypath Education, Inc. (20)		Advertising			
First Lien Term Loan, LIBOR+7% (1% floor) cash due 4/3/2022 (13)	8.33%		19,960	19,960	19,960
First Lien Revolver, LIBOR+7% (1% floor) cash due 4/3/2022 (13)	8.33%		_	_	_
9,073 Class A Units in FS AVI Holdco, LLC			_	10,648	7,918
				30,608	27,878
Total Control Investments (35.2% of net assets)			<u>!</u>	\$ 444,826	\$ 305,271

	Cash Interest Rate						
Portfolio Company/Type of Investment (1)(2)(5)(9)(14)	<u>(13)</u>	<u>Industry</u>	<u>P</u> 1	<u>rincipal (8)</u>	<u>Cost</u>	<u>]</u>	Fair Value
Affiliate Investments (4)							
Caregiver Services, Inc.		Healthcare services					
Second Lien Term Loan, 10% cash 2% PIK due 6/30/2019			\$	9,719	\$ 9,719	\$	9,665
1,080,399 Shares of Series A Preferred Stock, 10%					 1,080		2,534
AmDath/DeDath Heldings Inc					10,799		12,199
AmBath/ReBath Holdings, Inc. First Lien Term Loan B, 12.5% cash 2.5% PIK due 8/31/2018		Home improvement retail					
4,668,788 Shares of Preferred Stock				22,955	22,944		22,957
4,000,700 Shares of Freiened Stock					 		1,827
Total Affiliate Investments (4.3% of net assets)					 22,944	-	24,784
Total Annuale Investments (4.5 % of net asses)					\$ 33,743	\$	36,983
Non-Control/Non-Affiliate Investments (7)							
Cenegenics, LLC							
First Lien Term Loan, 9.75% cash 2% PIK due 9/30/2019		Healthcare services					
First Lien Revolver, 15% cash due 9/30/2019				28,600	\$ 27,737	\$	15,811
452,914.87 Common Units in Cenegenics, LLC				2,203	2,203		1,218
345,380.141 Preferred Units in Cenegenics, LLC					598		—
545,500,141 Freched Onto In Cenegenes, EEC					 300		
Riverlake Equity Partners II, LP					30,838		17,029
1.92% limited partnership interest (11)		Multi-sector holdings					
1.52.70 mineed paraletismp interest (11)					 870		625
Riverside Fund IV, LP					870		625
0.34% limited partnership interest (11)		Multi-sector holdings					
					 219		397
Bunker Hill Capital II (QP), L.P.					219		397
0.51% limited partnership interest (11)		Multi-sector holdings			00.0		4.050
					 826		1,056
Maverick Healthcare Group, LLC (21)		II bli			826		1,056
First Lien Term Loan A, LIBOR+7.5% cash (1.75% floor) cash due 4/30/2017		Healthcare equipment					
(13)	9.25%			16,309	16,204		14,209
First Lien Term Loan B, LIBOR+11% cash (1.75% floor) cash due 4/30/2017 (13)	12.75%			41,739	39,110		14,531
CapEx Line, LIBOR+7.75% (1.75% floor) cash due 4/30/2017 (13)	9.50%			1,272	1,261		1,124
First Lien Revolver, PRIME+6.5% cash due 4/30/2017 (13)	10.75%			55	40		55
					 56,615		29,919
Refac Optical Group		Specialty stores					
First Lien Term Loan A, LIBOR+8% cash due 9/30/2018 (13)	9.23%			4,027	3,997		4,027
First Lien Term Loan B, LIBOR+9% cash, 1.75% PIK due 9/30/2018 (13)	10.23%			34,621	34,533		34,275
First Lien Term Loan C, 12.5% cash due 9/30/2018				3,416	3,416		3,314
First Lien Revolver, LIBOR+8% cash due 9/30/2018 (13)	9.23%			3,520	3,516		3,520
1,550.9435 Shares of Common Stock in Refac Holdings, Inc.					1		_
550.9435 Shares of Series A-2 Preferred Stock in Refac Holdings, Inc., 10%					305		—
1,000 Shares of Series A Preferred Stock Units in Refac Holdings, Inc., 10%					999		397
					46,767		45,533
Baird Capital Partners V, LP		Multi-sector holdings					
0.4% limited partnership interest (11)					 994		601
					994		601
Milestone Partners IV, L.P.		Multi-sector holdings					
0.82% limited partnership interest (11)					 948		1,527
					948		1,527

	Cash Interest Rate				
Portfolio Company/Type of Investment (1)(2)(5)(9)(14) RCPDirect, L.P.	<u>(13)</u>	<u>Industry</u>	<u>Principal (8)</u>	<u>Cost</u>	<u>Fair Value</u>
0.9% limited partnership interest (11)		Multi-sector holdings			
0.5% minice participant increase (11)				\$ 354	\$ 559
Riverside Fund V, L.P.				354	559
0.48% limited partnership interest (11)		Multi-sector holdings		4.450	1 405
				1,452	1,405
ACON Equity Partners III, LP		Multi-sector holdings		1,452	1,405
0.13% limited partnership interest (11)		Multi-sector holdings		785	962
				785	962
BMC Acquisition, Inc.		Other diversified financial services		700	002
500 Series A Preferred Shares				500	763
50,000 Common Shares (6)				1	67
				501	830
Edmentum, Inc.		Education services			
Unsecured Senior PIK Note, 8.5% PIK due 6/9/2020			\$ 2,434	2,434	1,922
Unsecured Junior PIK Note, 10% PIK due 6/9/2020			11,304	10,227	379
Unsecured Revolver, 5% cash due 6/9/2020				_	_
126,127.80 Class A Common Units				126	—
				12,787	2,301
I Drive Safely, LLC		Education services			
125,079 Class A Common Units of IDS Investments, LLC				1,000	_
				1,000	_
Yeti Acquisition, LLC		Leisure products			
3,000,000 Common Stock Units of Yeti Holdings, Inc.					5,900
				-	5,900
Vitalyst Holdings, Inc.		IT consulting & other services			
675 Series A Preferred Units of PCH Support Holdings, Inc., 10%				675	511
7,500 Class A Common Stock Units of PCH Support Holdings, Inc.				75	
				750	511
Beecken Petty O'Keefe Fund IV, L.P.		Multi-sector holdings			
0.5% limited partnership interest (11)				1,014	1,310
Companyahanging Dharmagy Sourcions LLC				1,014	1,310
Comprehensive Pharmacy Services LLC 20,000 Common Shares in MCP CPS Group Holdings, Inc.		Pharmaceuticals			
20,000 Common Shares in MCF CFS Group Holdings, inc.				2,000	2,776
Garretson Firm Resolution Group, Inc.				2,000	2,776
•		Diversified support services			
First Lien Revolver, PRIME+5.5% cash due 5/22/2020 (13) 4,950,000 Preferred Units in GRG Holdings, LP, 8%	9.75%		25	25	25
50,000 Common Units in GRG Holdings, LP				495	198
				5	
Teaching Strategies, LLC				525	223
Second Lien Term Loan, LIBOR+9.5% (1% floor) cash due 8/27/2023		Education services			
(13)	10.83%		33,500	33,500	33,964
				33,500	33,964

Portfolio Company/Type of Investment (1)(2)(5)(9)(14) (13) Industry Principal (8) Cost Feat Dominion Diagnostics, LLC Healthcare services 19,866 \$ 19,856 \$ 19,856 \$ 19,856 \$ 19,856 \$ 19,856 \$ 19,856 \$ 19,856 \$ 19,856 \$ 19,856 \$ 19,856 \$ 19,856 \$ 19,757 \$ 19,757 \$ 19,757 \$ 19,770 \$ 19,770 \$ 19,770 \$ 19,770 \$ 19,770 \$ 19,770	8,534 44,592 53,126 1,297 1,297 1,157 1,157
First Lien Term Loan, LIBOR+5% (1% floor) cash due 4/8/2019 (13) 6.30% 49,414 37,574 First Lien Revolver, LIBOR+5% (1% floor) cash due 4/8/2019 (13) 6.30% — — Sterling Capital Partners IV, L.P. 55,199 55,199 5 Sterling Capital Partners IV, L.P. Multi-sector holdings 1,770 1 0.2% limited partnership interest (11) 1,770 1,770 1 Advanced Pain Management Healthcare services 1,770 2 First Lien Term Loan, LIBOR+8.5% (1.25% floor) cash due 2/26/2018 (13) 9,75% 24,000 23,409 2 TravelClick, Inc. Internet software & services 2 2 2 2 Second Lien Term Loan, LIBOR+7.75% (1% floor) cash due 11/6/2021 (13) 8.99% 2,697 2,475 2 Paragera MSB Ownertwitte Fund LA LIB Internet software & services 2 2 2 2	44,592
First Lien Revolver, LIBOR+5% (1% floor) cash due 4/8/2019 (13) 6.30% — Sterling Capital Partners IV, L.P. Multi-sector holdings 0.2% limited partnership interest (11) 1,770 Advanced Pain Management 1,770 First Lien Term Loan, LIBOR+8.5% (1.25% floor) cash due 2/26/2018 (13) 9.75% 24,000 23,409 TravelClick, Inc. Internet software & services 23,409 24,475 Second Lien Term Loan, LIBOR+7.75% (1% floor) cash due 11/6/2021 (13) 8.99% 2,697 2,475 Second Lien Term Loan, LIBOR+7.75% (1% floor) cash due 11/6/2021 (13) 8.99% 2,697 2,475	
Internet of the definition of the definitio	
Sterling Capital Partners IV, L.P. Multi-sector holdings 0.2% limited partnership interest (11) 1,770 0.2% limited partnership interest (11) 1,770 Image: Capital Partnership interest (12) 1,770 Image: Capital Partnership interest (12,25% floor) cash due 2/26/2018 (13) 9,75% Image: Capital Partnership interest (12,25% floor) cash due 2/26/2018 (13) 9,75% Image: Capital Partnership interest (12,25% floor) cash due 2/26/2018 (13) 9,75% Image: Capital Partnership interest (12,25% floor) cash due 1/26/2018 (13) 9,75% Image: Capital Partnership interest (11,25% floor) cash due 1/6/2021 (13) 8,99% 2,697 2,475 Second Lien Term Loan, LIBOR+7.75% (1% floor) cash due 1/6/2021 (13) 8,99% 2,697 2,475 2,475 Image: Capital Partnership Image: Capit	1,297 1,297 1,157
0.2% limited partnership interest (11) 1,770 1,770 1,770 Advanced Pain Management Healthcare services First Lien Term Loan, LIBOR+8.5% (1.25% floor) cash due 2/26/2018 (13) 9.75% 24,000 23,409 Comparison 23,409 23,409 23,409 23,409 First Lien Term Loan, LIBOR+7.75% (1% floor) cash due 11/6/2021 (13) 8.99% 2,697 2,475 Second Lien Term Loan, LIBOR+7.75% (1% floor) cash due 11/6/2021 (13) 8.99% 2,697 2,475 Second Lien Term Loan, LIBOR+7.75% (1% floor) cash due 11/6/2021 (13) 8.99% 2,697 2,475 Bingarga MSB Opportunity: Fund LA LB Encore MSB Opportunity: Fund LA LB Encore MSB Opportunity: Fund LA LB	1,297 1,157
Image: Second Lien Term Loan, LIBOR+7.75% (1% floor) cash due 11/6/2021 (13) 9.75% 24,000 23,409 Second Lien Term Loan, LIBOR+7.75% (1% floor) cash due 11/6/2021 (13) 8.99% 2,697 2,475 Second Lien Term Loan, LIBOR+7.75% (1% floor) cash due 11/6/2021 (13) 8.99% 2,697 2,475	1,297 1,157
Advanced Pain Management Healthcare services First Lien Term Loan, LIBOR+8.5% (1.25% floor) cash due 2/26/2018 (13) 9.75% 24,000 23,409 9.75% 23,409 23,409 23,409 7 TravelClick, Inc. 23,409 Second Lien Term Loan, LIBOR+7.75% (1% floor) cash due 11/6/2021 (13) 8.99% 2,697 2,475 Second Lien Term Loan, LIBOR+7.75% (1% floor) cash due 11/6/2021 (13) 8.99% 2,697 2,475	1,157
First Lien Term Loan, LIBOR+8.5% (1.25% floor) cash due 2/26/2018 (13) 9.75% 24,000 23,409 TravelClick, Inc. Internet software & services Second Lien Term Loan, LIBOR+7.75% (1% floor) cash due 11/6/2021 (13) 8.99% 2,697 2,475 Dirgare MSP Oppertunity Fund LA LP	
Second Lien Term Loan, LIBOR+7.75% (1% floor) cash due 11/6/2021 (13) 8.99% 2,697 2,475 Birgare MSP Opportunity Fund LA LP	
TravelClick, Inc. Internet software & services Second Lien Term Loan, LIBOR+7.75% (1% floor) cash due 11/6/2021 (13) 8.99% 2,697 2,475 Bingara MSP Opportunity Fund LA LP	1,157
Second Lien Term Loan, LIBOR+7.75% (1% floor) cash due 11/6/2021 (13) 8.99% 2,697 2,475 Bingara MSB Onnectunity Fund LA LB	
2,037 2,475	
Bingers MSD Opportunity Fund I A I D	2,710
Pingora MSR Opportunity Fund I-A. LP	2,710
This wortgage finance	
1.86% limited partnership interest (11) 7,240	6,129
7,240	6,129
Credit Infonet, Inc. Data processing & outsourced services	
Subordinated Term Loan, 12.25% cash 0.75% PIK due 10/26/2020 13,940 13,940	13,941
13,940	13,941
HealthEdge Software, Inc. Application software	
482,453 Series A-3 Preferred Stock Warrants (exercise price \$1.450918) expiration date 9/30/2023 213	768
213	768
InMotion Entertainment Group, LLC Consumer electronics	
First Lien Term Loan A, LIBOR+7.75% (1.25% floor) cash due 10/1/2018 (13) 9.09% 12,259 12,223	12,259
First Lien Term Loan B, LIBOR+7.75% (1.25% floor) cash due 10/1/2018 (13) 9.09% 5,344 5,265	5,344
First Lien Revolver, LIBOR+6.25% cash due 10/1/2018 (13) 6.25% 3,904 3,897	3,904
CapEx Line, LIBOR+7.75% (1.25% floor) cash due 10/1/2018 (13) 9.09% 797 789	797
1,000,000 Class A Units in InMotion Entertainment Holdings, LLC 1,000	1,761
23,174	24,065
Thing5, LLC Data processing & outsourced services	
First Lien Term Loan, LIBOR+7.5% (1% floor) cash 2% PIK due 10/11/2020	40.000
First Lien Term Loan, LIBOR+7.5% (1% floor) cash 2% PIK due 10/11/2020 8.83% 47,530 47,530 First Lien Term Loan, LIBOR+7.5% (1% floor) cash 2% PIK due 10/11/2020 8.83% 47,530 47,530	40,900
First Lien Term Loan, LIBOR+7.5% (1% floor) cash 2% PIK due 10/11/2020 8.83% 47,530 47,530 (12)(13) 8.83% 1,000 1,000 First Lien Revolver, LIBOR+7.5% (1% floor) cash due 10/11/2020 (13) 8.83% 1,000	40,900 1,000
First Lien Term Loan, LIBOR+7.5% (1% floor) cash 2% PIK due 10/11/2020 8.83% 47,530 47,530 First Lien Revolver, LIBOR+7.5% (1% floor) cash due 10/11/2020 (13) 8.83% 1,000 1,000 2,000,000 Units in T5 Investment Vehicle, LLC 2,000 2,000 2,000	1,000
First Lien Term Loan, LIBOR+7.5% (1% floor) cash 2% PIK due 10/11/2020 8.83% 47,530 47,530 First Lien Revolver, LIBOR+7.5% (1% floor) cash due 10/11/2020 (13) 8.83% 1,000 1,000 2,000,000 Units in T5 Investment Vehicle, LLC 2,000 50,530 50,530	
First Lien Term Loan, LIBOR+7.5% (1% floor) cash 2% PIK due 10/11/2020 8.83% 47,530 47,530 First Lien Revolver, LIBOR+7.5% (1% floor) cash due 10/11/2020 (13) 8.83% 1,000 1,000 2,000,000 Units in T5 Investment Vehicle, LLC 2,000 2,000 50,530 Industrial machinery	1,000 41,900
First Lien Term Loan, LIBOR+7.5% (1% floor) cash 2% PIK due 10/11/2020 (13) 8.83% 47,530 47,530 First Lien Revolver, LIBOR+7.5% (1% floor) cash due 10/11/2020 (13) 8.83% 1,000 1,000 2,000,000 Units in T5 Investment Vehicle, LLC 2,000 2,000 50,530 Kason Corporation Mezzanine Term Loan, 11.5% cash 1.75% PIK due 10/28/2019 6,006 6,006	1,000
First Lien Term Loan, LIBOR+7.5% (1% floor) cash 2% PIK due 10/11/2020 8.83% 47,530 47,530 First Lien Revolver, LIBOR+7.5% (1% floor) cash due 10/11/2020 (13) 8.83% 1,000 1,000 2,000,000 Units in T5 Investment Vehicle, LLC 2,000 2,000 2,000 Industrial machinery Mezzanine Term Loan, 11.5% cash 1.75% PIK due 10/28/2019 6,006 6,006 498.6 Class A Preferred Units in Kason Investment, LLC, 8% 499 499	1,000 41,900
First Lien Term Loan, LIBOR+7.5% (1% floor) cash 2% PIK due 10/11/2020 (13) 8.83% 47,530 47,530 First Lien Revolver, LIBOR+7.5% (1% floor) cash due 10/11/2020 (13) 8.83% 1,000 1,000 2,000,000 Units in T5 Investment Vehicle, LLC 2,000 2,000 1,000 Kason Corporation 50,530 Mezzanine Term Loan, 11.5% cash 1.75% PIK due 10/28/2019 6,006 6,006 498.6 Class A Preferred Units in Kason Investment, LLC, 8% 499 499 5,540 Class A Common Units in Kason Investment, LLC 55 55	1,000 41,900 5,850 569
First Lien Term Loan, LIBOR+7.5% (1% floor) cash 2% PIK due 10/11/2020 (13) 8.83% 47,530 47,530 First Lien Revolver, LIBOR+7.5% (1% floor) cash due 10/11/2020 (13) 8.83% 1,000 1,000 2,000,000 Units in T5 Investment Vehicle, LLC 2,000 2,000 1,000 Kason Corporation Industrial machinery 50,530 Mezzanine Term Loan, 11.5% cash 1.75% PIK due 10/28/2019 6,006 6,006 498.6 Class A Preferred Units in Kason Investment, LLC, 8% 499 499 5,540 Class A Common Units in Kason Investment, LLC 55 55 SPC Bartnerer V L B 55 55	1,000
First Lien Term Loan, LIBOR+7.5% (1% floor) cash 2% PIK due 10/11/2020 (13) 8.83% 47,530 47,530 First Lien Revolver, LIBOR+7.5% (1% floor) cash due 10/11/2020 (13) 8.83% 1,000 1,000 2,000,000 Units in T5 Investment Vehicle, LLC 2,000 2,000 1,000 1,000 Kason Corporation Industrial machinery 50,530 50,530 50,530 Mezzanine Term Loan, 11.5% cash 1.75% PIK due 10/28/2019 6,006 6,006 499 5,540 Class A Preferred Units in Kason Investment, LLC, 8% 499 55 55 55 Inclustrial machinery 55 55 55 55 55 55 55	1,000 41,900 5,850 569

Portfolio Company/Type of Investment (1)(2)(5)(9)(14)	<u>Cash Interest Rate</u> (<u>13)</u>	Industry	<u>Principal</u>	<u>(8)</u>	<u>Cost</u>	<u>Fair Value</u>
P2 Upstream Acquisition Co.		Application software				
First Lien Revolver, LIBOR+4% (1% floor) cash due 11/1/2018 (10)(13)	5.33%			\$	—	\$ (238)
					_	(238)
OmniSYS Acquisition Corporation		Diversified support services				
First Lien Term Loan, LIBOR+7.5% (1% floor) cash due 11/21/2018 (13)	8.83%		\$ 5,5	500	5,495	5,468
First Lien Revolver, LIBOR+7.5% (1% floor) cash due 11/21/2018 (10)(13)	8.83%				_	(15)
100,000 Common Units in OSYS Holdings, LLC					1,000	903
					6,495	 6,356
Moelis Capital Partners Opportunity Fund I-B, LP		Multi-sector holdings				
1.0% limited partnership interest (11)					1,045	1,457
					1,045	1,457
Aden & Anais Merger Sub, Inc.		Apparel, accessories & luxury goods				
51,645 Common Units in Aden & Anais Holdings, Inc.					5,165	1,241
					5,165	 1,241
Lift Brands, Inc.		Leisure facilities				
First Lien Term Loan, LIBOR+7.5% (1% floor) cash due 12/23/2019 (13)	8.83%		21,3	871	21,358	21,370
First Lien Revolver, LIBOR+7.5% (1% floor) cash due 12/23/2019 (10)(13)	8.83%		,		(3)	(1)
2,000,000 Class A Common Units in Snap Investments, LLC					2,004	2,922
				_	23,359	 24,291
Tailwind Capital Partners II, L.P.		Multi-sector holdings			-5,555	_ ,_01
0.3% limited partnership interest (11)		han sector holdings			1,583	1,956
					1,583	 1,956
Long's Drugs Incorporated		Pharmaceuticals			1,505	1,000
Second Lien Term Loan, LIBOR+11.25% cash due 2/19/2022 (13)	12.49%	Thanhaccuticais	26,9	000	26,909	27,447
50 Series A Preferred Shares in Long's Drugs Incorporated	12.4570		20,3	109	813	1,267
				_	27,722	 28,714
Conviva Inc.		Application coftware			21,122	20,714
417,851 Series D Preferred Stock Warrants (exercise price \$1.1966) expiration		Application software				
date 2/28/2021					105	 169
					105	169
OnCourse Learning Corporation		Education services				
264,312 Class A Units in CIP OCL Investments, LLC					2,726	 1,988
					2,726	1,988
ShareThis, Inc.		Internet software & services				
345,452 Series C Preferred Stock Warrants (exercise price \$3.0395) expiration date 3/4/2024					367	 8
					367	 8
Aptean, Inc.		Internet software & services				
Second Lien Term Loan, LIBOR+9.5% (1% floor) cash due 12/20/2023 (13)	10.84%		5,9	000	5,821	5,952
					5,821	 5,952
ExamSoft Worldwide, Inc.		Internet software & services				
180,707 Class C Units in ExamSoft Investor LLC					181	135
					181	 135

Portfolio Company/Type of Investment (1)(2)(5)(9)(14)	<u>Cash Interest Rate</u> (<u>13)</u>	Industry	<u>Principal (8)</u>	<u>Cost</u>	<u>Fair Value</u>
DigiCert, Inc.		Internet software & services			
Second Lien Term Loan, LIBOR+9% (1% floor) cash due 10/21/2022 (13)	10.24%		\$ 61,500	\$ 60,980	\$ 61,500
				60,980	61,500
RCPDirect II, LP		Multi-sector holdings			
0.4% limited partnership interest (11)				617	719
				617	719
Integral Development Corporation		Other diversified financial services			
First Lien Term Loan, LIBOR+9.5% (1% floor) cash due 7/10/2019 (13)	10.80%		11,500	11,466	10,815
1,078,284 Common Stock Warrants (exercise price \$0.9274) expiration date 7/10/2024				113	
				11,579	10,815
Loftware, Inc.		Internet software & services			
Mezzanine Term Loan, 11% cash 1% PIK due 7/18/2020			6,198	6,198	6,198
300,000 Class A Common Units in RPLF Holdings, LLC				300	220
				6,498	6,418
Webster Capital III, L.P.		Multi-sector holdings			
0.754% limited partnership interest (11)				1,020	1,296
				1,020	1,296
L Squared Capital Partners LLC		Multi-sector holdings			
2% limited partnership interest (11)				2,660	2,660
				2,660	2,660
BeyondTrust Software, Inc.		Application software			
First Lien Term Loan, LIBOR+7% (1% floor) cash due 9/25/2019 (13)	8.33%		26,677	26,174	26,676
First Lien Revolver, LIBOR+7% (1% floor) cash due 9/25/2019 (10)(13)	8.33%			(54)	_
4,500,000 Class A membership interests in BeyondTrust Holdings LLC				4,500	5,660
				30,620	32,336
GOBP Holdings Inc.		Food retail			
Second Lien Term Loan, LIBOR+8.25% (1% floor) cash due 10/21/2022 (13)	9.58%		4,214	4,176	4,251
				4,176	4,251
Kellermeyer Bergensons Services, LLC		Diversified support services			
Second Lien Term Loan, LIBOR+8.50% (1% floor) cash due 4/29/2022 (13)	9.81%		6,105	5,907	5,983
				5,907	5,983
Dodge Data & Analytics LLC		Data processing & outsourced services			
First Lien Term Loan, LIBOR+8.75% (1% floor) cash due 10/31/2019 (13)	10.13%		7,348	7,348	6,881
500,000 Class A Common Units in Skyline Data, News and Analytics LLC				500	202
				7,848	7,083
Metamorph US 3, LLC		Internet software & services			
First Lien Term Loan, LIBOR+5.5% (1% floor) cash 2% PIK due 12/1/2020	6.74%		9,969	0 550	2 016
(13) First Lien Revolver, LIBOR+6.5% (1% floor) cash due 12/1/2020 (10)(13)	7.74%			9,550	3,816
	/./4%		2,205	2,203	(74)
				11,753	3,742

See notes to Consolidated Financial Statements.

<u>Portfolio Company/Type of Investment (1)(2)(5)(9)(14)</u> Schulman Associates Institutional Board Review, Inc.	<u>Cash Interest Rate</u> (<u>13)</u>	<u>Industry</u> Research & consulting services	<u>Principal (8)</u>		<u>Cost</u>	<u>Fair Value</u>
Second Lien Term Loan, LIBOR+8% (1% floor) cash due 6/3/2021 (13)	9.30%		\$ 17,0	00 \$	17,000	\$ 17,000
					17,000	17,000
Janrain, Inc.		Internet software & services				
218,008 Common Stock Warrants (exercise price \$1.3761) expiration date 12/5/2024					45	_
					45	_
TigerText, Inc.		Internet software & services				
299,110 Series B Preferred Stock Warrants (exercise price \$1.3373) expiration					60	100
date 12/8/2024					60 60	409 409
Survey Sampling International, LLC		Research & consulting services			00	409
Second Lien Term Loan, LIBOR+9% (1% floor) cash due 12/16/2021 (13)	10.27%	Research & consulting services	18,7	00	18,475	18,513
	10.2770		10,7		18,475	18,513
PSC Industrial Holdings Corp.		Diversified support services			10,475	10,515
Second Lien Term Loan, LIBOR+8.25% (1% floor) cash due 12/3/2021 (13)	9.49%	Diversified support services	7,0	00	6,839	7,000
	511570		.,.		6,839	7,000
EOS Fitness Opco Holdings, LLC		Leisure facilities			-,	.,
First Lien Term Loan, LIBOR+8.75% (0.75% floor) cash due 12/30/2019 (13)	9.99%		3,6	75	3,675	3,711
First Lien Revolver, LIBOR+8.75% (0.75% floor) cash due 12/30/2019 (13)	9.99%		- , -			50
487.5 Class A Preferred Units, 12%					488	678
12,500 Class B Common Units					13	463
					4,176	4,902
Motion Recruitment Partners LLC		Human resources & employment services				
First Lien Revolver, LIBOR+6% (1% floor) cash due 2/13/2020 (10)(13)	7.24%				(6)	_
					(6)	_
WeddingWire, Inc.		Internet software & services				
First Lien Term Loan, LIBOR+8.5% (1% floor) cash due 2/20/2020 (13)	9.84%		25,7	81	25,781	25,911
First Lien Revolver, LIBOR+8.5% (1% floor) cash due 2/20/2020 (13)	9.84%				_	15
483,645 Common Shares of WeddingWire, Inc.					1,200	1,607
					26,981	27,533
xMatters, Inc.		Internet software & services				
600,000 Common Stock Warrants (exercise price \$0.593333) expiration date 2/26/2025					709	368
					709	368
Edge Fitness, LLC		Leisure facilities				
Delayed Draw Term Loan, LIBOR+7.75% (1% floor) cash due 6/30/2020 (13)	9.05%		3,3	98	3,398	3,397
			5,0		3,398	3,397
Golden State Medical Supply, Inc.		Pharmaceuticals			-,	-,
Mezzanine Term Loan, 10% cash 2.5% PIK due 4/24/2021			15,0	01	15,001	14,835
					15,001	14,835
AirStrip Technologies, Inc.		Internet software & services				
22,858.71 Series C-1 Preferred Stock Warrants (exercise price \$34.99757) expiration date 5/11/2025					90	
Capitation tale 5/11/2025				_	<u> </u>	
					90	—

Access Medical Acquisition, Inc. g 151 9 970 52000 Shares of Class A Common Stock in CMG Holding Company, LLC (0) Internet services 1510 970 QuorumLabs, Inc. Internet software & services $\frac{3}{750}$ $\frac{3}{750}$ $\frac{3}{750}$ $2,272,930$ Common Stock Warrants (exercises price \$0,0001 exprivation date Internet software & services 3750 $\frac{3}{750}$ $\frac{3}{750}$ Posidon Merger Sub, Inc. Advertising Internet software Services $29,101$ $30,300$ $29,101$ $30,300$ Scond Lien Term Loan, LIBOR +8,5% (1% floor) cash due \$9/25023 (13) $9,81\%$ $6,24\%$ $50,661$ $50,661$ $50,660$	Portfolio Company/Type of Investment (1)(2)(5)(9)(14)	<u>Cash Interest Rate</u> (<u>13)</u>	<u>Industry</u>	Principal	(<u>8)</u>	<u>Cost</u>	<u>Fair Value</u>
Index Index <th< th=""><th>Access Medical Acquisition, Inc.</th><th></th><th>Healthcare services</th><th></th><th></th><th></th><th></th></th<>	Access Medical Acquisition, Inc.		Healthcare services				
QuorumLabs, Inc. Internet software & services 375 $ 2,727,939$ Common Stock Warrants (exercise price \$0.0001) expiration date 375 $ 7/8/2025$ 375 $-$ Descion Merger Sub, Inc. S $30,000$ 29,101 $30,300$ Second Lien Term Loan, LIBOR+8.5% (1% floor) cash due 8/15/2023 (13) 9.81% S $30,000$ 29,101 $30,300$ Valet Merger Sub, Inc. 29,101 $30,300$ 29,101 $30,300$ First Lien Term Loan, LIBOR+7% (1% floor) cash due 9/24/2021 (13) 8.24% $50,661$ $50,016$ $50,660$ First Lien Term Loan, LIBOR+7% (1% floor) cash due 9/24/2021 (10) (13) 8.24% $-$ (115) $-$ First Lien Revolver, LIBOR+7% (1% floor) cash due 9/24/2021 (10) (13) 8.24% $-$ (115) $-$	450,000 Shares of Class A Common Stock in CMG Holding Company, LLC (6)				9	5 151	\$ 970
2,727,939 Common Stock Warrants (exercise price \$0.0001) expiration date 375 — 7/8/2025 375 — 375 — 375 — 375 — 375 — 375 — 375 — Advertising 30,000 29,101 30,30					_	151	970
7/8/2025 375 — 7/8/2025 375 — Advertising Second Lien Term Loan, LIBOR+8.5% (1% floor) cash due 8/15/2023 (13) 9.81% \$ 30,000 29,101 30,300 Cecond Lien Term Loan, LIBOR+8.5% (1% floor) cash due 9/24/2021 (13) 9.81% \$ 30,000 29,101 30,300 Cecond Lien Term Loan, LIBOR+7% (1% floor) cash due 9/24/2021 (13) 8.24% S0,661 50,661 50,660 First Lien Term Loan, LIBOR+7% (1% floor) cash due 9/24/2021 (13) 8.24% — — (115) — First Lien Revolver, LIBOR+7% (1% floor) cash due 9/24/2021 (10)(13) 8.24% — — (115) — First Lien Revolver, LIBOR+7% (1% floor) cash due 9/24/2021 (10)(13) 8.24% — — (115) — First Lien Revolver, LIBOR+7% (1% floor) cash due 9/24/2021 (10)(13) 8.24% — — (115) — First Lien Revolver, LIBOR+7% (1% floor) cash due 9/24/2021 (10) 8.24% — — (115) — First Lien Revolver, LIBOR +7% (1% floor) cash due 9/24/2021 (10) — — <	QuorumLabs, Inc.		Internet software & services				
Advertising Second Lien Term Loan, LIBOR+8.5% (1% floor) cash due 8/15/2023 (13) 9.81% \$ 30,000 29,101 30,300 C 29,101 30,300 30,300 Vate Merger Sub, Inc. Environmental & facilities services 5 50,661 50,666 First Lien Term Loan, LIBOR+7% (1% floor) cash due 9/24/2021 (13) 8.24% 50,661 50,016 50,660 First Lien Revolver, LIBOR+7% (1% floor) cash due 9/24/2021 (10)(13) 8.24% - (115) - First Lien Revolver, LIBOR+7% (1% floor) cash due 9/24/2021 (10)(13) 8.24% - 49,901 50,660						375	
Adventising Statistical definition of the service						375	_
Solution	Poseidon Merger Sub, Inc.		Advertising				
Valet Merger Sub, Inc. Environmental & facilities services First Lien Term Loan, LIBOR+7% (1% floor) cash due 9/24/2021 (13) 8.24% 50,661 50,016 50,660 First Lien Revolver, LIBOR+7% (1% floor) cash due 9/24/2021 (10)(13) 8.24%	Second Lien Term Loan, LIBOR+8.5% (1% floor) cash due 8/15/2023 (13)	9.81%		\$ 30,	000	29,101	30,300
First Lien Revolver, LIBOR+7% (1% floor) cash due 9/24/2021 (10)(13) 8.24% 50,661 50,016 50,660 First Lien Revolver, LIBOR+7% (1% floor) cash due 9/24/2021 (10)(13) 8.24% — (115) — 49,901 50,660						29,101	30,300
First Lien Revolver, LIBOR+7% (1% floor) cash due 9/24/2021 (10)(13) 8.24% — (115) — 49,901 50,660	Valet Merger Sub, Inc.		Environmental & facilities services				
<u>6.24%</u> <u>(115)</u> <u>–</u> 49,901 50,660	First Lien Term Loan, LIBOR+7% (1% floor) cash due 9/24/2021 (13)	8.24%		50,	561	50,016	50,660
	First Lien Revolver, LIBOR+7% (1% floor) cash due 9/24/2021 (10)(13)	8.24%			_	(115)	_
					_	49,901	50,660
Argon Medical Devices, Inc. Healthcare equipment	Argon Medical Devices, Inc.		Healthcare equipment				
Second Lien Term Loan, LIBOR+9.5% (1% floor) cash due 6/23/2022 (13) 10.74% 43,000 43,000 43,000 43,002	Second Lien Term Loan, LIBOR+9.5% (1% floor) cash due 6/23/2022 (13)	10.74%		43,	000	43,000	43,002
43,000 43,002					_	43,000	43,002
Lytx, Inc. Research & consulting services	Lytx, Inc.		Research & consulting services				
3,500 Class A Units in Lytx Holdings, LLC 2,478 2,459	3,500 Class A Units in Lytx Holdings, LLC					2,478	2,459
3,500 Class B Units in Lytx Holdings, LLC 559	3,500 Class B Units in Lytx Holdings, LLC					_	559
2,478 3,018					_	2,478	3,018
Onvoy, LLC Integrated telecommunication services	Onvoy, LLC						
Second Lien Term Loan, LIBOR+10.5% (1% floor) cash due 2/10/2025 (13) 11.83% 16,750 16,750 16,750 16,704	Second Lien Term Loan, LIBOR+10.5% (1% floor) cash due 2/10/2025 (13)	11.83%		16,	750	16,750	16,704
19,666.67 Class A Units in GTCR Onvoy Holdings, LLC 1,967 2,088	19,666.67 Class A Units in GTCR Onvoy Holdings, LLC					1,967	2,088
13,664.73 Series 3 Class B Units in GTCR Onvoy Holdings, LLC	13,664.73 Series 3 Class B Units in GTCR Onvoy Holdings, LLC					_	_
18,717 18,792						18,717	18,792
4 Over International, LLC Commercial printing	4 Over International, LLC		Commercial printing				
First Lien Term Loan, LIBOR+6% (1% floor) cash due 6/7/2022 (13) 7.24% 6,045 6,001 6,045	First Lien Term Loan, LIBOR+6% (1% floor) cash due 6/7/2022 (13)	7.24%		6,)45	6,001	6,045
First Lien Revolver, LIBOR+6% (1% floor) cash due 6/7/2021 (10)(13) 7.24% (17) -	First Lien Revolver, LIBOR+6% (1% floor) cash due 6/7/2021 (10)(13)	7.24%				(17)	_
5,984 6,045						5,984	6,045
Ping Identity Corporation Internet software & services	Ping Identity Corporation		Internet software & services				
First Lien Term Loan, LIBOR+9.25% (1% floor) cash due 6/30/2021 (13) 10.49% 42,500 41,557 43,176	First Lien Term Loan, LIBOR+9.25% (1% floor) cash due 6/30/2021 (13)	10.49%		42,	500	41,557	43,176
First Lien Revolver, LIBOR+9.25% (1% floor) cash due 6/30/2021 (10)(13) 10.49% (55) 40	First Lien Revolver, LIBOR+9.25% (1% floor) cash due 6/30/2021 (10)(13)	10.49%				(55)	40
41,502 43,216					_	41,502	43,216
Ancile Solutions, Inc. Internet software & services	Ancile Solutions, Inc.		Internet software & services				
First Lien Term Loan, LIBOR+7% (1% floor) cash due 6/30/2021 (13) 8.33% 10,330 10,104 10,248		8.33%		10,	330	10,104	10,248
10,104 10,248					_	10,104	10,248

Ministry Brands, LLC Intermet software 8 services First Lien Term Loan, LIBOR+5% (1% floor) cash due 12/2022 (13) 6,24% \$ 3,891 \$ \$ 3,891 \$ \$ 3,891 \$ \$ 3,891 \$
First Lien Delayed Draw Term Loan, LIBOR+5% (1% floor) cash due 0.24% 5 5.051 3 5.051 5.051 5.051 5.051 5.051 5.051 5.051 5.051 5.051 5.051 5.051 5.051 5.051 5.051 5.051 5.051 5.051 5.051
12/2/2022 (13) 6.24% 1,352 1,352 Second Lien Term Loan, LIBOR+9.25% (1% floor) cash due 6/2/023 (13) 10.49% 7,056 6,964 7,056 Second Lien Delayed Draw Term Loan, LIBOR+9.25% (1% floor) cash due 12/2/2022 (10)(13) 6.24% - (9) - First Lien Revolver LIBOR+5% (1% floor) cash due 12/2/2022 (10)(13) 6.24% - (9) - Salipoint Technologies, Inc. Application software 14,066 14,243 Salipoint Technologies, Inc. Application software (22) - First Lien Term Loan, LIBOR+7% (1% floor) cash due 8/16/2021 (10) 8.33% 20,870 20,529 20,870 California Pizza Kitchen, Inc. Restaurants 20,507 20,870
Second Lien Delayed Draw Term Loan, LIBOR+9.25% (1% floor) cash due 10.49% 1,944 1,918 1,944 6/2/2023 (13) 10.49% 1,944 1,918 1,944 First Lien Revolver LIBOR+5% (1% floor) cash due 12/2/2022 (10)(13) 6.24%
6/2/2023 (13) 10.4% 1,944 1,918 1,944 First Lien Revolver LIBOR+5% (1% floor) cash due 12/2/2022 (10)(13) 6.24% — (9) — 14,066 14,243 Salpoint Technologies, Inc. Application software IIIIII PARA 20,870 20,529 20,870 First Lien Term Loan, LIBOR+7% (1% floor) cash due 8/16/2021 (13) 8.33% 20,870 20,507 20,870 California Pizza Kitchen, Inc. Restaurants IIIIIIIIIIIIIIIIIIIIIIIIIIIIIIIIIIII
Image: Control of the state of the stat
Sailpoint Technologies, Inc. Application software First Lien Term Loan, LIBOR+7% (1% floor) cash due 8/16/2021 (13) 8.33% 20,870 20,529 20,870 First Lien Revolver, LIBOR+7% (1% floor) cash due 8/16/2021 (10)(13) 8.33% (22) — Zol,507 20,507 20,870 20,870 California Pizza Kitchen, Inc. Restaurants 20,970 4,910 4,917 First Lien Term Loan, LIBOR+6% (1% floor) cash due 8/23/2022 (13) 7.24% 4,950 4,910 4,917 Aptos, Inc. Data processing & outsourced services 4,910 4,917 4,910 4,917 First Lien Term Loan B, LIBOR+6.75% (1% floor) cash due 9/1/2022 (13) 8.08% 5,445 5,354 5,391 First Lien Term Loan B, LIBOR+6.75% (1% floor) cash due 9/1/2022 (13) 8.08% 5,445 5,354 5,391
First Lien Term Loan, LIBOR+7% (1% floor) cash due 8/16/2021 (13) 8.33% 20,870 20,529 20,870 First Lien Revolver, LIBOR+7% (1% floor) cash due 8/16/2021 (10)(13) 8.33% (22) — 20,507 20,870 California Pizza Kitchen, Inc. Restaurants 20,870 First Lien Term Loan, LIBOR+6% (1% floor) cash due 8/23/2022 (13) 7.24% 4,950 4,910 4,917 Aptos, Inc. Data processing & outsourced services 10 4,917 4,910 4,917 First Lien Term Loan B, LIBOR+6.75% (1% floor) cash due 9/1/2022 (13) 8.08% 5,445 5,354 5,391 Source Lien Term Loan B, LIBOR+6.75% (1% floor) cash due 9/1/2022 (13) 8.08% 5,445 5,354 5,391
First Lien Revolver, LIBOR+7% (1% floor) cash due 8/16/2021 (10)(13) 8.33% (22) 20,507 20,870 California Pizza Kitchen, Inc. Restaurants First Lien Term Loan, LIBOR+6% (1% floor) cash due 8/23/2022 (13) 7.24% 4,950 4,910 4,917 Aptos, Inc. Data processing & outsourced services 1 4,910 4,917 First Lien Term Loan B, LIBOR+6.75% (1% floor) cash due 9/1/2022 (13) 8.08% 5,445 5,354 5,391 State Term Loan B, LIBOR+6.75% (1% floor) cash due 9/1/2022 (13) 8.08% 5,445 5,354 5,391
20,507 20,870 California Pizza Kitchen, Inc. Restaurants First Lien Term Loan, LIBOR+6% (1% floor) cash due 8/23/2022 (13) 7.24% 4,950 4,910 4,917 Aptos, Inc. Data processing & outsourced services Data processing & outsourced services 5,354 5,391 First Lien Term Loan B, LIBOR+6.75% (1% floor) cash due 9/1/2022 (13) 8.08% 5,445 5,354 5,391
California Pizza Kitchen, Inc. Restaurants First Lien Term Loan, LIBOR+6% (1% floor) cash due 8/23/2022 (13) 7.24% 4,950 4,910 4,917 Aptos, Inc. Data processing & outsourced services 5,354 5,391 First Lien Term Loan B, LIBOR+6.75% (1% floor) cash due 9/1/2022 (13) 8.08% 5,445 5,354 5,391 Source Control Con
First Lien Term Loan, LIBOR+6% (1% floor) cash due 8/23/2022 (13) 7.24% 4,950 4,910 4,917 Aptos, Inc. Data processing & outsourced services 5,354 5,391 First Lien Term Loan B, LIBOR+6.75% (1% floor) cash due 9/1/2022 (13) 8.08% 5,445 5,354 5,391 5,354 5,351 5,354 5,391
Aptos, Inc. Data processing & outsourced services 4,910 4,917 First Lien Term Loan B, LIBOR+6.75% (1% floor) cash due 9/1/2022 (13) 8.08% 5,445 5,354 5,391 5,354 5,354 5,354 5,391 5,391
Aptos, Inc. Data processing & outsourced services First Lien Term Loan B, LIBOR+6.75% (1% floor) cash due 9/1/2022 (13) 8.08% 5,445 5,354 5,391 5,354 5,354 5,354 5,354 5,391
First Lien Term Loan B, LIBOR+6.75% (1% floor) cash due 9/1/2022 (13) 8.08% 5,445 5,354 5,391 5,354 5,354 5,391 5,354 5,391
5,354 5,391
SPC Partners VI, L.P. Multi-sector holdings
0.39% limited partnership interest (11) — — —
Impact Sales, LLC Advertising
First Lien Term Loan, LIBOR+7% (1% floor) cash due 12/30/2021 (13) 8.30% 11,166 10,955 11,145
Delayed Draw Term Loan, LIBOR+7% (1% floor) cash due 12/30/2021 (13) 8.30% 513 443 506
11,398 11,651
DFT Intermediate LLC Specialized finance
First Lien Term Revolver, LIBOR+5.5% (1% floor) cash due 3/1/2022 (13) 6.74% 3,300 3,224 3,278
3,224 3,278
Systems, Inc. Industrial machinery
First Lien Term Loan, LIBOR+5.25% (1% floor) cash due 3/3/2022 (13) 6.57% 8,668 8,553 8,625
First Lien Revolver, LIBOR+5.25% (1% floor) cash due 3/3/2022 (10)(13) 6.57% (40) (40)
8,513 8,585
TerSera Therapeutics, LLC Pharmaceuticals
Second Lien Term Loan, LIBOR+9.25% (1% floor) cash due 3/30/2024 (13) 10.58% 15,000 14,586 14,629
668,879 Common Units of TerSera Holdings LLC 1,500 1,816
16,086 16,445
Integrated telecommunication Cablevision Systems Corp. services
Fixed Rate Bond 10.875% cash due 10/15/2025 (22) 5,897 7,077 7,298
7,077 7,298

See notes to Consolidated Financial Statements.

<u>rtfolio Company/Type of Investment (1)(2)(5)(9)(14)</u>	<u>Cash Interest Rate</u> (<u>13)</u>	Industry	Princi	<u>pal (8)</u>	<u>Cost</u>	Fa	ir Value
erraform Power Operating		Multi-utilities					
xed Rate Bond 6.375% cash due 2/1/2023 (11)(22)			\$	6,000	\$ 6,201	\$	6,255
					6,201		6,255
C2 Holdings Inc.		Multi-sector holdings					
xed Rate Bond 11% cash due 12/1/2019 (11)(22)				10,500	 10,666		10,631
					10,666		10,631
atural Resource Partners LP		Precious metals & minerals					
xed Rate Bond 10.5% cash due 3/15/2022 (11)(22)				7,000	 7,459		7,464
		Integrated telecommunication			7,459		7,464
rgin Media		services					
xed Rate Bond 5.5% cash due 8/15/2026 (11)(22)				2,000	2,038		2,108
xed Rate Bond 5.25% cash due 1/15/2026 (11)(22)				3,000	 3,009		3,161
					5,047		5,269
ientific Games International, Inc.		Casinos & gaming					
rst Lien Term Loan B4, LIBOR+3.25% cash due 8/14/2024 (13)(22)	4.58%			11,368	 11,313		11,402
					11,313		11,402
SHCO, LLC		Specialty stores					
rst Lien Term Loan, LIBOR+5% (1% floor) cash due 12/15/2023 (13)	6.24%			12,000	 11,762		11,335
					11,762		11,335
lient CRGT Inc.		IT consulting & other services					
rst Lien Term Loan, LIBOR+5.75% (1% floor) cash due 2/28/2022 (13)	6.99%			3,440	 3,377		3,416
					3,377		3,416
J's Wholesale Club, Inc.	1 000/	Hypermarkets & super centers					
rst Lien Term Loan, LIBOR+3.75% (1% floor) cash due 1/26/2024 (13)(22)	4.99%			11,970	 11,979		11,504
Deserver to La c		Cosinos 9. goming			11,979		11,504
veri Payments Inc. rst Lien Term Loan, LIBOR+4.5% (1% floor) cash due 5/9/2024 (13)(22)	5.74%	Casinos & gaming		11,970	11,996		12,093
131 Lien remit Loan, LIBOR + 4.5% (1% 1001) (as in the 5/5/2024 (13)(22))	3.7470			11,970	 11,990		12,093 12,093
SF9 Atlantis Holdings, LLC		Computer & electronics retail			11,550		12,055
rst Lien Term Loan, LIBOR+6% (1% floor) cash due 5/1/2023 (13)	7.24%	comparer et erectionico retain		6,459	6,399		6,498
	/121/0			0,100	 6,399		6,498
lied Universal Holdco LLC		Security & alarm services			-,		-,
rst Lien Term Loan, LIBOR+3.75% (1% floor) cash due 7/28/2022 (13)(22)	5.08%			11,970	12,043		11,958
cond Lien Term Loan, LIBOR+8.5% (1% floor) cash due 7/27/2023 (13)(22)	9.81%			1,149	1,171		1,145
					 13,214		13,103
uck Hero, Inc.		Auto parts & equipment					
cond Lien Term Loan, LIBOR+8.25% (1% floor) cash due 4/21/2025 (13)	9.58%			21,500	 21,191		21,715
					21,191		21,715
MC Software Finance, Inc.		Internet software & services					
rst Lien Term Loan, LIBOR+4% (1% floor) cash due 9/10/2022 (13)(22)	5.24%			16,881	 16,999		16,993
	See notes to Consolidated E				16,999		16,993

See notes to Consolidated Financial Statements.

	Cash Interest Rate						
<u>Portfolio Company/Type of Investment (1)(2)(5)(9)(14)</u>	<u>(13)</u>	<u>Industry</u>	<u>Princ</u>	<u>cipal (8)</u>	<u>Cost</u>	<u>Fair Val</u>	<u>ue</u>
Internet Pipeline, Inc. Incremental First Lien Term Loan, LIBOR+6.25% (1% floor) cash due 8/1/2022		Internet software & services					
(13)	7.48%		\$	5,565	\$ 5,513	\$5,	677
					5,513	5,	677
CCC Information Services Inc.		Internet software & services					
Second Lien Term Loan, LIBOR+6.75% (1% floor) cash due 3/13/2025 (13)	7.99%			2,500	 2,559	2,	2,581
					2,559	2,	,581
Hyland Software Inc.		Internet software & services					
Second Lien Term Loan, LIBOR+7% (1% floor) cash due 7/7/2025 (13)	8.24%			2,000	1,991	1,	,980
					1,991	1,	,980
Idera, Inc.		Internet software & services					
First Lien Term Loan B, LIBOR+5% (1% floor) cash due 6/27/2024 (13)	6.24%			6,926	 6,910	6,	6,978
					6,910	6,	, 978
MHE Intermediate Holdings, LLC		Diversified support services					
First Lien Term Loan, LIBOR+5% (1% floor) cash due 3/11/2024 (13)	6.33%			2,993	2,964	2,	2,993
					2,964	2,	,993
PowerPlan Holdings, LLC		Internet software & services					
First Lien Term Loan, LIBOR+5.25% (1% floor) cash due 2/23/2022 (13)	6.49%			4,988	 4,941	4,	, 987
					4,941	4,	,987
UOS, LLC		Trucking					
First Lien Term Loan, LIBOR+5.5% (1% floor) cash due 4/18/2023 (13)	6.74%			6,916	7,081	7,	,106
					7,081	7,	,106
Veritas US Inc.		Internet software & services					
First Lien Term Loan, LIBOR+4.5% (1% floor) cash due 1/27/2023 (13)(22)	5.83%			34,947	 35,379	35,	5,336
					35,379	35,	,336
Staples, Inc.		Distributors					
First Lien Term Loan, LIBOR+4% (1% floor) cash due 8/12/2024 (13)(22)	5.31%			10,000	9,976	9,	,967
Fixed Rate Bond 8.5% cash due 9/15/2025 (22)				5,000	 4,988	4,	1,863
					14,964	14,	,830
Zep Inc.		Housewares & Specialties					
Second Lien Term Loan, LIBOR+8.25% (1% floor) cash due 8/11/2025 (13)	9.48%			30,000	29,852	29,	,775
					29,852	29,	,775
DTZ U.S. Borrower, LLC		Real estate services					
First Lien Term Loan, LIBOR+3.25% (1% floor) cash due 11/4/2021 (13)(22)	4.57%			12,967	 13,011	13,	8,014
					 13,011	13,	3,014
Micro Holding Corp.		Internet software & services					
First Lien Term Loan, LIBOR+3.5% (1% floor) cash due 9/15/2024 (13)	4.82%			6,000	5,970	5,	5,978
					5,970	5,	, 978
Accudyne Industries, LLC		Oil & gas equipment services					
First Lien Term Loan, LIBOR+3.75% (1% floor) cash due 8/18/2024 (13)(22)	5.01%			19,915	19,977	19,	,990
					 19,977	19,	,990

See notes to Consolidated Financial Statements.

Portfolio Company/Type of Investment (1)(2)(5)(9)(14)	<u>Cash Interest Rate</u> (<u>13)</u>	<u>Industry</u>	<u>Principal (8)</u>		Cost		Fair Value
McAfee, LLC		Internet software & services					
First Lien Term Loan, LIBOR+4.5% (1% floor) cash due 9/30/2024 (13)	5.83%		\$	8,000	\$ 7,921	\$	8,083
					7,921		8,083
Total Non-Control/Non-Affiliate Investments (138.2% of net assets)					\$ 1,279,096	\$	1,199,501
Total Portfolio Investments (177.7% of net assets)					\$ 1,757,665	\$	1,541,755
Cash and Cash Equivalents							
JP Morgan Prime Money Market Fund					\$ 48,808	\$	48,808
Other cash accounts					4,210		4,210
Total Cash and Cash Equivalents (6.1% of net assets)					\$ 53,018	\$	53,018
Total Portfolio Investments, Cash and Cash Equivalents (183.8% of net assets)	a notes to Consolidated Fine				\$ 1,810,683	\$	1,594,773

See notes to Consolidated Financial Statements.

(1) All debt investments are income producing unless otherwise noted. All equity investments are non-income producing unless otherwise noted.

- (2) See Note 3 in the accompanying notes to the Consolidated Financial Statements for portfolio composition by geographic region.
- (3) Control Investments generally are defined by the Investment Company Act of 1940, as amended ("1940 Act"), as investments in companies in which the Company owns more than 25% of the voting securities or maintains greater than 50% of the board representation.
- (4) Affiliate Investments generally are defined by the 1940 Act as investments in companies in which the Company owns between 5% and 25% of the voting securities.
- (5) Equity ownership may be held in shares or units of companies related to the portfolio companies.
- (6) Income producing through payment of dividends or distributions.
- (7) Non-Control/Non-Affiliate Investments are investments that are neither Control Investments nor Affiliate Investments.
- (8) Principal includes accumulated payment in kind ("PIK") interest and is net of repayments.
- (9) Interest rates may be adjusted from period to period on certain term loans and revolvers. These rate adjustments may be either temporary in nature due to tier pricing arrangements or financial or payment covenant violations in the original credit agreements or permanent in nature per loan amendment or waiver documents.
- (10) Investment has undrawn commitments. Unamortized fees are classified as unearned income which reduces cost basis, which may result in a negative cost basis. A negative fair value may result from the unfunded commitment being valued below par.
- (11) Investment is not a "qualifying asset" as defined under Section 55(a) of the 1940 Act. Under the 1940 Act, the Company may not acquire any non-qualifying asset unless, at the time the acquisition is made, qualifying assets represent at least 70% of the Company's total assets. As of September 30, 2017, qualifying assets represented 83.6% of the Company's total assets and non-qualifying assets represented 16.4% of the Company's total assets.
- (12) The sale of a portion of this loan does not qualify for true sale accounting under Financial Accounting Standards Board ("FASB") Accounting Standards Codification ("ASC") Topic 860 - *Transfers and Servicing* ("ASC 860"), and therefore, the entire debt investment remains in the Consolidated Schedule of Investments. Accordingly, the fair value of the Company's debt investments includes \$13.3 million related to the Company's secured borrowings. (See Note 15 in the accompanying notes to the Consolidated Financial Statements.)
- (13) The interest rate on the principal balance outstanding for all floating rate loans is indexed to LIBOR and/or an alternate base rate (e.g., prime rate), which typically resets semi-annually, quarterly, or monthly at the borrower's option. The borrower may also elect to have multiple interest reset periods for each loan. For each of these loans, the Company has provided the applicable margin over LIBOR or the alternate based rate based on each respective credit agreement and the cash interest rate as of period end.
- (14) With the exception of investments held by the Company's wholly-owned subsidiaries that have each received a license from the U.S. Small Business Administration ("SBA") to operate as a small business investment company ("SBIC"), each of the Company's investments is pledged as collateral under one or more of its credit facilities. A single investment may be divided into parts that are individually pledged as collateral to separate credit facilities.
- (15) As defined in the 1940 Act, the Company is deemed to be both an "Affiliated Person" of and to "Control" this portfolio company as the Company owns more than 25% of the portfolio company's outstanding voting securities or has the power to exercise control over management or policies of such portfolio company (including through a management agreement). See Schedule 12-14 in the accompanying notes to the Consolidated Financial Statements for transactions during the year ended September 30, 2017 in which the issuer was both an Affiliated Person and a portfolio company that the Company is deemed to control.
- (16) First Star Bermuda Aviation Limited and First Star Speir Aviation 1 Limited are wholly-owned holding companies formed by the Company in order to facilitate its investment strategy. In accordance with Accounting Standards Update ("ASU") 2013-08, the Company has deemed the holding companies to be investment companies under GAAP and therefore deemed it appropriate to consolidate the financial results and financial position of the holding companies and to recognize dividend income versus a combination of interest income and dividend income. Accordingly,

the debt and equity investments in the wholly-owned holding companies are disregarded for accounting purposes since the economic substance of these instruments are equity investments in the operating entities.

- (17) See Note 3 in the accompanying notes to the Consolidated Financial Statements for portfolio composition.
- (18) In December 2016, the Company restructured its investment in Senior Loan Fund JV I, LLC. As part of the restructuring, the Company exchanged its subordinated notes for Class A Mezzanine Secured Deferrable Floating Rate Notes and Class B Mezzanine Secured Deferrable Fixed Rate Notes issued by a newly formed, wholly owned subsidiary, SLF Repack Issuer 2016 LLC. The Class A Mezzanine Secured Deferrable Floating Rate Notes bear interest at a rate of LIBOR plus the applicable margin as defined in the indenture The Class A Mezzanine Secured Deferrable Floating Rate Notes and Class B Mezzanine Secured Deferrable Fixed Rate Notes are collectively referred to as the "mezzanine notes".
- (19) In June 2017, the Company sold all of its investments in Eagle Hospital Physicians, LLC ("Eagle Physicians") in exchange for cash and the right to receive contingent payments in the future based on the performance of Eagle Physicians, which is referred to as an "earn-out" in the consolidated schedule of investments. Prior to the sale of its investments in Eagle Physicians, the Company may have been deemed to control Eagle Physicians within the meaning of the 1940 Act due to the fact that the Company owned greater than 25% of the voting securities in Eagle Physicians. After the sale and as of September 30, 2017, the Company no longer owns any of the voting securities in Eagle Physicians and is not deemed to control Eagle Physicians within the meaning of the 1940 Act.
- (20) In June 2017, AdVenture Interactive, Corp. reorganized its business to separate its marketing services business from its online program management business. In connection with the reorganization, FS AVI Holdco LLC was formed as a separate entity and is the new parent to Keypath Education, Inc., which represents AdVenture Interactive, Corp's former marketing services business, and the Company's first lien term loan and revolver with AdVenture Interactive, Corp. was assigned to Keypath Education, Inc.
- (21) The Company's investment in Maverick Healthcare Group, LLC ("Maverick Healthcare") is currently past due. In May 2017, the Company entered into a forbearance agreement with Maverick Healthcare in which the Company has temporarily agreed not to take action against Maverick Healthcare.
- (22) As of September 30, 2017, these investments are categorized as level 2 within the fair value hierarchy established by FASB ASC Topic 820, *Fair Value Measurements and Disclosures* ("ASC 820"). All other investments are categorized as level 3 as of September 30, 2017 and were valued using significant unobservable inputs.

See notes to Consolidated Financial Statements.

	Cash Interest Rate	Technology	Defector	1 (0)	Cont	Data Value
Portfolio Company/Type of Investment (1)(2)(5)(9)(14)(20) Control Investments (3)(15)	<u>(13)</u>	<u>Industry</u>	<u>Principa</u>	<u>1 (0)</u>	<u>Cost</u>	<u>Fair Value</u>
Traffic Solutions Holdings, Inc.		Construction and engineering				
First Lien Term Loan, LIBOR+7% (1% floor) cash 2% PIK due 4/1/2021	8.00%		\$ 36	180	\$ 36,152	\$ 36,328
(13) First Lien Revolver, LIBOR+6% (1% floor) cash due 4/1/2021 (13)	7.00%			.800	2,797	2,800
LC Facility, 6.0% cash due 4/1/2021	7.0070			518	3,514	3,518
746,114 Series A Preferred Units, 10%			5	510	18,558	20,094
746,114 Shares of Common Stock					5,316	
				_	66,337	62,740
TransTrade Operators, Inc.		Air freight & logistics				
First Lien Term Loan, 5% cash due 12/31/2017		0 0	15	973	15,572	7,046
First Lien Revolver, 8% cash due 12/31/2017			6	885	6,885	
596.67 Series A Common Units					_	_
4,000,000 Series A Preferred Units in TransTrade Holdings LLC					4,000	_
5,200,000 Series B Preferred Units in TransTrade Holdings LLC					5,200	_
					31,657	7,046
First Star Aviation, LLC (16)		Airlines				
10,104,401 Common Units (6)					5,533	2,413
					5,533	2,413
First Star Speir Aviation Limited (11)(16)		Airlines				
First Lien Term Loan, 9% cash due 12/15/2020			55	395	50,305	54,214
2,058,411.64 Common Units (6)				_		2,839
					50,305	57,053
First Star Bermuda Aviation Limited (11)(16)		Airlines				
First Lien Term Loan, 9% cash 3% PIK due 8/19/2018			11	868	11,868	11,851
4,293,736 Common Units (6)				_	3,360	5,729
					15,228	17,580
Eagle Hospital Physicians, LLC		Healthcare services				
First Lien Term Loan A, 8% PIK due 4/30/2017			13	889	13,889	13,875
First Lien Term Loan B, 8.1% PIK due 4/30/2017			3	889	3,889	3,887
First Lien Revolver, 8% cash due 4/30/2017 4,100,000 Class A Common Units			1	913	1,913	1,913
4,100,000 Class A Common Onits				-	4,100	7,421
Senior Loan Fund JV I, LLC (11)(17)					23,791	27,096
Subordinated Notes, LIBOR+8% cash due 5/2/2021 (13)		Multi-sector holdings				
87.5% LLC equity interest (6)	8.47%		144	841	144,841	129,004
				_	16,094	13,708
Express Group Holdings LLC (18)					160,935	142,712
First Lien Term Loan, LIBOR+8% (1% floor) cash due 9/3/2019 (13)	0.000/	Oil & gas equipment services	10	072	10.070	1 102
First Lien Revolver, LIBOR+4.5% (1% floor) cash due 3/4/2019 (13)	9.00%			.073 .090	12,073 6,090	1,193 6,090
Last-In Revolver, PRIME+3.5% cash due 10/7/2016	7.00%			000	3,000	3,000
14,033,391 Series B Preferred Units	7.0070			000	3,982	5,000
280,668 Series A Preferred Units					1,593	
1,456,344 Common Stock Units						_
				-	26,738	10,283
Ameritox Ltd. (19)		Healthcare services		-		
First Lien Term Loan, LIBOR+5% (1% floor) cash 3% PIK due 4/11/2021				050		
(13) 14,090,126.4 Class A Preferred Units in Ameritox Holdings II, LLC	6.00%		31	258	31,228	31,039
1,602,260.83 Class B Preferred Units in Ameritox Holdings II, LLC					14,090	15,437
4,930.03 Class A Units in America Holdings II, LLC					1,602	1,755
				-	29,049	13,113
Total Control Investments (34.0% of net assets)				-	75,969	61,344 \$ 388 267
	ee notes to Consolidated Fin	ancial Statements		=	\$ 456,493	\$ 388,267

Portfolio Company/Type of Investment (1)(2)(5)(9)(14)(20)	<u>Cash Interest</u> <u>Rate (13)</u>	<u>Industry</u>	Prin	<u>ıcipal (8)</u>		Cost		<u>Fair Value</u>
Affiliate Investments (4)								
Caregiver Services, Inc.		Healthcare services						
Second Lien Term Loan, 10% cash 2% PIK due 6/30/2019			\$	9,524	\$	9,524	\$	9,549
1,080,399 Shares of Series A Preferred Stock, 10%						1,080		4,079
						10,604		13,628
AmBath/ReBath Holdings, Inc.		Home improvement retail						
First Lien Term Loan B, 12.5% cash 2.5% PIK due 8/31/2017				24,364	\$	24,351	\$	24,268
4,668,788 Shares of Preferred Stock						_		1,873
						24,351		26,141
Total Affiliate Investments (3.5% of net assets)					\$	34,955	\$	39,769
							_	
Non-Control/Non-Affiliate Investments (7)								
HealthDrive Corporation		Healthcare services						
First Lien Term Loan A, 12% cash due 12/31/2016				3,958	\$	3,958	\$	3,958
First Lien Term Loan B, 12% cash 2% PIK due 12/31/2016				11,938	•	11,938	*	11,938
First Lien Revolver, 12% cash due 12/31/2016				466		466		466
						16,362		16,362
Cenegenics, LLC		Healthcare services				_ 0,0 0 _		_ 0,0 0 _
First Lien Term Loan, 9.75% cash 2% PIK due 9/30/2019				29,662		29,629		29,812
First Lien Revolver, 15% cash due 9/30/2019				1,000		1,000		1,000
452,914.87 Common Units in Cenegenics, LLC						598		613
345,380.141 Preferred Units in Cenegenics, LLC						300		300
						31,527		31,725
Riverlake Equity Partners II, LP		Multi-sector holdings						
1.78% limited partnership interest (11)		U U				823		755
						823		755
Riverside Fund IV, LP		Multi-sector holdings						
0.34% limited partnership interest (11)		0-				456		302
						456		302
Bunker Hill Capital II (QP), L.P.		Multi-sector holdings						
0.51% limited partnership interest (11)		80				810		739
						810		739
						010		

See notes to Consolidated Financial Statements.

Portfolio Company/Type of Investment (1)(2)(5)(9)(14)(20)	<u>Cash Interest Rate</u> (<u>13)</u>	<u>Industry</u>	<u>Pr</u>	<u>incipal (8)</u>	<u>Cost</u>	<u>Fair Value</u>
Maverick Healthcare Group, LLC		Healthcare equipment				
First Lien Term Loan A, LIBOR+5.5% cash (1.75% floor) cash 2% PIK due 4/30/2017 (13)	7.25%		\$	16,151	\$ 16,108	\$ 15,993
First Lien Term Loan B, LIBOR+5.5% cash (1.75% floor) cash 5.5% PIK due 4/30/2017 (13)	7.25%			39,159	39,110	38,900
CapEx Line, LIBOR+5.75% (1.75% floor) cash 2% PIK due 4/30/2017 (13)	7.50%			1,259	1,252	1,242
First Lien Revolver, PRIME+6.5% cash due 4/30/2017 (13)	10.00%			4,401	4,401	4,401
					60,871	60,536
Refac Optical Group		Specialty stores				
First Lien Term Loan A, LIBOR+7.5% cash due 9/30/2018 (13)	8.02%			6,198	6,150	6,190
First Lien Term Loan B, LIBOR+8.5% cash, 1.75% PIK due 9/30/2018 (13)	9.02%			34,290	34,149	33,967
First Lien Term Loan C, 12% cash due 9/30/2018	12.00%			3,416	3,416	3,339
First Lien Revolver, LIBOR+7.5% cash due 9/30/2018 (13)	8.02%			1,600	1,596	1,600
1,550.9435 Shares of Common Stock in Refac Holdings, Inc.					1	_
550.9435 Shares of Series A-2 Preferred Stock in Refac Holdings, Inc., 10%					305	_
1,000 Shares of Series A Preferred Stock Units in Refac Holdings, Inc., 10%					999	136
					46,616	45,232
Baird Capital Partners V, LP		Multi-sector holdings				
0.4% limited partnership interest (11)					1,000	558
					1,000	558
Discovery Practice Management, Inc.		Healthcare services				
Senior Term Loan, LIBOR+9.25% cash due 11/4/2018 (13)	9.90%			30,698	30,651	30,698
Senior Revolver, LIBOR+7% cash due 11/4/2018 (10) (13)	7.65%			—	(4)	_
Capex Line A, LIBOR+7% cash due 11/4/2018 (13)	7.65%			938	938	938
Capex Line B, LIBOR+7% cash due 11/4/2018 (13)	7.65%			2,000	2,000	2,000
					33,585	33,636
Milestone Partners IV, L.P.		Multi-sector holdings				
0.85% limited partnership interest (11)					1,739	2,005
					1,739	2,005
National Spine and Pain Centers, LLC		Healthcare services				
Mezzanine Term Loan, 11% cash 1.6% PIK due 9/27/2020				30,720	30,679	30,750
317,282.97 Class A Units					317	608
					30,996	31,358
RCPDirect, L.P.		Multi-sector holdings				
0.91% limited partnership interest (11)					764	927
					764	927
Riverside Fund V, L.P.		Multi-sector holdings				
0.48% limited partnership interest (11)					1,147	766
					1,147	766

	Cash Interest				
Portfolio Company/Type of Investment (1)(2)(5)(9)(14)(20) ACON Equity Partners III, LP	<u>Rate (13)</u>	<u>Industry</u>	<u>Principal (8)</u>	<u>Cost</u>	<u>Fair Value</u>
0.13% limited partnership interest (11)		Multi-sector holdings		\$ 796	\$ 482
				796	482
BMC Acquisition, Inc.	С	Other diversified financial services			
500 Series A Preferred Shares				500	698
50,000 Common Shares (6)				1	_
				501	698
Ansira Partners, Inc.		Advertising			
Second Lien Term Loan, LIBOR+8.5% (1% floor) cash due 4/5/2021 (13)	9.50%		\$ 38,000	38,000	37,840
209 Preferred Units of Ansira Holdings, LLC (6)				209	234
250 Class A Common Units of Ansira Holdings, LLC				_	368
				38,209	38,442
Edmentum, Inc.		Education services			
Unsecured Senior PIK Note, 8.5% PIK due 6/9/2020			2,235	2,235	2,153
Unsecured Junior PIK Note, 10% PIK due 6/9/2020			10,227	10,227	8,064
Unsecured Revolver, 5% cash due 6/9/2020			- ,	_	
126,127.80 Class A Common Units				126	_
				12,588	10,217
I Drive Safely, LLC		Education services		12,000	10,217
125,079 Class A Common Units of IDS Investments, LLC		Education services		1,000	391
				1,000	391
Yeti Acquisition, LLC		Leisure products		1,000	551
3,000,000 Common Stock Units of Yeti Holdings, Inc. (6)		Leisure products			34,981
Vitalyst Holdings, Inc.		IT		_	34,981
Subordinated Term Loan, 12% cash 1.5% PIK due 9/5/2018		IT consulting & other services	10 (01	10 (02	10 007
675 Series A Preferred Units of PCH Support Holdings, Inc., 10%			19,681	19,682	19,697
7,500 Class A Common Stock Units of PCH Support Holdings, Inc.				675	418
				75	
Beecken Petty O'Keefe Fund IV, L.P.				20,432	20,115
0.5% limited partnership interest (11)		Multi-sector holdings			
0.070 mined paraletoinp merest (11)				1,187	1,254
First American Payment Systems, LP				1,187	1,254
Second Lien Term Loan, LIBOR+9.5% (1.25% floor) cash due 4/12/2019		Diversified support services			
(13)	10.75%		23,304	23,304	22,546
First Lien Revolver, PRIME+3.5% cash due 10/12/2017 (13)	7.00%		2,000	2,000	1,975
				25,304	24,521
Dexter Axle Company		Auto parts & equipment			
1,547 Common Shares in Dexter Axle Holding Company				1,643	3,719
				1.040	2 710
				1,643	3,719
Comprehensive Pharmacy Services LLC		Pharmaceuticals		1,043	3,719
Mezzanine Term Loan, 11.25% cash 1.5% PIK due 11/30/2019		Pharmaceuticals	14,798	14,798	14,811
		Pharmaceuticals	14,798		

Portfolio Company/Type of Investment (1)(2)(5)(9)(14)(20)	<u>Cash Interest</u> <u>Rate (13)</u>	Industry	<u>Principal (8)</u>	<u>Cost</u>	<u>Fair Value</u>
Garretson Firm Resolution Group, Inc.		Diversified support services			
First Lien Revolver, LIBOR+6.5% (1% floor) cash due 5/22/2020 (13)	9.00%			\$	\$ _
4,950,000 Preferred Units in GRG Holdings, LP, 8%				495	611
50,000 Common Units in GRG Holdings, LP				5	_
				500	611
Teaching Strategies, LLC		Education services			
Senior Term Loan, LIBOR+5.5% (0.5% floor) cash due 10/1/2019 (13)	6.34%		\$ 7,253	7,253	7,246
Senior Revolver, LIBOR+5.5% (0.5% floor) cash due 10/1/2019 (13)			, ,	_	_
				7,253	7,246
Omniplex World Services Corporation		Security & alarm services		.,	- ,
Subordinated Term Loan, 12.25% cash 2.25% PIK due 8/19/2021		occurry of alarm services	11,231	11,231	11,469
500 Class A Common Units in Omniplex Holdings Corp.			11,201	500	643
64.041 Class A-1 Common Units in Omniplex Holdings Corp.				104	
				11,835	12,112
Dominion Diagnostics, LLC		Healthcare services		11,055	12,112
Subordinated Term Loan, 11% cash 1% PIK due 10/8/2019		ficulticare services	16.318	16,195	3,365
			10,510	16,195	3,365
AdVenture Interactive, Corp.		Advertising		10,155	3,303
First Lien Term Loan, LIBOR+7.75% (1.00% floor) cash due 3/22/2018		Auventising			
(13)	8.75%		89,814	89,782	69,151
First Lien Revolver, LIBOR+7.75% (1.00% floor) cash due 3/22/2018 (10) (13)	8.75%			(1)	_
2,599.32 Preferred Units of AVI Holdings, L.P.				1,820	_
				91,601	69,151
Sterling Capital Partners IV, L.P.		Multi-sector holdings			
0.2% limited partnership interest (11)				1,515	1,314
				1,515	1,314
RP Crown Parent, LLC		Application software			
First Lien Revolver, LIBOR+5.5% (1.25% floor) cash due 12/21/2017 (13)	6.75%			_	_
Advanced Pain Management		Healthcare services			
First Lien Term Loan, LIBOR+8.5% (1.25% floor) cash due 2/26/2018 (13)	9.75%		24,000	24,000	24,019
				24,000	24,019

See notes to Consolidated Financial Statements.

Portfolio Company/Type of Investment (1)(2)(5)(9)(14)(20)	<u>Cash Interest</u> <u>Rate (13)</u>	<u>Industry</u>	Principal	(<u>8)</u>	<u>Cost</u>	<u>Fair Value</u>
TravelClick, Inc.		Internet software & services				
Second Lien Term Loan, LIBOR+7.75% (1% floor) cash due 11/6/2021 (13)	8.75%		\$ 4,4	50	\$ 3,978	\$ 3,986
					3,978	3,986
Pingora MSR Opportunity Fund I-A, LP		Thrift & mortgage finance				
1.9% limited partnership interest (11)					7,946	5,846
					7,946	5,846
Credit Infonet, Inc.		Data processing & outsourced services				
Subordinated Term Loan, 11.25% cash 1.75% PIK due 10/26/2018		Services	13,7	95	13,795	13,260
				-	13,795	13,260
Bracket Holding Corp.		Healthcare services				
Second Lien Term Loan, LIBOR+8.25% (1% floor) cash due 2/15/2020 (13)	9.25%		32,0	00	32,000	32,061
50,000 Common Units in AB Group Holdings, LP					500	896
				-	32,500	32,957
HealthEdge Software, Inc.		Application software				
482,453 Series A-3 Preferred Stock Warrants (exercise price \$1.450918) expiration date 9/30/2023					213	650
				-	213	650
InMotion Entertainment Group, LLC		Consumer electronics				
First Lien Term Loan A, LIBOR+7.75% (1.25% floor) cash due 10/1/2018 (13)	9.00%		12,9	50	12,950	12,846
First Lien Term Loan B, LIBOR+7.75% (1.25% floor) cash due 10/1/2018 (13)	9.00%		5,6	45	5,476	5,571
First Lien Revolver, LIBOR+6.75% (1.25% floor) cash due 10/1/2018 (13)	8.00%		4,6	05	4,604	4,605
CapEx Line, LIBOR+7.75% (1.25% floor) cash due 10/1/2018 (13)	9.00%		8	39	839	839
1,000,000 Class A Units in InMotion Entertainment Holdings, LLC					1,000	1,319
				_	24,869	25,180
Thing5, LLC		Data processing & outsourced services				
First Lien Term Loan, LIBOR+7.5% (1% floor) cash due 10/11/2018 (12) (13)	8.50%		53,6	80	53,680	52,093
First Lien Revolver, LIBOR+7.5% (1% floor) cash due 10/11/2018 (13)	8.50%		1,0	00	1,000	1,000
2,000,000 Units in T5 Investment Vehicle, LLC					2,000	292
				-	56,680	53,385
Epic Health Services, Inc.						
Second Lien Term Loan, LIBOR+8.25% (1% floor) cash due 8/17/2021 (13)	9.25%	Healthcare services	24,6	67	24,316	24,714
					24,316	24,714

See notes to Consolidated Financial Statements.

Portfolio Company/Type of Investment (1)(2)(5)(9)(14)(20)	<u>Cash Interest</u> Rate (13)	Industry	Drincipal (9)	Cost	Eair Value
Kason Corporation	<u>Rate (13)</u>	Industrial machinery	<u>Principal (8)</u>	Cost	<u>Fair Value</u>
Mezzanine Term Loan, 11.5% cash 1.75% PIK due 10/28/2019	11.50%	mustrial machinery	\$ 5,901	\$ 5,901	\$ 5,813
498.6 Class A Preferred Units in Kason Investment, LLC, 8%	11.5070		ψ 3,501	499	566
5,540 Class A Common Units in Kason Investment, LLC				-55	1
				6,455	6,380
SPC Partners V, L.P.		Multi-sector holdings		-,	-,
0.571% limited partnership interest (11)				1,398	1,515
				1,398	1,515
Systems Maintenance Services Holdings, Inc.		IT consulting & other services			
Second Lien Term Loan, LIBOR+8.25% (1% floor) cash due 10/18/2020	0.259/	U U	10.000	10.020	10.010
(13)	9.25%		19,000	18,936	18,810
P2 Upstream Acquisition Co.				18,936	18,810
First Lien Revolver, LIBOR+4% (1% floor) cash due 10/31/2018 (13)	5.00%	Application software			
	5.00%				
Vandelay Industries Merger Sub, Inc.		Industrial machinery		_	—
Second Lien Term Loan, 10.75% cash 1% PIK due 11/12/2019		muusunai maciimery	39,265	39,104	39,300
2,500,000 Class A Common Units in Vandelay Industries, L.P.			53,205	958	5,902
				40,062	45,202
Vitera Healthcare Solutions, LLC		Healthcare technology		40,002	-3,202
Second Lien Term Loan, LIBOR+8.25% (1% floor) cash due 11/4/2021		ficulticate technology			
(13)	9.25%		8,000	7,904	7,420
The Active Network, Inc.				7,904	7,420
Second Lien Term Loan, LIBOR+8.5% (1% floor) cash due 11/15/2021		Internet software & services			
(13)	9.50%		16,543	16,379	16,336
				16,379	16,336
OmniSYS Acquisition Corporation		Diversified support services			
First Lien Term Loan, LIBOR+7.5% (1% floor) cash due 11/21/2018 (13)	8.50%		5,500	5,496	5,507
First Lien Revolver, LIBOR+7.5% (1% floor) cash due 11/21/2018 (13)	8.50%			_	_
100,000 Common Units in OSYS Holdings, LLC				1,000	1,118
Maplic Capital Daytages Opportunity Fund I D. I.D.				6,496	6,625
Moelis Capital Partners Opportunity Fund I-B, LP		Multi-sector holdings			
1.0% limited partnership interest (11)				1,524	1,888
Aden & Anais Merger Sub, Inc.		Apparel, accessories & luxury		1,524	1,888
		goods			
Mezzanine Term Loan, 10% cash 2% PIK due 6/23/2019			12,694	12,694	12,610
30,000 Common Units in Aden & Anais Holdings, Inc.				3,000	2,010
				15,694	14,620
Lift Brands, Inc.		Leisure facilities			
First Lien Term Loan, LIBOR+8% (1% floor) cash due 12/23/2019 (13)	9.00%		22,268	22,255	22,186
First Lien Revolver, LIBOR+8% (1% floor) cash due 12/23/2019 (13)	9.00%		2,000	1,997	2,000
2,000,000 Class A Common Units in Snap Investments, LLC				2,000	2,732
				26,252	26,918
Tailwind Capital Partners II, L.P.		Multi-sector holdings			
0.3% limited partnership interest (11)				995	1,128
				995	1,128

Portfolio Company/Type of Investment (1)(2)(5)(9)(14)(20)	<u>Cash Interest</u> <u>Rate (13)</u>	Industry	<u>P</u>	<u>rincipal (8)</u>		<u>Cost</u>		<u>Fair Value</u>
Long's Drugs Incorporated		Pharmaceuticals						
Second Lien Term Loan, LIBOR+11% cash due 2/19/2022 (13)	11.91%		\$	26,909	\$	26,909	\$	26,890
50 Series A Preferred Shares in Long's Drugs Incorporated (6)						813		1,037
						27,722		27,927
Five9, Inc.		Internet software & services						
118,577 Common Stock Warrants (exercise price \$10.12) expiration date 2/20/2024						321		780
						321		780
Conviva Inc.		Application software						
417,851 Series D Preferred Stock Warrants (exercise price \$1.1966) expiration date 2/28/2021						105		110
						105		110
OnCourse Learning Corporation		Education services						
264,312 Class A Units in CIP OCL Investments, LLC						2,726		1,891
						2,726		1,891
ShareThis, Inc.		Internet software & services						
345,452 Series C Preferred Stock Warrants (exercise price \$3.0395) expiration date 3/4/2024						367		194
						367		194
Aptean, Inc.		Internet software & services						
Second Lien Term Loan, LIBOR+7.5% (1% floor) cash due 2/26/2021 (13)	8.50%			3,000		3,000		2,957
						3,000		2,957
Integrated Petroleum Technologies, Inc.		Oil & gas equipment services						
First Lien Term Loan, LIBOR+7.5% (1% floor) cash due 3/31/2019 (13)	8.50%			18,929		18,911		6,500
First Lien Revolver, LIBOR+7.5% (1% floor) cash due 3/31/2019 (10)(13)	8.50%					(3)		
						18,908		6,500
ExamSoft Worldwide, Inc.		Internet software & services						
First Lien Term Loan, LIBOR+8% (1% floor) cash due 5/1/2019 (13)	9.00%			14,250		14,157		14,061
First Lien Revolver, LIBOR+8% (1% floor) cash due 5/1/2019 (13)	9.00%			,				
180,707 Class C Units in ExamSoft Investor LLC	510070					181		12
						14,338		14,073
DigiCert, Inc.		Internet software & services				14,000		14,075
Second Lien Term Loan, LIBOR+9% (1% floor) cash due 6/2/2020 (13)	10.00%	internet software & services		61,500		60,801		62,500
	10.0070			01,500				
RCPDirect II, LP		Multi sastar haldinga				60,801		62,500
0.5% limited partnership interest (11)		Multi-sector holdings			¢	246	¢	252
					\$	346	\$	353
PR Wireless, Inc. (11)		Integrated telecommunication services				346		353
First Lien Term Loan, LIBOR+9% (1% floor) cash due 6/27/2020 (13)	10.00%	Services	\$	12,715		12,424		8,788
118.4211 Common Stock Warrants (exercise price \$0.01) expiration date 6/27/2024						_		430
						12,424		9,218
						.,		-,

Portfolio Company/Type of Investment (1)(2)(5)(9)(14)(20)	<u>Cash Interest</u> <u>Rate (13)</u>	<u>Industry</u>	<u>Principal (8)</u>		<u>Cost</u>	<u>Fair Value</u>
Integral Development Corporation		Other diversified financial services				
First Lien Term Loan, LIBOR+9.5% (1% floor) cash due 7/10/2019 (13)	10.50%		\$ 14,250) \$	14,182	\$ 14,079
1,078,284 Common Stock Warrants (exercise price \$0.9274) expiration date 7/10/2024					113	_
					14,295	14,079
Loftware, Inc.		Internet software & services				
Mezzanine Term Loan, 11% cash 1% PIK due 7/18/2020			6,135	5	6,136	6,208
300,000 Class A Common Units in RPLF Holdings, LLC					300	311
					6,436	6,519
Tectum Holdings, Inc.		Auto parts & equipment				
Second Lien Term Loan, LIBOR+8.75% (1% floor) cash due 1/28/2021 (13)	9.75%		15,000)	15,000	14,969
()					15,000	14,969
TV Borrower US, LLC		Integrated telecommunication services				·
Second Lien Term Loan, LIBOR+8.5% (1% floor) cash due 7/8/2021 (11) (13)	9.50%		30,000)	29,386	29,100
					29,386	29,100
Webster Capital III, L.P.		Multi-sector holdings			.,	
0.754% limited partnership interest (11)		0			987	1,157
					987	1,157
L Squared Capital Partners LLC		Multi-sector holdings				
2% limited partnership interest (11)					1,692	1,692
					1,692	1,692
ERS Acquisition Corp.		Diversified support services				
Second Lien Term Loan, LIBOR+8.25% (1% floor) cash 2% PIK due 9/10/2018 (13)	9.25%		40,940)	40,187	31,548
5/10/2010 (15)	3.2370		-0,0-0		40,187	31,548
BeyondTrust Software, Inc.		Application software			10,107	51,510
First Lien Term Loan, LIBOR+7% (1% floor) cash due 9/25/2019 (13)	8.00%		29,929)	29,152	29,814
First Lien Revolver, LIBOR+7% (1% floor) cash due 9/25/2019 (10)(13)	8.00%				(79)	_
4,500,000 Class A membership interests in BeyondTrust Holdings LLC					4,500	5,525
					33,573	35,339
Answers Corporation		Internet software & services				
First Lien Term Loan, LIBOR+5.25% (1% floor) cash due 10/3/2021 (13)	6.25%		4,925	5	4,906	2,659
Second Lien Term Loan, LIBOR+9% (1% floor) cash due 10/3/2022 (13)	10.00%		37,000)	35,190	3,577
					40,096	6,236
Idera, Inc.		Internet software & services				
First Lien Term Loan, LIBOR+5.5% (1% floor) cash due 4/9/2021 (13)	6.50%		26,035	5	24,962	25,319
					24,962	25,319
GOBP Holdings Inc.		Food retail				
Second Lien Term Loan, LIBOR+8.25% (1% floor) cash due 10/21/2022 (13)	9.25%		4,214	Ļ	4,169	4,214
					4,169	4,214
Kellermeyer Bergensons Services, LLC		Diversified support services				
Second Lien Term Loan, LIBOR+8.50% (1% floor) cash due 4/29/2022	0 500/		C 10		E 0.04	F 000
(13)	9.50%		6,105		5,864	5,800
					5,864	5,800

Portfolio Company/Type of Investment (1)(2)(5)(9)(14)(20)	<u>Cash Interest</u> <u>Rate (13)</u>	Industry	<u>Principal (8)</u>	<u>Cost</u>	<u>Fair Value</u>
Dodge Data & Analytics LLC		Data processing & outsourced services			
First Lien Term Loan, LIBOR+8.75% (1% floor) cash due 10/31/2019 (13)	9.75%		\$ 7,623	\$ 7,623	\$ 7,719
500,000 Class A Common Units in Skyline Data, News and Analytics LLC				500	627
				8,123	8,346
NAVEX Global, Inc.		Internet software & services			
Second Lien Term Loan, LIBOR+8.75% (1% floor) cash due 11/18/2022 (13)	9.75%		44,837	44,587	43,492
				44,587	43,492
GTCR Valor Companies, Inc.		Advertising			
First Lien Term Loan, LIBOR+6% (1% floor) cash due 6/16/2023 (13)	7.00%		12,219	11,751	11,689
				11,751	11,689
Tecomet Inc.		Healthcare equipment			
Second Lien Term Loan, LIBOR+8.5% (1% floor) cash due 12/5/2022 (13)	9.50%		17,000	15,835	16,150
				15,835	16,150
Metamorph US 3, LLC		Internet software & services			
First Lien Term Loan, LIBOR+6.5% (1% floor) cash due 12/1/2020 (13)	7.50%		10,078	10,074	8,391
First Lien Revolver, LIBOR+6.5% (1% floor) cash due 12/1/2020 (13)	7.50%		1,225	1,224	1,225
				11,298	9,616
Schulman Associates Institutional Board Review, Inc.		Research & consulting services			
Second Lien Term Loan, LIBOR+8% (1% floor) cash due 6/3/2021 (13)	9.00%		17,000	17,000	17,333
				17,000	17,333
Janrain, Inc.		Internet software & services			
218,008 Common Stock Warrants (exercise price \$1.3761) expiration date 12/5/2024				45	
				45	_
TigerText, Inc.		Internet software & services			
Second Lien Term Loan, LIBOR+9.75% (1% floor) cash due 12/8/2017 (13)	10.75%		5,000	4,977	4,854
299,110 Series B Preferred Stock Warrants (exercise price \$1.3373) expiration date 12/8/2024				60	268
				5,037	5,122
Survey Sampling International, LLC		Research & consulting services			
Second Lien Term Loan, LIBOR+9% (1% floor) cash due 12/16/2021 (13)	10.00%		18,700	18,422	18,326
				18,422	18,326

See notes to Consolidated Financial Statements.

<u>Portfolio Company/Type of Investment (1)(2)(5)(9)(14)(20)</u> PSC Industrial Holdings Corp.	Cash Interest <u>Rate (13)</u>	<u>Industry</u>	<u>Principal (8)</u>	Cost	<u>Fair Value</u>
		Diversified support services			
Second Lien Term Loan, LIBOR+8.25% (1% floor) cash due 12/3/2021 (13)	9.25%		\$ 7,000	\$ 6,800	\$ 6,615
				6,800	6,615
TIBCO Software, Inc.		Internet software & services			
First Lien Revolver, LIBOR+4% cash due 11/25/2020 (13)	4.00%		_	_	_
					_
EOS Fitness Opco Holdings, LLC		Leisure facilities			
First Lien Term Loan, LIBOR+8.75% (0.75% floor) cash due 12/30/2019 (13)	9.50%		3,832	3,832	3,734
(13) (13) (13) (15) (15) (15) (15) (15) (15) (15) (15	9.50%		5,001		
487.5 Class A Preferred Units, 12%	5.5070			488	446
12,500 Class B Common Units				400	440
				4,333	4,180
TrialCard Incorporated		Healthcare services		4,333	4,100
First Lien Revolver, LIBOR+5.25% (1% floor) cash due 12/31/2019 (10)		Treatmicate services			
(13)	6.25%			(32)	
		и. о. I. <i>с</i>		(32)	_
Motion Recruitment Partners LLC		Human resources & employment services			
First Lien Revolver, LIBOR+6% (1% floor) cash due 2/13/2020 (10)(13)	7.00%		_	(6)	_
				(6)	_
WeddingWire, Inc.		Internet software & services			
First Lien Term Loan, LIBOR+8.5% (1% floor) cash due 2/20/2020 (13)	9.50%		26,984	26,984	27,247
First Lien Revolver, LIBOR+8.5% (1% floor) cash due 2/20/2020 (13)	9.50%			_	_
483,645 Common Shares of WeddingWire, Inc.				1,200	1,044
				28,184	28,291
xMatters, Inc.		Internet software & services			
200,000 Common Stock Warrants (exercise price \$1.78) expiration date 2/26/2025				709	347
				709	347
Edge Fitness, LLC		Leisure facilities		100	5
Delayed Draw Term Loan, LIBOR+8.75% (1% floor) cash due 12/31/2019		Leibare nacimited			
(13)	9.75%		3,398	3,398	3,388
Golden State Medical Supply, Inc.				3,398	3,388
Mezzanine Term Loan, 10% cash 2.5% PIK due 4/24/2021		Pharmaceuticals			
			15,001	15,001	15,345
My Alarm Center, LLC				15,001	15,345
First Lien Term Loan D, LIBOR+8% (1% floor) cash due 1/9/2019 (13)		Security & alarm services			
First Lien Term Revolver, PRIME+7.5% (1% floor) cash due 1/9/2019 (13)	9.00%		1,505	1,505	1,484
1. 1. Elen term revolver, i raine - 7.370 (170 noor) cash uue 1/3/2013 (13)	11.00%		180	180	180
AirStrip Technologies, Inc.				1,685	1,664
First Lien Term Loan, LIBOR+10% (1% floor) cash due 5/12/2018 (13)		Internet software & services			
22,858.71 Series C-1 Preferred Stock Warrants (exercise price \$34.99757)	11.00%		16,000	15,950	15,982
expiration date 5/11/2025				90	66
				16,040	16,048

Portfolio Company/Type of Investment (1)(2)(5)(9)(14)(20)	<u>Cash Interest</u> <u>Rate (13)</u>	<u>Industry</u>	<u>Principal (8)</u>		<u>Cost</u>	<u>Fair Value</u>
Legalzoom.com, Inc.		Specialized consumer services				
First Lien Term Loan, LIBOR+7% (1% floor) cash due 5/13/2020 (13)	8.00%		\$ 6,400	\$	6,376	\$ 6,459
First Lien Revolver, LIBOR+7% (1% floor) cash due 5/13/2020 (10)(13)	8.00%				(7)	
Delayed Draw Term Loan, LIBOR+7% (1% floor) cash due 5/13/2020 (13)					2,645	2,623
					9,014	9,082
Access Medical Acquisition, Inc.		Healthcare services				
Mezzanine Term Loan, 10% cash 2% PIK due 1/2/2022			12,476		12,476	12,728
450,000 Shares of Class A Common Stock in CMG Holding Company, LLC					450	1,132
					12,926	13,860
QuorumLabs, Inc.		Internet software & services				
2,045,954 Common Stock Warrants (exercise price \$0.0001) expiration date 7/8/2025					375	
					375	_
Worley Claims Services, LLC		Internet software & services				
First Lien Term Loan, LIBOR+8% (1% floor) cash due 10/31/2020 (13)	9.00%		7,664		7,566	7,625
					7,566	7,625
Poseidon Merger Sub, Inc.		Advertising				
Second Lien Term Loan, LIBOR+8.5% (1% floor) cash due 8/15/2023 (13)	9.50%		30,000		28,956	30,055
					28,956	30,055
American Seafoods Group LLC		Food distributors				
Second Lien Term Loan, LIBOR+9% (1% floor) cash due 2/19/2022 (13)	10.00%		12,000		11,903	11,400
					11,903	11,400
Valet Merger Sub, Inc.		Environmental & facilities services				
First Lien Term Loan, LIBOR+7% (1% floor) cash due 9/24/2021 (13)	8.00%		49,422		48,600	50,256
First Lien Revolver, LIBOR+7% (1% floor) cash due 9/24/2021 (13)	8.00%		5,596		5,454	5,596
				_	54,054	55,852
Swipely, Inc.		IT consulting & other services				
First Lien Term Loan, LIBOR+8.5% (1% floor) cash due 9/30/2019 (13)	9.50%	Ŭ	12,500		12,500	12,389
252,119 Common Stock Warrants (exercise price \$1.77) expiration date 9/30/2025			,		_	146
					12,500	12,535
Baart Programs, Inc.		Healthcare services				
First Lien Term Loan, LIBOR+7.75% cash due 10/9/2021 (13)	8.42%		32,175		31,714	32,055
First Lien Revolver, LIBOR+7.75% cash due 10/9/2021 (10)(13)	8.42%				(60)	_
					31,654	32,055
Argon Medical Devices, Inc.		Healthcare equipment			- ,	
Second Lien Term Loan, LIBOR+9.5% (1% floor) cash due 6/23/2022 (13)	10.50%		43,000		43,000	44,140
	1010070		10,000		43,000	44,140
Lytx, Inc.		Research & consulting services			.3,000	
First Lien Term Loan, LIBOR+8.5% (1% floor) cash due 3/15/2023 (13)	9.50%	Acocaren ez consulting services	24,215		24,215	24,215
3,500 Class A Units in Lytx Holdings, LLC	5.50%		24,213			
· · · · · · ·					3,500	3,529
					27,715	27,744

See notes to Consolidated Financial Statements.

<u>Portfolio Company/Type of Investment (1)(2)(5)(9)(14)(20)</u> Onvoy, LLC	<u>Cash Interest</u> <u>Rate (13)</u>	Industry Integrated telecommunication	<u>Principa</u>	<u>L(8)</u>	<u>Cost</u>	<u>Fair Value</u>
First Lien Term Loan, LIBOR+6.25% (1% floor) cash due 4/29/2021 (13)		services				
	7.25%		\$ 14	,813	\$ 14,533	\$ 14,773
Accruent, LLC					14,533	14,773
First Lien Term Loan, LIBOR+5.25% (1% floor) cash due 5/16/2022 (13)	6.25%	Internet software & services	4	,988	4,941	4,997
First Lien Revolver, LIBOR+5.25% (1% floor) cash due 5/16/2022 (10)	0.25%		4	,900	4,941	4,997
(13)	6.25%			—	 (18)	
					4,923	4,997
4 Over International, LLC		Commercial printing				
First Lien Term Loan, LIBOR+6% (1% floor) cash due 6/7/2022 (13)	7.00%		6	,169	6,111	6,127
First Lien Revolver, LIBOR+6% (1% floor) cash due 6/7/2021 (10)(13)	7.00%			—	 (21)	
					6,090	6,127
OBHG Management Services, LLC First Lien Term Loan, LIBOR+5.25% (1% floor) cash due 6/28/2022 (13)		Healthcare services				
First Lien Revolver, LIBOR+5.25% (1% floor) cash due 6/28/2022 (13)	6.25%		14	,863	14,858	14,820
(13)	6.25%			—	 (2)	
					14,856	14,820
Ping Identity Corporation		Internet software & services				
First Lien Term Loan, LIBOR+9.25% (1% floor) cash due 6/30/2021 (13)	10.25%		42	,500	41,305	41,225
First Lien Revolver, LIBOR+9.25% (1% floor) cash due 6/30/2021 (10) (13)	10.25%			_	(70)	_
					 41,235	41,225
Ancile Solutions, Inc.		Internet software & services			,	
First Lien Term Loan, LIBOR+7% (1% floor) cash due 6/30/2021 (13)	8.00%		11	,500	11,178	11,328
					11,178	11,328
Ministry Brands, LLC		Internet software & services				
First Lien Term Loan, LIBOR+7% (1% floor) cash due 11/20/2021 (13)	8.00%		19	,874	19,683	19,675
Delayed Draw Term Loan, LIBOR+7% (1% floor) cash due 11/20/2021 (10)(13)	8.00%				(143)	_
	0.0070				 19,540	19,675
HSW RR, Inc.		Environmental & facilities services			10,010	10,070
First Lien Term Loan B, LIBOR+9% (1% floor) cash due 7/13/2020 (13)	10.00%		45	,000,	45,000	45,000
				,	 45,000	45,000
Sailpoint Technologies, Inc.						
First Lien Term Loan, LIBOR+8% (1% floor) cash due 8/16/2021 (13)	9.00%	Application software	15	,000	14,710	14,700
First Lien Revolver, LIBOR+8% (1% floor) cash due 8/16/2021 (10)(13)	9.00%				(19)	_
					14,691	14,700
California Pizza Kitchen, Inc.		Restaurants				
First Lien Term Loan, LIBOR+6% (1% floor) cash due 8/23/2022 (13)	7.00%		5	,000,	4,951	4,985
					4,951	4,985

See notes to Consolidated Financial Statements.

Portfolio Company/Type of Investment (1)(2)(5)(9)(14)(20)	<u>Cash Interest</u> <u>Rate (13)</u>	Industry	<u>Principal (8)</u>		<u>Cost</u>		<u>Fair Valu</u>	
Aptos, Inc.		Data processing & outsourced services						
First Lien Term Loan B, LIBOR+6.75% (1% floor) cash due 9/1/2022 (13)	7.75%		\$	5,500	\$	5,390	\$	5,445
						5,390		5,445
SPC Partners V, L.P.		Multi-sector holdings						
0.39% limited partnership interest (11)								_
						_		_
Total Non-Control/Non-Affiliate Investments (152.1% of net assets)					\$	1,792,410	\$	1,737,455
Total Portfolio Investments (189.6% of net assets)					\$	2,283,858	\$	2,165,491
Cash and Cash Equivalents								
JP Morgan Prime Money Market Fund					\$	111,447	\$	111,447
Other cash accounts						6,476		6,476
Total Cash and Cash Equivalents (10.3% of net assets)						117,923		117,923
Total Portfolio Investments, Cash and Cash Equivalents (199.9% of net assets)					\$	2,401,781	\$	2,283,414

- (1) All debt investments are income producing unless otherwise noted. All equity investments are non-income producing unless otherwise noted.
- (2) See Note 3 in the accompanying notes to the Consolidated Financial Statements for portfolio composition by geographic region.
- (3) Control Investments generally are defined by the 1940 Act, as investments in companies in which the Company owns more than 25% of the voting securities or maintains greater than 50% of the board representation.
- (4) Affiliate Investments generally are defined by the 1940 Act as investments in companies in which the Company owns between 5% and 25% of the voting securities.
- (5) Equity ownership may be held in shares or units of companies related to the portfolio companies.
- (6) Income producing through payment of dividends or distributions.
- (7) Non-Control/Non-Affiliate Investments are investments that are neither Control Investments nor Affiliate Investments.
- (8) Principal includes accumulated PIK interest and is net of repayments.
- (9) Interest rates may be adjusted from period to period on certain term loans and revolvers. These rate adjustments may be either temporary in nature due to tier pricing arrangements or financial or payment covenant violations in the original credit agreements or permanent in nature per loan amendment or waiver documents.
- (10) Investment has undrawn commitments. Unamortized fees are classified as unearned income which reduces cost basis, which may result in a negative cost basis.
- (11) Investment is not a "qualifying asset" as defined under Section 55(a) of the 1940 Act. Under the 1940 Act, the Company may not acquire any non-qualifying asset unless, at the time the acquisition is made, qualifying assets represent at least 70% of the Company's total assets. As of September 30, 2016, qualifying assets represented 85.8% of the Company's total assets and non-qualifying assets represented 14.2% of the Company's total assets.
- (12) The sale of a portion of this loan does not qualify for true sale accounting under ASC 860, and therefore, the entire debt investment remains in the Consolidated Schedule of Investments. Accordingly, the fair value of the Company's debt investments includes \$13.3 million related to the Company's secured borrowings. (See Note 15 in the accompanying notes to the Consolidated Financial Statements.)
- (13) The interest rate on the principal balance outstanding for all floating rate loans is indexed to LIBOR and/or an alternate base rate (e.g., prime rate), which typically resets semi-annually, quarterly, or monthly at the borrower's option. The borrower may also elect to have multiple interest reset periods for each loan. For each of these loans, the Company has provided the applicable margin over LIBOR or the alternate base rate based on each respective credit agreement and the cash interest rate as of period end.
- (14) With the exception of investments held by the Company's wholly-owned subsidiaries that have each received a license from the SBA to operate as an SBIC, each of the Company's investments is pledged as collateral under one or more of its credit facilities. A single investment may be divided into parts that are individually pledged as collateral to separate credit facilities.
- (15) As defined in the 1940 Act, the Company is deemed to be both an "Affiliated Person" of and to "Control" this portfolio company as the Company owns more than 25% of the portfolio company's outstanding voting securities or has the power to exercise control over management or policies of such portfolio company (including through a management agreement).

- (16) First Star Aviation, LLC, First Star Bermuda Aviation Limited and First Star Speir Aviation 1 Limited are wholly-owned holding companies formed by the Company in order to facilitate its investment strategy. In accordance with ASU 2013-08, the Company has deemed the holding companies to be investment companies under GAAP and therefore deemed it appropriate to consolidate the financial results and financial position of the holding companies and to recognize dividend income versus a combination of interest income and dividend income. Accordingly, the debt and equity investments in the wholly-owned holding companies are disregarded for accounting purposes since the economic substance of these instruments are equity investments in the operating entities.
- (17) See Note 3 in the accompanying notes to the Consolidated Financial Statements for portfolio composition.
- (18) In March 2016, the Company restructured its investment in CCCG, LLC. As part of the restructuring, the Company exchanged cash and its debt securities for debt and equity securities in a newly restructured entity, Express Group Holdings LLC.
- (19) In April 2016, the Company restructured its debt investment in Ameritox Ltd. As a part of the restructuring, the Company exchanged cash and its debt securities for debt and equity securities in the newly restructured entity.
- (20) As of September 30, 2016, all investments are categorized as level 3 within the fair value hierarchy established by ASC 820 and were valued using significant unobservable inputs.

See notes to Consolidated Financial Statements.

NOTES TO CONSOLIDATED FINANCIAL STATEMENTS (in thousands, except share and per share amounts, percentages and as otherwise indicated)

Note 1. Organization

Oaktree Specialty Lending Corporation (formerly known as Fifth Street Finance Corp. through October 17, 2017), (together with its consolidated subsidiaries, the "Company") is a specialty finance company that is a closed-end, externally managed, non-diversified management investment company that has elected to be regulated as a business development company under the 1940 Act. The Company has qualified and elected to be treated as a regulated investment company ("RIC") under the Internal Revenue Code of 1986, as amended (the "Code"), for tax purposes.

As of October 17, 2017, the Company is externally managed by Oaktree Capital Management, L.P., ("Oaktree" or the "Investment Adviser"), a subsidiary of Oaktree Capital Group, LLC ("OCG"), a global investment manager specializing in alternative investments, pursuant to an investment advisory agreement between the Company and the Investment Adviser (the "New Investment Advisory Agreement"). Oaktree Fund Administration, LLC ("Oaktree Administrator" or "OFA"), a subsidiary of the Investment Adviser, provides certain administrative and other services necessary for the Company to operate pursuant to an administration agreement between the Company and OFA (the "New Administration Agreement"). See Note 11 for additional information regarding the New Investment Advisory Agreement and the New Administration Agreement.

Prior to October 17, 2017, the Company was externally managed by Fifth Street Management LLC ("FSM"), an indirect, partially-owned subsidiary of Fifth Street Asset Management Inc. ("FSAM"), and FSC CT LLC ("FSC CT"), a subsidiary of the FSM, also provided certain administrative and other services necessary for the Company to operate pursuant to an administration agreement (the "Prior Administration Agreement").

The Company seeks to generate current income and capital appreciation by providing companies with flexible and innovative financing solutions, including first and second lien loans, unsecured and mezzanine loans and preferred equity. The Company may also seek to generate capital appreciation and income through secondary investments at discounts to par in either private or syndicated transactions.

On July 13, 2017, Oaktree, entered into an Asset Purchase Agreement (the "Purchase Agreement"), with FSM, and, for certain limited purposes, FSAM, and Fifth Street Holdings L.P., the direct, partial owner of FSM.

On September 7, 2017, the Company held a special meeting of stockholders (the "Special Meeting"). At the Special Meeting, stockholders of the Company approved the New Investment Advisory Agreement to take effect upon the closing of the transactions contemplated by the Purchase Agreement (the "Transaction"). Upon the closing of the Transaction on October 17, 2017, Oaktree became the investment adviser to each of Oaktree Strategic Income Corporation (formerly known as Fifth Street Senior Floating Rate Corp.), ("OCSI"), and the Company. The closing of the Transaction resulted in an assignment for purposes of the 1940 Act of the investment advisory agreement between FSM and the Company and, as a result, its immediate termination.

Note 2. Significant Accounting Policies

Basis of Presentation:

The Consolidated Financial Statements of the Company have been prepared in accordance with accounting principles generally accepted in the United States of America ("GAAP") and pursuant to the requirements for reporting on Form 10-K and Regulation S-X. All intercompany balances and transactions have been eliminated. The Company is an investment company following the accounting and reporting guidance in FASB ASC Topic 946, *Financial Services* - *Investment Companies* ("ASC 946").

Use of Estimates:

The preparation of the financial statements in conformity with GAAP requires management to make certain estimates and assumptions affecting amounts reported in the financial statements and accompanying notes. These estimates are based on the information that is currently available to the Company and on various other assumptions that the Company believes to be reasonable under the circumstances. Changes in the economic and political environments, financial markets and any other parameters used in determining these estimates could cause actual results to differ and such differences could be material. Significant estimates include the valuation of investments and revenue recognition.

Consolidation:

The accompanying Consolidated Financial Statements include the accounts of Oaktree Specialty Lending Corporation and its consolidated subsidiaries. Each consolidated subsidiary is wholly-owned and, as such, consolidated into the Consolidated Financial Statements. Certain subsidiaries that hold investments are treated as pass through entities for tax purposes. The assets of certain of the Company's consolidated subsidiaries are not directly available to satisfy the claims of the creditors of the Company or any of its other subsidiaries. As of September 30, 2017, the Company's consolidated subsidiaries were Fifth Street Fund of Funds LLC ("Fund of Funds"), Fifth Street Funding II, LLC ("Funding II"), Fifth Street Mezzanine Partners IV, L.P. ("FSMP IV"), Fifth Street Mezzanine

NOTES TO CONSOLIDATED FINANCIAL STATEMENTS (in thousands, except share and per share amounts, percentages and as otherwise indicated)

Partners V, L.P. ("FSMP V" and together with FSMP IV, the "SBIC Subsidiaries"), and FSFC Holdings, Inc. ("Holdings"). In addition, the Company consolidates various holding companies held in connection with its equity investments in certain portfolio investments.

Since the Company is an investment company, portfolio investments held by the Company are not consolidated into the Consolidated Financial Statements. The portfolio investments held by the Company are included on the Statements of Assets and Liabilities as investments at fair value.

Fair Value Measurements:

The Company is required to report its investments for which current market values are not readily available at fair value. The Company values its investments in accordance with ASC 820, which defines fair value as the amount that would be received to sell an asset or paid to transfer a liability in an orderly transaction between market participants at the measurement date. A liability's fair value is defined as the amount that would be paid to transfer the liability to a new obligor, not the amount that would be paid to settle the liability with the creditor. ASC 820 prioritizes the use of observable market prices derived from such prices over entity-specific inputs. Where observable prices or inputs are not available or reliable, valuation techniques are applied. These valuation techniques involve some level of management estimation and judgment, the degree of which is dependent on the price transparency for the investments' complexity.

Hierarchical levels, defined by ASC 820 and directly related to the amount of subjectivity associated with the inputs to fair valuation of these assets and liabilities, are as follows:

- Level 1 Unadjusted, quoted prices in active markets for identical assets or liabilities at the measurement date.
- Level 2 Observable inputs other than Level 1 prices, such as quoted prices for similar assets or liabilities; quoted prices in markets that are not active; or other inputs that are observable or can be corroborated by observable market data at the measurement date for substantially the full term of the assets or liabilities.
- Level 3 Unobservable inputs that reflect management's best estimate of what market participants would use in pricing the asset or liability at the measurement date. Consideration is given to the risk inherent in the valuation technique and the risk inherent in the inputs to the model.

If inputs used to measure fair value fall into different levels of the fair value hierarchy an investment's level is based on the lowest level of input that is significant to the fair value measurement. The Company's assessment of the significance of a particular input to the fair value measurement in its entirety requires judgment, and considers factors specific to the investment. This includes investment securities that are valued using "bid" and "ask" prices obtained from independent third party pricing services or directly from brokers. These investments may be classified as Level 3 because the quoted prices may be indicative in nature for securities that are in an inactive market, may be for similar securities or may require adjustments for investment-specific factors or restrictions.

Financial instruments with readily available quoted prices generally will have a higher degree of market price observability and a lesser degree of judgment inherent in measuring fair value. As such, the Investment Adviser obtains and analyzes readily available market quotations provided by independent pricing services for all of the Company's first lien and second lien ("senior secured") debt investments for which quotations are available. In determining the fair value of a particular investment, pricing services use observable market information, including both binding and non-binding indicative quotations.

The Investment Adviser evaluates the prices obtained from independent pricing services and company specific data that could affect the credit quality and/or fair value of the investment. Investments for which market quotations are readily available may be valued at such market quotations. In order to validate market quotations, the Investment Adviser looks at a number of factors to determine if the quotations are representative of fair value, including the source and nature of the quotations. The Investment Adviser does not adjust the prices unless it has a reason to believe market quotations are not reflective of the fair value of an investment. Examples of events that would cause market quotations to not reflect fair value could include cases when a security trades infrequently causing a quoted purchase or sale price to become stale or in the event of a "fire sale" by a distressed seller. In these instances, the Company values such investments by using the valuation procedure that it uses with respect to assets for which market quotations are not readily available (as discussed below).

If the quotation provided by the pricing service is based on only one or two market sources, the Company performs additional procedures to corroborate such information, which may include the market yield technique discussed below and a quantitative and qualitative assessment of the credit quality and market trends affecting the portfolio company.

The Company performs detailed valuations of its debt and equity investments for which market quotations are not readily available or are deemed not to represent fair value of the investments. The Company typically uses three different valuation techniques. The first valuation technique is the transaction precedent technique, which utilizes recent or expected future transactions of the investment to determine fair value, to the extent applicable. The second valuation technique is an analysis of the enterprise value

NOTES TO CONSOLIDATED FINANCIAL STATEMENTS (in thousands, except share and per share amounts, percentages and as otherwise indicated)

("EV") of the portfolio company. EV means the entire value of the portfolio company to a market participant, including the sum of the values of debt and equity securities used to capitalize the enterprise at a point in time. The EV analysis is typically performed to determine the value of equity investments, to determine if there is credit impairment for debt investments and to determine the value for debt investments that the Company is deemed to control under the 1940 Act. To estimate the EV of a portfolio company, the Investment Adviser analyzes various factors including, the portfolio company's historical and projected financial results, macroeconomic impacts on the company, and competitive dynamics in the company's industry. The Investment Adviser also utilizes some or all of the following information based on the individual circumstances of the portfolio company, including: (i) valuations of comparable public companies, (ii) recent sales of private and public comparable companies in similar industries or having similar business or earnings characteristics, (iii) purchase price multiples as a multiple of their earnings or cash flow, (iv) the portfolio company's ability to meet its forecasts and its business prospects, (v) a discounted cash flow analysis, (vi) estimated liquidation or collateral value of the portfolio company's assets and (vii) offers from third parties to buy the portfolio company. The Company may probability weight potential sale outcomes with respect to a portfolio company due to the uncertainty that exists as of the valuation date. The third valuation technique is a market yield technique, which is typically performed for non-credit impaired debt investments. To determine fair value using a market yield technique, a current price is imputed for the investment based upon an assessment of the expected market yield for a similarly structured investment with a similar level of risk. In the market yield technique, the Company considers the current contractual interest rate, the capital structure and other terms of the investment relative to risk of the company and the specific investment. A key determinant of risk, among other things, is the leverage through the investment relative to the EV of the portfolio company. As debt investments held by the Company are substantially illiquid with no active transaction market, the Company depends on primary market data, including newly funded transactions and industry specific market movements, as well as secondary market data with respect to high yield debt instruments and syndicated loans, as inputs in determining the appropriate market yield, as applicable.

In accordance with ASC 820-10, certain investments that qualify as investment companies in accordance with ASC 946 may be valued using net asset value as a practical expedient for fair value. Consistent with FASB guidance under ASC 820, these investments are excluded from the hierarchical levels.

The Company estimates the fair value of privately held warrants using a Black Scholes pricing model, which includes an analysis of various factors and subjective assumptions including the current stock price (by using an EV analysis as described above), the expected period until exercise, expected volatility of the underlying stock price, expected dividends and the risk free rate. Changes in the subjective input assumptions can materially affect the fair value estimates.

The Company's Board of Directors undertakes a multi-step valuation process each quarter in connection with determining the fair value of the Company's investments:

- The quarterly valuation process begins with each portfolio company or investment being initially valued by the Investment Adviser's valuation team in conjunction with the Investment Adviser's portfolio management team and investment professionals responsible for each portfolio investment;
- Preliminary valuations are then reviewed and discussed with management of the Investment Adviser;
- Separately, independent valuation firms engaged by the Board of Directors prepare valuations of the Company's investments, on a selected basis, for which market quotations are not readily available or are readily available but deemed not reflective of the fair value of the investment, and submit the reports to the Company and provide such reports to the Investment Adviser and the Audit Committee of the Board of Directors;
- The Investment Adviser compares and contrasts its preliminary valuations to the valuations of the independent valuation firms and prepares a valuation report for the Audit Committee of the Board of Directors;
- The Audit Committee of the Board of Directors reviews the preliminary valuations with the Investment Adviser, and the Investment Adviser responds and supplements the preliminary valuations to reflect any discussions between the Investment Adviser and the Audit Committee;
- The Audit Committee of the Board of Directors makes a recommendation to the Board of Directors regarding the fair value of the investments in the Company's portfolio; and
- The Board of Directors discusses valuations and determines the fair value of each investment in the Company's portfolio.

The fair value of the Company's investments at September 30, 2017 and September 30, 2016 was determined in good faith by the Board of Directors. The Board of Directors has authorized the engagement of independent valuation firms to provide valuation assistance. The Company will continue to engage independent valuation firms to provide assistance regarding the determination of the fair value of a portion of the Company's portfolio securities for which market quotations are not readily available or are readily available but deemed not reflective of the fair value of the investment each quarter, and the Board of Directors may reasonably rely on that assistance. As of September 30, 2017, 93.8% of the Company's portfolio at fair value was valued either using market quotations or by independent valuation firms. The percentage of the Company's portfolio valued by independent valuation firms may vary from

NOTES TO CONSOLIDATED FINANCIAL STATEMENTS (in thousands, except share and per share amounts, percentages and as otherwise indicated)

period to period based on the availability of market quotations for the portfolio investments during the respective periods. However, the Board of Directors is responsible for the ultimate valuation of the portfolio investments at fair value as determined in good faith pursuant to the Company's valuation policy and a consistently applied valuation process.

Investment Income:

Interest Income

Interest income, adjusted for accretion of original issue discount ("OID"), is recorded on an accrual basis to the extent that such amounts are expected to be collected. The Company stops accruing interest on investments when it is determined that interest is no longer collectible. Investments that are expected to pay regularly scheduled interest in cash are generally placed on non-accrual status when there is reasonable doubt that principal or interest cash payments will be collected. Cash interest payments received on investments may be recognized as income or a return of capital depending upon management's judgment. Such non-accrual investments are restored to accrual status if past due principal and interest are paid in cash, and the portfolio companies, in management's judgment, are likely to continue timely payment of their remaining interest.

In connection with its investment in a portfolio company, the Company sometimes receives nominal cost equity that is valued as part of the negotiation process with the portfolio company. When the Company receives nominal cost equity, the Company allocates its cost basis in the investment between debt securities and the nominal cost equity at the time of origination. Any resulting discount from recording the loan, or otherwise purchasing a security at a discount, is accreted into interest income over the life of the loan.

For the Company's secured borrowings, the interest earned on the entire loan balance is recorded within interest income and the interest earned by the buyer from the partial loan sales is recorded within interest expense in the Consolidated Statements of Operations.

PIK Interest Income

The Company's investments in debt securities may contain PIK interest provisions. PIK interest, which represents contractually deferred interest added to the loan balance that is generally due at the end of the loan term, is generally recorded on the accrual basis to the extent such amounts are expected to be collected. The Company generally ceases accruing PIK interest if there is insufficient value to support the accrual or if the Company does not expect the portfolio company to be able to pay all principal and interest due. The Company's decision to cease accruing PIK interest involves subjective judgments and determinations based on available information about a particular portfolio company, including whether the portfolio company is current with respect to its payment of principal and interest on its loans and debt securities; financial statements and financial projections for the portfolio company; the Company's assessment of the portfolio company's business development success; information obtained by the Company in connection with periodic formal update interviews with the portfolio company's management and, if appropriate, the private equity sponsor; and information about the general economic and market conditions in which the portfolio company operates. Based on this and other information, the Company determines whether to cease accruing PIK interest on a loan or debt security. The Company's determination to cease accruing PIK interest on a loan or debt security is generally made well before the Company's full write-down of such loan or debt security. In addition, if it is subsequently determined that the Company will not be able to collect any previously accrued PIK interest, the fair value of the loans or debt securities would be reduced by the amount of such previously accrued, but uncollectible, PIK interest. The accrual of PIK interest on the Company's debt investments increases the recorded cost bases of these investments in the consolidated financial statements and, as a result, increases the cost bases of these investments for purposes of computing the capital gain incentive fee payable by the Company to the Investment Adviser. To maintain its status as a RIC, income from PIK interest must be paid out to the Company's stockholders as distributions, even though the Company has not yet collected the cash and may never collect the cash relating to the PIK interest.

Fee Income

The Company receives a variety of fees in the ordinary course of business, including servicing, advisory, amendment, structuring and prepayment fees, which are classified as fee income and recognized as they are earned.

The Company has also structured exit fees across certain of its portfolio investments to be received upon the future exit of those investments. These fees are to be paid to the Company upon the sooner to occur of (i) a sale of the borrower or substantially all of the assets of the borrower, (ii) the maturity date of the loan or (iii) the date when full prepayment of the loan occurs. Exit fees are payable upon the exit of a debt security. The receipt of such fees is contingent upon the occurrence of one of the events listed above for each of the investments. A percentage of these fees is included in net investment income over the life of the loan.

Dividend Income

NOTES TO CONSOLIDATED FINANCIAL STATEMENTS (in thousands, except share and per share amounts, percentages and as otherwise indicated)

The Company generally recognizes dividend income on the ex-dividend date. Distributions received from equity investments are evaluated to determine if the distribution should be recorded as dividend income or a return of capital. Generally, the Company will not record distributions from such equity investments as dividend income unless there are sufficient earnings at the portfolio company prior to the distribution. Distributions that are classified as a return of capital are recorded as a reduction in the cost basis of the investment.

Cash and Cash Equivalents and Restricted Cash:

Cash and cash equivalents and restricted cash consist of demand deposits and highly liquid investments with maturities of three months or less, when acquired. The Company places its cash and cash equivalents with financial institutions and, at times, cash held in bank accounts may exceed the Federal Deposit Insurance Corporation ("FDIC") insurance limit. Cash and cash equivalents are classified as Level 1 assets and are included on the Company's Consolidated Schedule of Investments.

As of September 30, 2017 and September 30, 2016, included in cash and cash equivalents was \$25.2 million and \$107.4 million, respectively, held in bank accounts of the SBIC Subsidiaries. These cash and cash equivalents are permitted only for certain uses, including funding portfolio company investments to be held at the SBIC Subsidiaries and funding operating expenses of the SBIC Subsidiaries. This cash is not permitted to be used to fund the Company's investments that are held outside the SBIC Subsidiaries or for other corporate purposes of the Company.

As of September 30, 2017, included in restricted cash was \$6.8 million that was held at U.S. Bank, National Association in connection with the Company's Sumitomo Facility (as defined in Note 6). As of September 30, 2016, included in restricted cash was \$12.4 million that was held at U.S. Bank, National Association in connection with the Company's Sumitomo Facility. Pursuant to the terms of the Sumitomo Facility, the cash is restricted until the Company submits its required monthly reporting schedules.

Due from Portfolio Companies:

Due from portfolio companies consists of amounts payable to the Company from its portfolio companies, including any escrow receivable from the sale of portfolio companies and excluding those amounts attributable to interest, dividends or fees receivable. These amounts are recognized as they become payable to the Company (*e.g.*, principal payments on the scheduled amortization payment date).

Receivables/Payables From Unsettled Transactions:

Receivables/payables from unsettled transactions consists of amounts receivable to or payable by the Company for transactions that have not settled at the reporting date.

Insurance Recoveries Receivable:

Insurance recoveries receivable consists of amounts receivable to the Company from insurance recoveries in connection with settlement costs and professional fees. Claims for loss recoveries are generally recognized when a loss event has occurred and recovery is considered probable.

Deferred Financing Costs:

In April 2015, the FASB issued ASU 2015-03, *Interest-Imputation of Interest (Subtopic 835-30): Simplifying the Presentation of Debt Issuance Costs* which requires debt financing costs related to a recognized debt liability to be presented on the balance sheet as a direct deduction from the related debt liability, similar to the presentation of debt discounts. Additionally, the FASB issued ASU 2015-15, *Interest - Imputation of Interest: Presentation and Subsequent Measurement of Debt Issuance Costs Associated with Line-of-Credit Arrangements*, which provides further clarification on the same topic and states that the Security and Exchange Commission ("SEC") would not object to the deferral and presentation of debt issuance costs as an asset and subsequent amortization of the deferred costs over the term of the line-of-credit arrangement, regardless of whether there are any outstanding borrowings on the line-of-credit arrangement. The Company adopted the guidance for debt arrangements that are not line-of-credit arrangements for the three months ended December 31, 2016 and applied a retrospective approach. As a result of the adoption, the Company reclassified \$9.2 million of deferred financing costs assets to a direct deduction from the related debt liability on the Statement of Assets and Liabilities as of September 30, 2016. The adoption of this guidance had no impact on net assets or the Consolidated Statement of Operations.

Deferred financing costs consist of fees and expenses paid in connection with the closing or amending of credit facilities and debt offerings. Deferred financing costs in connection with credit facilities are capitalized as an asset at the time of payment. Deferred financing costs in connection with all other debt arrangements are a direct deduction from the related debt liability at the time of payment. Deferred financing costs are amortized using the straight line method over the terms of the respective credit facilities and the effective interest method for debt securities. This amortization expense is included in interest expense in the Company's Consolidated Statements of Operations. Upon early termination or modification of a credit facility, all or a portion of unamortized fees related to such facility may be accelerated into interest expense.

NOTES TO CONSOLIDATED FINANCIAL STATEMENTS (in thousands, except share and per share amounts, percentages and as otherwise indicated)

Offering Costs:

Offering costs consist of fees and expenses incurred in connection with the offer and sale of the Company's securities, including legal, accounting and printing fees. The Company charges offering costs to capital at the time of an offering. There were no offering costs charged to capital during the years ended September 30, 2017 and September 30, 2016.

Income Taxes:

The Company has elected to be treated as a RIC under Subchapter M of the Code and operates in a manner so as to qualify for the tax treatment applicable to RICs. In order to be subject to tax as a RIC, among other things, the Company is required to meet certain source of income and asset diversification requirements and timely distribute dividends to its stockholders of an amount generally at least equal to 90% of investment company taxable income, as defined by the Code and determined without regard to any deduction for dividends paid, for each taxable year. As a RIC, the Company is not subject to federal income tax on the portion of its taxable income and gains distributed currently to stockholders as a dividend. Depending on the level of taxable income earned during a taxable year, the Company may choose to retain taxable income in excess of current year dividend distributions and would distribute such taxable income in the next taxable year. The Company would then incur a 4% excise tax on such income, as required. To the extent that the Company determines that its estimated current year annual taxable income, determined on a calendar year basis, could exceed estimated current calendar year dividend distributions, the Company accrues excise tax, if any, on estimated excess taxable income as taxable income is earned. The Company anticipates timely distribution of its taxable income within the tax rules under Subchapter M of the Code. The Company did not incur a U.S. federal excise tax for calendar years 2015 and 2016 and does not expect to incur a U.S. federal excise tax for calendar years.

The Company holds certain portfolio investments through taxable subsidiaries, including Funds of Funds and Holdings. The purpose of the Company's taxable subsidiaries is to permit the Company to hold equity investments in portfolio companies which are "pass through" entities for U.S. federal income tax purposes in order to comply with the RIC tax requirements. The taxable subsidiaries are consolidated for financial reporting purposes, and portfolio investments held by them are included in the Company's Consolidated Financial Statements as portfolio investments and recorded at fair value. The taxable subsidiaries are not consolidated with the Company for U.S. federal income tax purposes and may generate income tax expense, or benefit, and the related tax assets and liabilities, as a result of their ownership of certain portfolio investments. This income tax expense, if any, would be reflected in the Company's Consolidated Statements of Operations. The Company uses the asset and liability method to account for its taxable subsidiaries' income taxes. Using this method, the Company recognizes deferred tax assets and liabilities for the estimated future tax effects attributable to temporary differences between financial reporting and tax bases of assets and liabilities. In addition, the Company recognizes deferred tax assets and liabilities using the enacted tax rates expected to apply to taxable income in the years in which it expects to recover or settle those temporary differences.

FASB ASC Topic 740 *Accounting for Uncertainty in Income Taxes* ("ASC 740") provides guidance for how uncertain tax positions should be recognized, measured, presented, and disclosed in the Company's Consolidated Financial Statements. ASC 740 requires the evaluation of tax positions taken or expected to be taken in the course of preparing the Company's tax returns to determine whether the tax positions are "more-likely-than-not" of being sustained by the applicable tax authority. Tax positions not deemed to meet the more-likely-than-not threshold are recorded as a tax benefit or expense in the current year. Management's determinations regarding ASC 740 may be subject to review and adjustment at a later date based upon factors including, but not limited to, an ongoing analysis of tax laws, regulations and interpretations thereof. The Company recognizes the tax benefits of uncertain tax positions, and has concluded that no liability for unrecognized tax benefits should be recorded related to uncertain tax positions taken on returns filed for open tax years 2014, 2015 or 2016. The Company identifies its major tax jurisdictions as U.S. Federal and Connecticut, and the Company is not aware of any tax positions for which it is reasonably possible that the total amounts of unrecognized tax benefits will change materially in the next 12 months.

Secured Borrowings:

The Company follows the guidance in ASC 860 when accounting for loan participations and other partial loan sales. Such guidance provides accounting and reporting standards for transfers and servicing of financial assets and requires a participation or other partial loan sales to meet the definition of a "participating interest," as defined in the guidance, in order for sale treatment to be allowed. Participations or other partial loan sales which do not meet the definition of a participating interest or which are not eligible for sale accounting remain on the Company's Consolidated Statements of Assets and Liabilities and the proceeds are recorded as a secured borrowing until the definition is met. Secured borrowings are carried at fair value to correspond with the related investments, which are carried at fair value. See Note 15 for additional information.

NOTES TO CONSOLIDATED FINANCIAL STATEMENTS (in thousands, except share and per share amounts, percentages and as otherwise indicated)

Amounts Payable to Syndication Partners:

The Company acts as administrative agent for certain loans it originates and then syndicates. As administrative agent, the Company receives interest, principal and/or other payments from borrowers that is redistributed to syndication partners. If not redistributed by the reporting date, such amounts are classified in restricted cash and a payable is recorded to syndication partners on the Consolidated Statements of Assets and Liabilities.

Fair Value Option:

The Company adopted certain principles under FASB ASC Topic 825 *Financial Instruments – Fair Value Option* ("ASC 825") and elected the fair value option for its secured borrowings, which had a cost basis of \$13.5 million and \$18.9 million in the aggregate as of September 30, 2017 and September 30, 2016, respectively. The Company believes that by electing the fair value option for these financial instruments, it provides consistent measurement of the assets and liabilities which relate to the partial loan sales mentioned above.

However, the Company has not elected the fair value option to report other selected financial assets and liabilities at fair value. With the exception of the line items entitled "deferred financing costs", "credit facilities payable", "SBA debentures payable", and "unsecured notes payable," which are reported at amortized cost, all assets and liabilities approximate fair value on the Consolidated Statement of Assets and Liabilities. The carrying value of the line items titled "interest, dividends, and fees receivable," "due from portfolio companies," "receivables from unsettled transactions," "insurance recoveries receivable," "accounts payable, accrued expenses and other liabilities," "base management fee and part I incentive fee payable," "due to FSC CT," "interest payable," "amounts payable to syndication partners," "director fees payable," "payables from unsettled transactions" and "legal settlements payable" approximate fair value due to their short maturities.

Recent Accounting Pronouncements:

In May 2014, the FASB issued *ASU 2014-09, Revenue from Contracts with Customers* ("ASU 2014-09"), which requires an entity to recognize the amount of revenue to which it expects to be entitled for the transfer of promised goods or services to customers. ASU 2014-09 will replace most existing revenue recognition guidance in GAAP when it becomes effective. In March 2016, the FASB issued *ASU 2016-08, Revenue from Contracts with Customers* (*Topic 606*) - *Principal versus Agent Considerations*. This ASU is intended to clarify revenue recognition accounting when a third party is involved in providing goods or services to a customer. In April 2016, the FASB issued *ASU 2016-10, Revenue from Contracts with Customers* (*Topic 606*) - *Identifying Performance Obligations and Licensing*. This ASU is intended to clarify two aspects of Topic 606: identifying performance obligations and licensing implementation guidance. In May 2016, the FASB issued *ASU 2016-12, Revenue from Contracts with Customers* (*Topic 606*) - *Narrow-Scope Improvements and Practical Expedients*. This ASU amends certain aspects of ASU 2014-09, addresses certain implementation issues identified and clarifies the new revenue standards' core revenue recognition principles. The new standards will be effective for the Company on October 1, 2018 and early adoption is permitted on the original effective date of January 1, 2017. The standard permits the use of either the retrospective or cumulative effect transition method. The Company has not yet selected a transition method nor has it determined the effect of this standard on its Consolidated Financial Statements and related disclosures and its ongoing financial reporting.

In August 2014, the FASB issued ASU 2014-15, *Presentation of Financial Statements - Going Concern*, which requires management to evaluate, at each annual and interim reporting period, a company's ability to continue as a going concern within one year of the date the financial statements are issued and provide related disclosures. The Company adopted ASU 2014-16 on a prospective basis during the year ended September 30, 2017 and determined that the adoption did not have a material impact on its Consolidated Financial Statements.

In May 2015, the FASB issued ASU 2015-07, *Disclosures for Investments in Certain Entities That Calculate Net Asset Value per Share (or Its Equivalent)*. The update eliminates the requirement to categorize investments in the fair value hierarchy if their fair value is measured at net asset value (NAV) per share (or its equivalent) using the practical expedient in the FASB's fair value measurement guidance. Public companies are required to apply ASU 2015-07 retrospectively for interim and annual reporting periods beginning after December 15, 2015. Accordingly, the Company adopted ASU 2015-07 during the three months ended December 31, 2016 and determined that the adoption did not have a material impact on its Consolidated Financial Statements.

In January 2016, the FASB issued ASU 2016-01, *Financial Instruments - Overall* ("ASU 2016-01"), which makes limited amendments to the guidance in GAAP on the classification and measurement of financial instruments. The new standard significantly revises an entity's accounting related to (1) the classification and measurement of investments in equity securities and (2) the presentation of certain fair value changes for financial liabilities measured at fair value. It also amends certain disclosure requirements associated with the fair value of financial instruments. ASU 2016-01 is effective for fiscal years beginning after December 15, 2017, including interim periods therein. Early adoption is permitted specifically for the amendments pertaining to the presentation of certain fair value changes for financial liabilities measured at fair value. Early adoption of all other amendments is not permitted. Upon adoption, the Company will be required to make a cumulative-effect adjustment to the Consolidated Statement of Assets and Liabilities as of the beginning of the first reporting period in which the guidance is effective. The Company did not early adopt the new guidance

NOTES TO CONSOLIDATED FINANCIAL STATEMENTS (in thousands, except share and per share amounts, percentages and as otherwise indicated)

during the year ended September 30, 2017. The Company is evaluating the effect that ASU 2016-01 will have on its Consolidated Financial Statements and related disclosures.

In November 2016, the FASB issued ASU 2016-18, *Statement of Cash Flows (Topic 230)* which requires that a statement of cash flows explain the change during the period in the total of cash, cash equivalents, and amounts generally described as restricted cash or restricted cash equivalents. Therefore, amounts generally described as restricted cash and restricted cash equivalents should be included within cash and cash equivalents when reconciling the beginning-of-period and end-of-period total amounts shown on the statement of cash flows. The new guidance is effective for interim and annual periods beginning after December 15, 2017 and early adoption is permitted. The amendment should be adopted retrospectively. The Company did not early adopt the new guidance during the year ended September 30, 2017. The new guidance is not expected to have a material effect on the Company's Consolidated Financial Statements.

Note 3. Portfolio Investments

At September 30, 2017, 177.7% of net assets, or \$1.5 billion, was invested in 125 portfolio companies, including the Company's investment in Class A mezzanine secured deferrable floating rate notes and Class B mezzanine secured deferrable fixed rate notes and limited liability company ("LLC") equity interests in Senior Loan Fund JV I, LLC (together with its consolidated subsidiaries, "SLF JV I"), which had a fair value of \$101.0 million, \$27.6 million and \$5.5 million, respectively. At September 30, 2017, 6.9% of net assets, or \$59.9 million, was invested in cash and cash equivalents (including restricted cash). In comparison, at September 30, 2016, 189.6% of net assets, or \$2.2 billion, was invested in 129 portfolio investments, including the Company's investment in subordinated notes and LLC equity interests in SLF JV I, which had a fair value of \$129.0 million and \$13.7 million, respectively, and 11.4% of net assets, or \$130.4 million, was invested in cash and cash equivalents (including restricted cash). As of September 30, 2017, 78.0% of the Company's portfolio at fair value consisted of senior secured debt investments that were secured by priority liens on the assets of the portfolio companies and 14.4% consisted of subordinated notes, including debt investments in SLF JV I. As of September 30, 2016, 78.0% of the Company's portfolio at fair value consisted of subordinated notes, including debt investments in SLF JV I. As of September 30, 2016, 78.0% of the Company's portfolio at fair value consisted of subordinated notes, including debt investments in SLF JV I. As of September 30, 2016, 78.0% of the Company's portfolio at fair value consisted of subordinated notes, including debt investments in SLF JV I.

The Company also held equity investments in certain of its portfolio companies consisting of common stock, preferred stock, limited partnership interests or LLC equity interests. These instruments generally do not produce a current return but are held for potential investment appreciation and capital gain.

During the years ended September 30, 2017, September 30, 2016 and September 30, 2015, the Company recorded net realized losses on investments and secured borrowings of \$171.8 million, \$125.3 million and \$28.5 million, respectively. During the years ended September 30, 2017, September 30, 2016 and September 30, 2015, the Company recorded net unrealized depreciation on investments and secured borrowings of \$97.8 million, \$48.0 million and \$71.0 million, respectively.

The composition of the Company's investments as of September 30, 2017 and September 30, 2016 at cost and fair value was as follows:

		Septemb	er 30,	2017	 Septemb	er 30,	2016
	Cost Fair			Fair Value	Cost		Fair Value
Investments in debt securities	\$	1,426,301	\$	1,296,138	\$ 1,960,581	\$	1,845,808
Investments in equity securities		186,521		111,421	162,343		176,970
Debt investments in SLF JV I		128,671		128,671	144,841		129,004
Equity investment in SLF JV I		16,172		5,525	16,093		13,709
Total	\$	1,757,665	\$	1,541,755	\$ 2,283,858	\$	2,165,491

The composition of the Company's debt investments as of September 30, 2017 and September 30, 2016 at fixed rates and floating rates was as follows:

	 Septemb	er 30, 2017	 Septembe	er 30, 2016
	Fair Value	% of Debt Portfolio	Fair Value	% of Debt Portfolio
Fixed rate debt securities	\$ 233,869	16.41%	\$ 376,207	19.05%
Floating rate debt securities, including debt investments in				
SLF JV I	1,190,940	83.59	1,598,605	80.95
Total	\$ 1,424,809	100.00%	\$ 1,974,812	100.00%

NOTES TO CONSOLIDATED FINANCIAL STATEMENTS

(in thousands, except share and per share amounts, percentages and as otherwise indicated)

The following table presents the financial instruments carried at fair value as of September 30, 2017 on the Company's Consolidated Statement of Assets and Liabilities for each of the three levels of hierarchy established by ASC 820:

	Level 1		Level 2	Level 3]	Measured at Net Asset Value (a)	Total
Investments in debt securities (senior secured)	\$ 	\$	142,257	\$ 1,060,442	\$	_	\$ 1,202,699
Investments in debt securities (subordinated, including debt investments in SLF JV I)	_		41,778	180,331		_	222,109
Investments in equity securities (preferred)	_		_	16,445		—	16,445
Investments in equity securities (common, including LLC equity interests of SLF JV I)	_		_	69,164		31,338	100,502
Total investments at fair value	 	-	184,035	 1,326,382	_	31,338	 1,541,755
Cash and cash equivalents	53,018			_		—	53,018
Total assets at fair value	\$ 53,018	\$	184,035	\$ 1,326,382	\$	31,338	\$ 1,594,773
Secured borrowings relating to senior secured debt investments	 			 13,256			 13,256
Total liabilities at fair value	\$ _	\$		\$ 13,256	\$	_	\$ 13,256

(a) In accordance with ASC 820-10, certain investments that are measured using the net asset value per share (or its equivalent) as a practical expedient for fair value have not been classified in the fair value hierarchy. These investments are generally not redeemable. The fair value amounts presented in this table are intended to permit reconciliation of the fair value hierarchy to the amounts presented in the Consolidated Statements of Assets and Liabilities.

The following table presents the financial instruments carried at fair value as of September 30, 2016 on the Company's Consolidated Statement of Assets and Liabilities for each of the three levels of hierarchy established by ASC 820:

	Level 1	Level 2	Level 3	ľ	Measured at Net Asset Value (a)		Total
Investments in debt securities (senior secured)	\$ 	\$ _	\$ 1,689,535	\$	_	\$	1,689,535
Investments in debt securities (subordinated, including debt investments in SLF JV I)	_	_	285,277		_		285,277
Investments in equity securities (preferred)	_	_	47,749		_		47,749
Investments in equity securities (common, including LLC equity interests of SLF JV I)	_	_	106,540		36,390		142,930
Total investments at fair value	_	_	2,129,101		36,390		2,165,491
Cash and cash equivalents	117,923	_	_		_		117,923
Total assets at fair value	\$ 117,923	\$ _	\$ 2,129,101	\$	36,390	\$	2,283,414
Secured borrowings relating to senior secured debt investments	 _	 _	18,400		_	_	18,400
Total liabilities at fair value	\$ _	\$ _	\$ 18,400	\$		\$	18,400

(a) In accordance with ASC 820-10, certain investments that are measured using the net asset value per share (or its equivalent) as a practical expedient for fair value have not been classified in the fair value hierarchy. These investments are generally not redeemable. The fair value amounts presented in this table are intended to permit reconciliation of the fair value hierarchy to the amounts presented in the Consolidated Statements of Assets and Liabilities.

When a determination is made to classify a financial instrument within Level 3 of the valuation hierarchy, the determination is based upon the fact that the unobservable factors are significant to the overall fair value measurement. However, Level 3 financial instruments typically include, in addition to the unobservable or Level 3 components, observable components (i.e. components that are actively quoted and can be validated by external sources). Accordingly, the appreciation (depreciation) in the tables below includes changes in fair value due in part to observable factors that are part of the valuation methodology.

NOTES TO CONSOLIDATED FINANCIAL STATEMENTS

(in thousands, except share and per share amounts, percentages and as otherwise indicated)

The following table provides a roll-forward in the changes in fair value from September 30, 2016 to September 30, 2017 for all investments and secured borrowings for which the Company determined fair value using unobservable (Level 3) factors:

				In	vestments			L	iabilities
	Sei	nior Secured Debt	Subordinated bt (including debt estments in SLF JV I)		Preferred Equity	Common Equity	Total		Secured prrowings
Fair value as of September 30, 2016	\$	1,689,535	\$ 285,277	\$	47,749	\$ 106,540	\$ 2,129,101	\$	18,400
New investments & net revolver activity		329,904	127,844		—	58,272	516,020		_
Redemptions/repayments/sales		(807,528)	(227,711)		(652)	(37,264)	(1,073,155)		(5,440)
Net accrual of PIK interest income		1,640	3,675		1,470	_	6,785		_
Accretion of OID		12,178	_		_	_	12,178		
Net change in unearned income		150	36		_	_	186		_
Net unrealized appreciation (depreciation) on investments		(10,533)	11,052		(25,170)	(67,653)	(92,304)		_
Net unrealized appreciation on secured borrowings		_	—		—	_	—		296
Realized loss on investments		(154,904)	(19,842)		(6,952)	9,269	(172,429)		_
Fair value as of September 30, 2017	\$	1,060,442	\$ 180,331	\$	16,445	\$ 69,164	\$ 1,326,382	\$	13,256
Net unrealized appreciation (depreciation) relating to Level 3 assets & liabilities still held as of September 30, 2017 and reported within net unrealized appreciation (depreciation) on investments and net unrealized (appreciation) depreciation on secured borrowings in the Consolidated Statement of Operations for the year ended September 30, 2017	\$	(101,985)	\$ (4,491)	\$	(15,049)	\$ (47,501)	\$ (169,026)	\$	296

The following table provides a roll-forward in the changes in fair value from September 30, 2015 to September 30, 2016 for all investments for which the Company determined fair value using unobservable (Level 3) factors:

					In	vestments				L	iabilities
	Sei	nior Secured Debt	sı	Subordinated Debt (including ubordinated notes of SLF JV I)		Preferred Equity	-	Common uity (including LLC equity terests of SLF JV I)	Total		Secured rrowings
Fair value as of September 30, 2015	\$	1,893,135	\$	359,028	\$	30,806	\$	85,179	\$ 2,368,148	\$	21,182
New investments & net revolver activity		737,729		14,962		22,073		35,367	810,131		_
Redemptions/repayments/sales		(822,881)		(59,025)		(761)		(11,413)	(894,080)		(2,858)
Net accrual of PIK interest income		6,254		3,449		2,249		_	11,952		_
Accretion of original issue discount		4,248		_		_		_	4,248		_
Net change in unearned income		554		78		_		_	632		_
Net unrealized appreciation (depreciation) on investments		(51,112)		9,946		(6,305)		1,751	(45,720)		—
Net unrealized appreciation on secured borrowings		_		_		_		—	—		76
Realized loss on investments		(78,392)		(43,161)		(313)		(4,344)	(126,210)		_
Fair value as of September 30, 2016	\$	1,689,535	\$	285,277	\$	47,749	\$	106,540	\$ 2,129,101	\$	18,400
Net unrealized appreciation (depreciation) relating to Level 3 assets & liabilities still held as of September 30, 2016 and reported within net unrealized depreciation on investments and net unrealized (appreciation) depreciation on secured borrowings in the Consolidated Statement of Operations for the year ended September 30, 2016	\$	(111,957)	\$	(35,015)	\$	(1,492)	\$	829	\$ (147,635)	\$	76

NOTES TO CONSOLIDATED FINANCIAL STATEMENTS (in thousands, except share and per share amounts, percentages and as otherwise indicated)

Significant Unobservable Inputs for Level 3 Investments

The following table provides quantitative information related to the significant unobservable inputs for Level 3 investments and secured borrowings, which are carried at fair value, as of September 30, 2017:

Asset	1	Fair Value	Valuation Technique	Unobservable Input		Rang	e		Weighted Average (c)
Senior secured debt	\$	632,835	Market yield technique	Capital structure premium	(a)	0.0%		2.0%	0.7%
				Tranche specific risk premium/(discount)	(a)	(2.5)%	-	10.5%	2.9%
				Size premium	(a)	0.5%	-	2.0%	1.0%
				Industry premium/(discount)	(a)	(1.2)%	-	2.6%	0.4%
		58,815	Enterprise value technique	Revenue multiple	(b)	0.2x	-	0.6x	0.5x
		107,313	Enterprise value technique	EBITDA multiple	(b)	0.1x	-	7.2x	4.6x
		98,800	Transactions precedent technique	Transaction price	(d)	N/A	-	N/A	N/A
		162,679	Market quotations	Broker quoted price	(e)	N/A	-	N/A	N/A
Subordinated debt		40,825	Market yield technique	Capital structure premium	(a)	2.0%	-	2.0%	2.0%
				Tranche specific risk premium	(a)	1.8%	-	5.9%	3.4%
				Size premium	(a)	2.0%	-	2.0%	2.0%
				Industry premium/(discount)	(a)	(0.5)%	-	2.6%	0.6%
		10,835	Enterprise value technique	EBITDA multiple	(b)	6.3x	-	7.0x	6.4x
SLF JV I debt investments		128,671	Enterprise value technique	N/A	(f)	N/A	-	N/A	N/A
Preferred & common equity		85,609	Enterprise value technique	EBITDA multiple	(b)	0.1x	-	15.6x	6.8x
				Revenue multiple	(b)	0.9x		10.9x	2.7x
Total	\$	1,326,382							
Secured borrowings		13,256	Market yield technique	Tranche specific risk premium (discount)	(a)	(2.0)%	-	6.5%	5.7%
				Size premium	(a)	2.0%	-	2.0%	2.0%
				Industry premium	(a)	0.2%	-	0.2%	0.2%
Total	\$	13,256							
Total	Э	13,230							

Used when market participant would take into account this premium or discount when pricing the investment or secured borrowings. (a)

(b) Used when market participant would use such multiples when pricing the investment.

Weighted averages are calculated based on fair value of investments or secured borrowings. (c)

(d)

Used when there is an observable transaction or pending event for the investment. The Company generally uses prices provided by an independent pricing service which are non-binding indicative prices on or near the valuation date as the primary basis for the fair value determinations for quoted senior secured debt investments. Since these prices are non-binding, they may not be indicative of fair value. Each quoted price is evaluated by the Audit Committee of the Company's Board of Directors in conjunction with additional information compiled by the Investment Adviser, including financial performance, recent business (e) developments and various other factors.

The Company determined the value based on the total assets less the total liabilities senior to the mezzanine notes held at SLF JV I under the enterprise value technique. (f)

NOTES TO CONSOLIDATED FINANCIAL STATEMENTS

(in thousands, except share and per share amounts, percentages and as otherwise indicated)

The following table provides quantitative information related to the significant unobservable inputs for Level 3 investments and secured borrowings, which are carried at fair value, as of September 30, 2016:

Asset	1	Fair Value	Valuation Technique	Unobservable Input		Ran	Weighted Average (c)		
Senior secured debt	\$ 1,096,434 Market yield technique		Market yield technique	Capital structure premium	(a)	0.0%	-	2.0%	0.8%
				Tranche specific risk premium/(discount)	(a)	(4.5)%	-	8.0%	1.2%
				Size premium	(a)	0.5%	-	2.0%	1.1%
				Industry premium/(discount)	(a)	(1.9)%	-	5.4%	(0.1)%
		107,745	Enterprise value technique	Weighted average cost of capital		16.0%	-	35.0%	20.5%
				Company specific risk premium	(a)	1.0%	-	20.0%	2.5%
				Revenue growth rate		(19.6)%	-	32.0%	(10.2)%
				EBITDA multiple	(b)	6.7x	-	6.7x	6.7x
				Revenue multiple	(b)	0.7x		0.7x	0.7x
		206,141	Transactions precedent technique	Transaction price	(d)	N/A	-	N/A	N/A
		279,215	Market quotations	Broker quoted price	(e)	N/A	-	N/A	N/A
Subordinated debt		142,691	Market yield technique	Capital structure premium	(a)	2.0%	-	2.0%	2.0%
				Tranche specific risk premium/(discount)	(a)	1.0%	-	4.0%	2.8%
				Size premium	(a)	0.5%	-	2.0%	1.0%
				Industry premium/(discount)	(a)	(1.3)%	-	1.1%	0.1%
		13,582	Enterprise value technique	Weighted average cost of capital		19.0%	-	23.0%	20.0%
				Company specific risk premium	(a)	2.0%	-	15.0%	5.2%
				Revenue growth rate		(2.9)%	-	(2.9)%	(2.9)%
				Revenue multiple	(b)	1.4x	-	1.4x	1.4x
SLF JV I debt investments		129,004	Market yield technique	Capital structure premium	(a)	2.0%	-	2.0%	2.0%
				Tranche specific risk discount	(a)	(1.2)%	-	(1.2)%	(1.2)%
				Size premium	(a)	2.0%	-	2.0%	2.0%
				Industry premium	(a)	1.9%	-	1.9%	1.9%
Preferred & common equity		154,289	Enterprise value technique	Weighted average cost of capital		9.0%	-	35.0%	15.6%
				Company specific risk premium	(a)	1.0%	-	20.0%	2.2%
				Revenue growth rate		0.9%	-	156.0%	32.5%
				EBITDA multiple	(b)	1.0x	-	18.0x	8.5x
				Revenue multiple	(b)	0.7x		15.9x	8.1x
Total	\$	2,129,101							
Secured borrowings	\$	18,400	Market yield technique	Capital structure premium	(a)	0.0%	-	1.0%	0.8%
				Tranche specific risk discount	(a)	(4.5)%	-	(0.5)%	(1.2)%
				Size premium	(a)	2.0%	-	2.0%	2.0%
				Industry premium	(a)	1.0%	-	1.0%	1.0%
Total	\$	18,400							

Used when market participant would take into account this premium or discount when pricing the investment or secured borrowings. Used when market participant would use such multiples when pricing the investment. (a) (b)

Weighted averages are calculated based on fair value of investments or secured borrowings.

(c) (d)

Used whethere is an observable transaction or pending event for the investment. The Company generally uses prices provided by an independent pricing service which are non-binding indicative prices on or near the valuation date as the primary basis for the fair value (e) determinations for quoted senior secured debt investments. Since these prices are non-binding, they may not be indicative of fair value. Each quoted price is evaluated by the Audit Committee of the Company's Board of Directors in conjunction with additional information compiled by the Company, including financial performance, recent business developments and various other factors.

NOTES TO CONSOLIDATED FINANCIAL STATEMENTS

(in thousands, except share and per share amounts, percentages and as otherwise indicated)

Under the market yield technique, the significant unobservable inputs used in the fair value measurement of the Company's investments in debt securities and secured borrowings are capital structure premium, tranche specific risk premium (discount), size premium and industry premium (discount). Increases or decreases in any of those inputs in isolation may result in a lower or higher fair value measurement, respectively.

Under the enterprise value technique, the significant unobservable input used in the fair value measurement of the Company's investments in debt or equity securities is the EBITDA/Revenue multiple. Increases or decreases in the valuation multiples in isolation may result in a higher or lower fair value measurement, respectively.

Financial Instruments Disclosed, But Not Carried, At Fair Value

The following table presents the carrying value and fair value of the Company's financial liabilities disclosed, but not carried, at fair value as of September 30, 2017 and the level of each financial liability within the fair value hierarchy:

	Carrying Value	Fair Value	Level 1	Level 2	Level 3
Credit facilities payable	\$ 255,995	\$ 255,995	\$ _	\$ _	\$ 255,995
Unsecured notes payable (net of unamortized financing costs)	406,115	414,067		163,517	250,550
Total	\$ 662,110	\$ 670,062	\$ _	\$ 163,517	\$ 506,545

The following table presents the carrying value and fair value of the Company's financial liabilities disclosed, but not carried, at fair value as of September 30, 2016 and the level of each financial liability within the fair value hierarchy:

	Carrying Value	Fair Value	I	Level 1	Level 2	Level 3
Credit facilities payable	\$ 516,295	\$ 516,295	\$		\$ _	\$ 516,295
SBA debentures payable (net of unamortized financing costs)	210,011	198,536		_	—	198,536
Unsecured notes payable (net of unamortized financing costs)	404,630	422,307		_	165,444	256,863
Total	\$ 1,130,936	\$ 1,137,138	\$	_	\$ 165,444	\$ 971,694

The carrying values of credit facilities payable approximate their fair values due to their variable interest rates and are included in Level 3 of the hierarchy.

The Company uses the non-binding indicative quoted price as of the valuation date to estimate the fair value of its 4.875% unsecured notes due 2019, which are included in Level 3 of the hierarchy.

The Company uses the unadjusted quoted price as of the valuation date to calculate the fair value of its 5.875% unsecured notes due 2024 and its 6.125% unsecured notes due 2028, which, as of September 30, 2017, traded under the symbol "FSCE" on the New York Stock Exchange and the symbol "FSCFL" on the NASDAQ Global Select Market, respectively. Although these securities are publicly traded, the market is relatively inactive, and accordingly, these securities are included in Level 2 of the hierarchy. As of October 17, 2017, the company's 5.875% unsecured notes due 2024 and its 6.125% unsecured notes due 2028, trade under the symbol "OSLE" on the New York Stock Exchange and the symbol "OCSLL" on the NASDAQ Global Select Market, respectively.

The Company utilizes the market yield technique to estimate the fair values of its SBA debentures payable, which are included in Level 3 of the hierarchy as of September 30, 2016. Under the market yield technique, the Company uses market yield models to determine the present value of the future cash flow streams for the debentures. The Company reviews various sources of data involving investments with similar characteristics and assesses the information in the valuation process.

NOTES TO CONSOLIDATED FINANCIAL STATEMENTS

(in thousands, except share and per share amounts, percentages and as otherwise indicated)

Portfolio Composition

Summaries of the composition of the Company's investment portfolio at cost as a percentage of total investments and at fair value as a percentage of total investments and total net assets are shown in the following tables:

	Septembe	r 30, 2017	September 30, 2016					
Cost:		% of Total Investments			% of Total Investments			
Senior secured debt	\$ 1,313,432	74.73%	\$	1,789,532	78.36%			
Subordinated debt	112,869	6.42		171,049	7.49			
Debt investments in SLF JV I	128,671	7.32		144,841	6.34			
LLC equity interests of SLF JV I	16,172	0.92		16,093	0.70			
Purchased equity	112,558	6.40		82,516	3.61			
Equity grants	48,805	2.78		54,702	2.40			
Limited partnership interests	25,158	1.43		25,125	1.10			
Total	\$ 1,757,665	100.00%	\$	2,283,858	100.00%			

		September 30, 2017		September 30, 2016							
Fair Value:		% of Total Investments	% of Total Net Assets		% of Total Investments	% of Total Net Assets					
Senior secured debt	\$ 1,202,699	78.01%	138.61%	\$ 1,689,535	78.02%	147.91%					
Subordinated debt	93,438	6.06	10.77	156,273	7.22	13.68					
Debt investments in SLF JV I	128,671	8.35	14.83	129,004	5.96	11.29					
LLC equity interests of SLF JV I	5,525	0.36	0.64	13,709	0.63	1.20					
Purchased equity	78,655	5.10	9.07	114,047	5.27	9.98					
Equity grants	6,954	0.45	0.80	40,241	1.86	3.52					
Limited partnership interests	25,813	1.67	2.97	22,682	1.04	1.99					
Total	\$ 1,541,755	100.00%	177.69%	\$ 2,165,491	100.00%	189.57%					

NOTES TO CONSOLIDATED FINANCIAL STATEMENTS

(in thousands, except share and per share amounts, percentages and as otherwise indicated)

The Company primarily invests in portfolio companies located in North America. The geographic composition is determined by the location of the corporate headquarters of the portfolio company, which may not be indicative of the primary source of the portfolio company's business. The following tables show the portfolio composition by geographic region at cost as a percentage of total investments and at fair value as a percentage of total investments and total net assets:

	Septembe	er 30, 2017	September 30, 2016			
Cost:		% of Total Investments		% of Total Investments		
Northeast U.S.	\$ 648,105	36.87%	\$ 660,616	28.92%		
West U.S.	328,673	18.70	470,700	20.61		
Southwest U.S.	271,484	15.45	416,060	18.22		
Midwest U.S.	258,895	14.73	320,368	14.03		
Southeast U.S.	176,460	10.04	308,770	13.52		
International	62,649	3.56	107,344	4.70		
Northwest U.S.	11,399	0.65	_	_		
Total	\$ 1,757,665	100.00%	\$ 2,283,858	100.00%		

	September 30, 2017					September 30, 2016			
Fair Value:			% of Total Investments	% of Total Net Assets			% of Total Investments	% of Total Net Assets	
Northeast U.S.	\$	539,803	35.01%	62.22%	\$	607,240	28.03%	53.15%	
West U.S.		297,716	19.31	34.31%		452,078	20.88	39.58%	
Southwest U.S.		224,233	14.54	25.84%		406,307	18.76	28.32%	
Midwest U.S.		224,111	14.54	25.83%		263,434	12.17	23.06%	
Southeast U.S.		179,460	11.64	20.68%		323,481	14.94	35.57%	
International		64,780	4.20	7.47%		112,951	5.22	9.89%	
Northwest U.S.		11,652	0.76	1.34%		_	_	_	
Total	\$	1,541,755	100.00%	177.69%	\$	2,165,491	100.00%	189.57%	

NOTES TO CONSOLIDATED FINANCIAL STATEMENTS (in thousands, except share and per share amounts, percentages and as otherwise indicated)

The composition of the Company's portfolio by industry at cost as a percentage of total investments and at fair value as a percentage of total investments and total net assets as of September 30, 2017 and September 30, 2016 was as follows:

	September	r 30, 2017	September	er 30, 2016	
Cost:		% of Total Investments		% of Total Investments	
Internet software & services	\$ 270,192	15.37% \$	361,396	15.80%	
Healthcare services	210,527	11.98	379,250	16.60	
Multi-sector holdings (1)	173,427	9.87	178,113	7.80	
Healthcare equipment	99,614	5.67	119,705	5.24	
Advertising	84,720	4.82	170,517	7.47	
Data processing & outsourced services	77,673	4.42	83,988	3.68	
Construction & engineering	67,879	3.86	66,337	2.90	
Pharmaceuticals	60,810	3.46	59,521	2.61	
Specialty stores	58,530	3.33	46,618	2.04	
Airlines	57,602	3.28	71,067	3.11	
Application software	51,444	2.93	48,581	2.13	
Education services	50,013	2.85	23,568	1.03	
Environmental & facilities services	49,902	2.84	99,054	4.34	
Research & consulting services	37,952	2.16	63,137	2.76	
Air freight and logistics	32,530	1.85	31,657	1.39	
Leisure facilities	30,931	1.76	33,981	1.49	
Integrated telecommunication services	30,840	1.75	56,343	2.47	
Housewares & specialties	29,852	1.70	—	—	
Oil & gas equipment services	27,598	1.57	45,646	2.00	
Casinos & gaming	23,309	1.33	—	—	
Consumer electronics	23,176	1.32	24,870	1.09	
Home improvement retail	22,944	1.31	24,352	1.07	
Diversified support services	22,724	1.29	85,144	3.73	
Auto parts & equipment	21,191	1.21	16,643	0.73	
Industrial machinery	15,074	0.86	46,517	2.04	
Distributors	14,963	0.85	—	—	
Security & alarm services	13,214	0.75	13,520	0.59	
Real Estate Services	13,011	0.74	—	—	
Other diversified financial services	12,079	0.69	14,794	0.65	
Hypermarkets & super centers	11,979	0.68	—	—	
Precious metals & minerals	7,459	0.42	_	_	
Thrift & mortgage finance	7,240	0.41	7,946	0.35	
Trucking	7,081	0.40	—	—	
Computer & electronics retail	6,399	0.36	—	—	
Multi-utilities	6,201	0.35	—	—	
Commercial printing	5,983	0.34	6,090	0.27	
Apparel, accessories & luxury goods	5,165	0.29	15,694	0.69	
Restaurants	4,910	0.28	4,951	0.22	
Food retail	4,176	0.24	4,169	0.18	
IT consulting & other services	4,127	0.23	51,868	2.27	
Specialized finance	3,224	0.18	_	_	
Food distributors	<u> </u>	_	11,903	0.52	
Specialized consumer services			9,014	0.39	
Healthcare technology		—	7,904	0.35	
Total	\$ 1,757,665	100.00% \$	2,283,858	100.00%	

NOTES TO CONSOLIDATED FINANCIAL STATEMENTS (in thousands, except share and per share amounts, percentages and as otherwise indicated)

		September 30, 201	7		September 30, 201	6
Fair Value:		% of Total Investments	% of Total Net Assets		% of Total Investments	% of Total Net Assets
Internet software & services	\$ 265,076	17.20%	30.56%	\$ 326,665	15.09%	28.56%
Multi-sector holdings (1)	164,511	10.67	18.96	159,549	7.37	13.97
Healthcare services	93,912	6.09	10.82	360,937	16.64	31.60
Advertising	83,648	5.43	9.64	149,337	6.90	13.07
Healthcare equipment	72,922	4.73	8.40	120,827	5.58	10.58
Data processing & outsourced services	68,314	4.43	7.87	80,435	3.71	7.04
Pharmaceuticals	62,770	4.07	7.23	60,517	2.79	5.30
Airlines	59,511	3.86	6.86	77,046	3.56	6.74
Specialty stores	56,867	3.69	6.55	45,233	2.09	3.96
Application software	53,905	3.50	6.21	50,799	2.35	4.45
Environmental & facilities services	50,659	3.29	5.84	100,852	4.66	8.83
Construction & engineering	50,269	3.26	5.79	62,740	2.90	5.49
Research & consulting services	38,531	2.50	4.44	63,404	2.93	5.55
Education services	38,254	2.48	4.41	19,745	0.91	1.73
Leisure facilities	32,591	2.11	3.76	34,486	1.59	3.02
Integrated telecommunication services	31,358	2.03	3.61	53,092	2.45	4.65
Housewares & specialties	29,775	1.93	3.43		0.00	_
Oil & gas equipment services	28,347	1.84	3.27	16,783	0.78	1.47
Home improvement retail	24,784	1.61	2.86	26,141	1.21	2.29
Consumer electronics	24,066	1.56	2.77	25,180	1.16	2.20
Casinos & gaming	23,495	1.52	2.71		0.00	_
Diversified support services	22,554	1.46	2.60	75,720	3.50	6.63
Auto parts & equipment	21,715	1.41	2.50	18,688	0.86	1.64
Industrial machinery	15,004	0.97	1.73	51,581	2.38	4.52
Distributors	14,829	0.96	1.71		0.00	_
Security & alarm services	13,103	0.85	1.51	13,776	0.64	1.21
Real Estate Services	13,014	0.84	1.50		0.00	_
Other diversified financial services	11,646	0.76	1.34	14,777	0.68	1.29
Hypermarkets & super centers	11,504	0.75	1.33		_	_
Precious metals & minerals	7,464	0.48	0.86		_	_
Trucking	7,106	0.46	0.82		_	—
Computer & electronics retail	6,498	0.42	0.75	—	—	—
Multi-utilities	6,255	0.41	0.72	—	—	—
Thrift & mortgage finance	6,129	0.40	0.71	5,846	0.27	0.51
Commercial printing	6,045	0.39	0.70	6,127	0.28	0.54
Leisure products	5,900	0.38	0.68	34,981	1.62	3.06
Restaurants	4,917	0.32	0.57	4,985	0.23	0.44
Food retail	4,251	0.28	0.49	4,214	0.19	0.37
IT consulting & other services	3,927	0.25	0.45	51,460	2.38	4.51
Specialized finance	3,278	0.21	0.38	_	_	_
Air freight and logistics	1,810	0.12	0.21	7,046	0.33	0.62
Apparel, accessories & luxury goods	1,241	0.08	0.14	14,620	0.68	1.28
Food distributors	_	_	_	11,400	0.53	1.00
Specialized consumer services	_	—	_	9,082	0.42	0.80
Healthcare technology				7,420	0.34	0.65
Total	\$ 1,541,755	100.00%	177.69%	\$ 2,165,491	100.00%	189.57%

NOTES TO CONSOLIDATED FINANCIAL STATEMENTS (in thousands, except share and per share amounts, percentages and as otherwise indicated)

(1) This industry includes the Company's investment in SLF JV I.

The Company's investments are generally in small and mid-sized companies in a variety of industries. As of September 30, 2017 and September 30, 2016, the Company had no single investment that represented greater than 10% of the total investment portfolio at fair value. Income, consisting of interest, dividends, fees, other investment income and realization of gains or losses, can fluctuate upon repayment or sale of an investment and in any given year can be highly concentrated among several investments. For the years ended September 30, 2017, September 30, 2016 and September 30, 2015, no individual investment produced investment income that exceeded 10% of total investment income.

Senior Loan Fund JV I LLC

In May 2014, the Company entered into an LLC agreement with Trinity Universal Insurance Company, a subsidiary of Kemper Corporation ("Kemper"), to form SLF JV I. On July 1, 2014, SLF JV I began investing in senior secured loans of middle-market companies and other corporate debt securities. The Company co-invests in these securities with Kemper through its investment in SLF JV I. SLF JV I is managed by a four person Board of Directors, two of whom are selected by the Company and two of whom are selected by Kemper. All portfolio decisions and investment decisions in respect of SLF JV I must be approved by the SLF JV I investment committee, which consists of one representative selected by the Company and one representative selected by Kemper (with approval from a representative of each required). As of September 30, 2017, SLF JV I is capitalized pro rata with LLC equity interests as transactions are completed and may be capitalized with additional mezzanine notes issued to the Company and Kemper owned, in the aggregate, 87.5% and 12.5%, respectively, of the LLC equity interests of SLF JV I. As of September 30, 2017 and September 30, 2016, the Company owned 87.5% of the outstanding mezzanine notes and subordinated notes, respectively, and Kemper owned 12.5% of the outstanding mezzanine notes and subordinated notes, respectively.

The Company has determined that SLF JV I is an investment company under ASC 946, however, in accordance with such guidance, the Company generally will not consolidate its investment in a company other than a wholly-owned investment company subsidiary or a controlled operating company whose business consists of providing services to the Company. Accordingly, the Company does not consolidate its non-controlling interest in SLF JV I.

SLF JV I has a senior revolving credit facility with Deutsche Bank AG, New York Branch ("Deutsche Bank I facility") with a stated maturity date of July 1, 2019, which permitted up to \$200.0 million of borrowings as of September 30, 2017 and September 30, 2016. Borrowings under the Deutsche Bank I facility bear interest at a rate equal to the 3-month LIBOR plus 2.50% per annum with no LIBOR floor. Under the Deutsche Bank I facility, \$71.5 million and \$100.0 million was outstanding as of September 30, 2017 and September 30, 2016, respectively.

SLF JV I also has an additional \$200.0 million senior credit facility with Deutsche Bank AG, New York Branch (the "Deutsche Bank II facility"). On June 29, 2017, the Deutsche Bank II facility was assigned by Credit Suisse AG, Cayman Islands Branch to Deutsche Bank AG, New York Branch. Prior to June 29, 2017, this credit facility was administered by Credit Suisse AG, Cayman Islands Branch. Accordingly, SLF JV I's total senior debt capacity was \$400.0 million as of September 30, 2017. The Deutsche Bank II facility has a maturity date of July 7, 2023 and borrowings under the facility bear interest at a rate equal to LIBOR plus 2.50% per annum with no LIBOR floor. As of September 30, 2017 and September 30, 2016, there were \$41.6 million and \$67.0 million of borrowings outstanding under the Deutsche Bank II facility, respectively.

As of September 30, 2017, borrowings under the Deutsche Bank I facility and the Deutsche Bank II facility were secured by all of the assets of the respective special purpose financing vehicles of SLF JV I.

As of September 30, 2017 and September 30, 2016, SLF JV I had total assets of \$276.8 million and \$338.5 million. As of September 30, 2017, the Company's investment in SLF JV I consisted of LLC equity interests of \$5.5 million, at fair value, and Class A mezzanine secured deferrable floating rate notes and Class B mezzanine secured deferrable fixed rate notes of \$101.0 million and \$27.6 million, at fair value, respectively. As of September 30, 2016, the Company's investment in SLF JV I consisted of LLC equity interests of \$13.7 million and subordinated notes of \$129.0 million, at fair value. In connection with the restructuring in December 2016 of the Company's and Kemper's investment in SLF JV I, the Company and Kemper exchanged their holdings of subordinated notes of SLF JV I for the mezzanine notes issued by SLF Repack Issuer 2016 LLC, a newly formed, wholly owned special purpose issuer subsidiary of SLF JV I, which are secured by SLF JV I's LLC equity interests in the special purpose entities serving as borrowers under the Deutsche Bank I facility described above. The mezzanine notes are senior in right of payment to the SLF JV I LLC equity interests and any contributions made by the Company to fund investments of SLF JV I through SLF Repack Issuer 2016 LLC. SLF JV I's portfolio consisted of middle-market and other corporate debt securities of 32 and 37 "eligible portfolio companies" (as defined in Section

NOTES TO CONSOLIDATED FINANCIAL STATEMENTS

(in thousands, except share and per share amounts, percentages and as otherwise indicated)

2(a)(46) of the 1940 Act) as of September 30, 2017 and September 30, 2016, respectively. The portfolio companies in SLF JV I are in industries similar to those in which the Company may invest directly.

As of September 30, 2017 and September 30, 2016, the Company and Kemper had funded approximately \$165.5 million and \$183.9 million, respectively, to SLF JV I, of which \$144.8 million and \$160.9 million, respectively, was from the Company. As of September 30, 2017, the Company and Kemper had the option to fund additional mezzanine notes, subject to additional equity funding to SLF JV I. As of September 30, 2016, the Company had commitments to fund subordinated notes to SLF JV I of \$157.5 million, of which \$12.7 million was unfunded. As of September 30, 2017 and September 30, 2016, the Company had commitments to fund LLC equity interests in SLF JV I of \$17.5 million, of which \$1.3 million and \$1.4 million was unfunded, respectively.

Below is a summary of SLF JV I's portfolio, followed by a listing of the individual loans in SLF JV I's portfolio as of September 30, 2017 and September 30, 2016:

	September 30, 2017	September 30, 2016
Senior secured loans (1)	\$245,063	\$324,406
Weighted average interest rate on senior secured loans (2)	7.70%	7.84%
Number of borrowers in SLF JV I	32	37
Largest exposure to a single borrower (1)	\$18,374	\$19,775
Total of five largest loan exposures to borrowers (1)	\$82,728	\$93,926

(1) At principal amount.

(2) Computed using the annual interest rate on accruing senior secured loans.

SLF JV I Portfolio as of September 30, 2017

Portfolio Company	Industry	Investment Type	Maturity Date	Current Interest Rate(1)(4)	Cash Interest Rate	Principal	Cost	Fair Val (2)	lue
AdVenture Interactive, Corp. (3)	Advertising	927 Common Stock Shares					\$ 1,088	\$ 1,4	12
Allied Universal Holdco LLC (3)	Security & alarm services	First Lien	7/28/2022	LIBOR+3.75% (1% floor)	5.08%	\$ 6,982	7,040	6,9	76
Ameritox Ltd. (3)(5)	Healthcare services	First Lien	4/11/2021	LIBOR+5% (1% floor) 3% PIK	6.33%	5,759	5,638	6	68
		301,913.06 Class B Preferred Units					302		_
		928.96 Class A Common Units					5,474		
Total Ameritox, Ltd.						5,759	11,414	6	68
BeyondTrust Software, Inc. (3)	Application software	First Lien	9/25/2019	LIBOR+7% (1% floor)	8.33%	15,330	15,231	15,3	29
BJ's Wholesale Club, Inc. (3)	Hypermarkets & super centers	First Lien	1/26/2024	LIBOR+3.75% (1% floor)	4.99%	4,988	4,993	4,7	93
Compuware Corporation	Internet software & services	First Lien B3	12/15/2021	LIBOR+4.25% (1% floor)	5.49%	11,154	11,041	11,2	93
DFT Intermediate LLC (3)	Specialized finance	First Lien	3/1/2023	LIBOR+5.5% (1% floor)	6.74%	10,723	10,474	10,6	52
Digital River, Inc.	Internet software & services	First Lien	2/12/2021	LIBOR+6.5% (1% floor)	7.82%	4,524	4,541	4,5	46
Dodge Data & Analytics LLC (3)	Data processing & outsourced services	First Lien	10/31/2019	LIBOR+8.75% (1% floor)	10.13%	9,339	9,372	8,7	44
DTZ U.S. Borrower, LLC (3)	Real estate services	First Lien	11/4/2021	LIBOR+3.25% (1% floor)	4.57%	6,964	6,998	6,9	90
Edge Fitness, LLC	Leisure facilities	First Lien	12/31/2019	LIBOR+7.75% (1% floor)	9.05%	10,600	10,602	10,6	00
EOS Fitness Opco Holdings, LLC (3)	Leisure facilities	First Lien	12/30/2019	LIBOR+8.75% (0.75% floor)	9.99%	18,374	18,182	18,5	57
Everi Payments Inc.(3)	Casinos & gaming	First Lien	5/9/2024	LIBOR+4.5% (1% floor)	5.74%	4,988	4,964	5,0	39
Falmouth Group Holdings Corp.	Specialty chemicals	First Lien	12/13/2021	LIBOR+6.75% (1% floor)	8.08%	4,610	4,578	4,6	10

NOTES TO CONSOLIDATED FINANCIAL STATEMENTS (in thousands, except share and per share amounts, percentages and as otherwise indicated)

Portfolio Company	Industry	Investment Type	Maturity Date	Current Interest Rate(1)(4)	Cash Interest Rate	Principal	Cost	Fair Value (2)
	Diversified support							
Garretson Resolution Group, Inc.	services	First Lien	5/22/2021	LIBOR+6.5% (1% floor)	7.83%	5,836	5,818	5,766
InMotion Entertainment Group, LLC (3)	Consumer electronics	First Lien	10/1/2018	LIBOR+7.75% (1.25% floor)	9.09%	8,875	8,884	8,875
		First Lien B	10/1/2018	LIBOR+7.75% (1.25% floor)	9.09%	8,875	8,828	8,871
Total InMotion Entertainment Group, LLC						17,750	17,712	17,746
Keypath Education, Inc. (3)	Advertising	First Lien	4/3/2022	LIBOR+7% (1.00% floor)	8.33%	2,040	2,040	2,039
		927 shares Common Stock					1,391	809
						2,040	3,431	2,848
Lift Brands, Inc. (3)	Leisure facilities	First Lien	12/23/2019	LIBOR+7.5% (1% floor)	8.83%	18,276	18,257	18,275
Metamorph US 3, LLC (3)(5)	Internet software & services	First Lien	12/1/2020	LIBOR+5.5% (1% floor) 2% PIK	6.74%	9,969	9,481	3,786
Motion Recruitment Partners LLC	Human resources & employment services	First Lien	2/13/2020	LIBOR+6% (1% floor)	7.24%	4,330	4,281	4,330
NAVEX Global, Inc.	Internet software & services	First Lien	11/19/2021	LIBOR+4.75% (1% floor)	5.49%	5,959	5,925	5,982
New IPT, Inc. (3)	Oil & gas equipment & services	First Lien	3/17/2021	LIBOR+5% (1% floor)	6.33%	1,794	1,794	1,794
		Second Lien	9/17/2021	LIBOR+5.1% (1% floor)	6.43%	1,094	1,094	1,094
		21.876 Class A Common Units						321
Total New IPT, Inc.						2,888	2,888	3,209
Novetta Solutions, LLC	Internet software & services	First Lien	9/30/2022	LIBOR+5% (1% floor)	6.34%	6,118	6,066	5,950
OmniSYS Acquisition Corporation (3)	Diversified support services	First Lien	11/21/2018	LIBOR+7.5% (1% floor)	8.83%	10,896	10,900	10,833
Refac Optical Group (3)	Specialty stores	First Lien A	9/30/2018	LIBOR+8%	9.23%	4,623	4,605	4,623
Salient CRGT, Inc. (3)	IT consulting & other services	First Lien	2/28/2022	LIBOR+5.75% (1% floor)	6.99%	2,457	2,412	2,440
Scientific Games International, Inc. (3)	Casinos & gaming	First Lien	8/14/2024	LIBOR+3.25% (1% floor)	4.58%	6,632	6,598	6,651
SHO Holding I Corporation	Footwear	First Lien	10/27/2022	LIBOR+5% (1% floor)	6.24%	8,594	8,566	8,487
TravelClick, Inc. (3)	Internet software & services	Second Lien	11/6/2021	LIBOR+7.75% (1% floor)	8.99%	5,127	5,127	5,153
TV Borrower US, LLC	Integrated telecommunications services	First Lien	2/22/2024	LIBOR+4.75% (1% floor)	6.08%	3,582	3,565	3,607
Valet Merger Sub, Inc. (3)	Environmental & facilities services	First Lien	9/24/2021	LIBOR+7% (1% floor)	8.24%	12,998	12,862	12,998
Vubiquity, Inc.	Application software	First Lien	8/12/2021	LIBOR+5.5% (1% floor)	6.83%	2,653	2,636	2,633
						\$ 245,063	\$251,648	\$ 235,526

⁽¹⁾ Represents the interest rate as of September 30, 2017. All interest rates are payable in cash, unless otherwise noted.

(3) This investment is held by both the Company and SLF JV I as of September 30, 2017.

(4) The interest rate on the principal balance outstanding for all floating rate loans is indexed to LIBOR and/or an alternate base rate (e.g., prime rate), which typically resets

(5) This investment was on cash non-accrual status as of September 30, 2017.

⁽²⁾ Represents the current determination of fair value as of September 30, 2017 utilizing a similar technique as the Company in accordance with ASC 820. However, the determination of such fair value is not included in the Company's Board of Directors' valuation process described elsewhere herein.

semi-annually, quarterly, or monthly at the borrower's option. The borrower may also elect to have multiple interest reset periods for each loan. For each of these loans, the Company has provided the applicable margin over LIBOR or the alternate base rate based on each respective credit agreement.

NOTES TO CONSOLIDATED FINANCIAL STATEMENTS

(in thousands, except share and per share amounts, percentages and as otherwise indicated)

SLF JV I Portfolio as of September 30, 2016

Portfolio Company	Industry	Investment Type	Maturity Date	Current Interest Rate (1)(4)	Cash Interest Rate	Principal	Cost	Fair Value (2)
AccentCare, Inc.	Healthcare services	First Lien	9/3/2021	LIBOR+5.75% (1% floor)	6.75%	\$ 4,906	\$ 4,837	\$ 4,830
AdVenture Interactive, Corp. (3) (5)	Advertising	First Lien	3/22/2018	LIBOR+7.75% (1% floor)	8.75%	9,178	9,150	7,066
AF Borrower, LLC	IT consulting & other services	First Lien	1/28/2022	LIBOR+5.25% (1% floor)	6.25%	8,083	8,105	8,121
Ameritox Ltd. (3)	Healthcare services	First Lien	4/11/2021	LIBOR+5% (1% floor) 3% PIK	6.00%	5,890	5,884	5,848
		301,913.06 Class B Preferred Units					302	331
		928.96 Class A Common Units					5,474	2,471
Total Ameritox, Ltd.						5,890	11,660	8,650
BeyondTrust Software, Inc. (3)	Application software	First Lien	9/25/2019	LIBOR+7% (1% floor)	8.00%	17,198	17,038	17,059
Compuware Corporation	Internet software & services	First Lien B1	12/15/2019	LIBOR+5.25% (1% floor)	6.25%	3,194	3,164	3,206
r r r r r r r r r r r r r r r r r r r		First Lien B2	12/15/2021	LIBOR+5.25% (1% floor)	6.25%	9,825	9,689	9,806
Total Compuware Corporation						13,019	12,853	13,012
CRGT, Inc.	IT consulting & other services	First Lien	12/21/2020	LIBOR+6.5% (1% floor)	7.50%	2,294	2,289	2,300
	Internet software &							
Digital River, Inc.	services Data processing &	First Lien	2/12/2021	LIBOR+6.5% (1% floor)	7.50%	4,524	4,563	4,515
Dodge Data & Analytics LLC (3)	outsourced services	First Lien	10/31/2019	LIBOR+8.75% (1% floor)	9.75%	9,688	9,740	9,810
Edge Fitness, LLC	Leisure facilities	First Lien	12/31/2019	LIBOR+8.75% (1% floor)	9.75%	10,600	10,602	10,565
EOS Fitness Opco Holdings, LLC (3)	Leisure facilities	First Lien	12/30/2019	LIBOR+8.75% (0.75% floor)	9.50%	19,160	18,869	18,672
Falmouth Group Holdings Corp.	Specialty chemicals	First Lien	12/13/2021	LIBOR+6.75% (1% floor)	7.75%	4,963	4,920	4,968
Garretson Resolution Group, Inc.	Diversified support services	First Lien	5/22/2021	LIBOR+6.5% (1% floor)	7.50%	5,991	5,966	5,946
InMotion Entertainment Group, LLC (3)	Consumer electronics	First Lien	10/1/2018	LIBOR+7.75% (1.25% floor)	9.00%	9,375	9,394	9,252
		First Lien B	10/1/2018	LIBOR+7.75% (1.25% floor)	9.00%	9,375	9,270	9,252
Total InMotion Entertainment Group, LLC						18,750	18,664	18,504
Integrated Petroleum Technologies, Inc. (3)	Oil & gas equipment services	First Lien	3/31/2019	LIBOR+7.5% (1% floor)	8.50%	8,267	8,267	2,839
Legalzoom.com, Inc. (3)	Specialized consumer services	First Lien	5/13/2020	LIBOR+7% (1% floor)	8.00%	19,775	19,410	19,660
Lift Brands, Inc. (3)	Leisure facilities	First Lien	12/23/2019	LIBOR+8% (1% floor)	9.00%	19,043	19,015	18,858
Lytx, Inc. (3)	Research & consulting services	First Lien	3/15/2023	LIBOR+8.5% (1% floor)	9.50%	7,981	7,981	7,981
MedTech Group, Inc.	Healthcare equipment	First Lien	1/1/2019	LIBOR+5.25% (1% floor)	6.25%	11,910	11,910	11,696
	Internet software &			LIBOR+6.5% (1% floor)		,	,	
Metamorph US 3, LLC (3)	services Human resources &	First Lien	12/1/2020		7.50%	10,078	9,945	8,390
Motion Recruitment Partners LLC	employment services Security & alarm	First Lien	2/13/2020	LIBOR+6% (1% floor)	7.00%	4,563	4,487	4,550
My Alarm Center, LLC	services	First Lien A	1/9/2019	LIBOR+8% (1% floor)	9.00%	3,000	2,993	3,005
		First Lien B	1/9/2019	LIBOR+8% (1% floor)	9.00%	4,506	4,493	4,514
		First Lien C	1/9/2019	LIBOR+8% (1% floor)	9.00%	1,136	1,128	1,133
Total My Alarm Center, LLC						8,642	8,614	8,652

NOTES TO CONSOLIDATED FINANCIAL STATEMENTS (in thousands, except share and per share amounts, percentages and as otherwise indicated)

Portfolio Company	Industry	Investment Type	Maturity Date	Current Interest Rate (1)(4)	Cash Interest Rate	Principal	Cost	Fair Value (2)
	Internet software &	investment Type	Date		Mate	Тпісіраї		(2)
NAVEX Global, Inc.	services	First Lien	11/19/2021	LIBOR+4.75% (1% floor)	5.75%	995	943	990
Novetta Solutions, LLC	Internet software & services	First Lien	9/30/2022	LIBOR+5% (1% floor)	6.00%	6,614	6,528	6,357
OmniSYS Acquisition Corporation (3)	Diversified support services	First Lien	11/21/2018	LIBOR+7.5% (1% floor)	8.50%	10,896	10,903	10,743
Refac Optical Group (3)	Specialty stores	First Lien A	9/30/2018	LIBOR+7.5%	8.02%	7,116	7,049	7,107
SHO Holding I Corporation	Footwear	First Lien	10/27/2022	LIBOR+5% (1% floor)	6.00%	4,466	4,426	4,461
TIBCO Software, Inc.	Internet software & services	First Lien	12/4/2020	LIBOR+5.5% (1% floor)	6.50%	4,748	4,548	4,691
Too Faced Cosmetics, LLC	Personal products	First Lien	7/7/2021	LIBOR+5% (1% floor)	6.00%	1,135	1,028	1,140
TravelClick, Inc. (3)	Internet software & services	Second Lien	11/8/2021	LIBOR+7.75% (1% floor)	8.75%	8,460	8,460	7,576
TrialCard Incorporated	Healthcare services	First Lien	12/31/2019	LIBOR+4.5% (1% floor)	5.50%	13,319	13,222	13,255
TV Borrower US, LLC	Integrated telecommunications services	First Lien	1/8/2021	LIBOR+5% (1% floor)	6.00%	9,800	9,633	9,763
Valet Merger Sub, Inc. (3)	Environmental & facilities services	First Lien	9/24/2021	LIBOR+7% (1% floor)	8.00%	14,887	14,692	15,138
Vitera Healthcare Solutions, LLC	Healthcare technology	First Lien	11/4/2020	LIBOR+5% (1% floor)	6.00%	4,863	4,863	4,747
Vubiquity, Inc.	Application software	First Lien	8/12/2021	LIBOR+5.5% (1% floor)	6.50%	2,680	2,658	2,666
Worley Claims Services, LLC (3)	Internet software & services	First Lien	10/31/2020	LIBOR+8% (1% floor)	9.00%	9,924	9,882	9,875
						\$ 324,406	\$ 327,720	\$ 315,153

(1) Represents the interest rate as of September 30, 2016. All interest rates are payable in cash, unless otherwise noted.

(2) Represents the current determination of fair value as of September 30, 2016 utilizing a similar technique as the Company in accordance with ASC 820. However, the determination of such fair value is not included in the Company's Board of Directors' valuation process described elsewhere herein.

(3) This investment is held by both the Company and SLF JV I as of September 30, 2016.

(4) The interest rate on the principal balance outstanding for all floating rate loans is indexed to LIBOR and/or an alternate base rate (e.g., prime rate), which typically resets semi-annually, quarterly, or monthly at the borrower's option. The borrower may also elect to have multiple interest reset periods for each loan. For each of these loans, the Company has provided the applicable margin over LIBOR or the alternate base rate based on each respective credit agreement.

(5) This investment was on cash non-accrual status as of September 30, 2016.

The cost and fair value of the Class A mezzanine secured deferrable floating rate notes of SLF JV I held by the Company was \$101.0 million as of September 30, 2017. The Company earned interest of \$5.2 million on its investments in these notes for the year ended September 30, 2017. The cost and fair value of the Class B mezzanine secured deferrable fixed rate notes of SLF JV I held by the Company was \$27.6 million as of September 30, 2017. The Company earned PIK interest of \$3.0 million on its investments in these notes for the year ended September 30, 2017. The cost and fair value of the subordinated notes of SLF JV I held by the Company was \$144.8 million and \$129.0 million as of September 30, 2016, respectively. Prior to their repayment, the subordinated notes bore interest at a rate of LIBOR plus 8.0% per annum and the Company earned interest income of \$2.9 million, \$12.0 million and \$6.9 million on its investments in these notes for the years ended September 30, 2017, September 30, 2016 and September 30, 2015, respectively. The cost and fair value of the LLC equity interests in SLF JV I held by the Company was \$16.2 million and \$5.5 million, respectively, as of September 30, 2017, and \$16.1 million and \$13.7 million, respectively, as of September 30, 2016. The Company earned dividend income of \$1.1 million, \$5.8 million and \$7.9 million for the years ended September 30, 2017, September 30, 2016 and September 30, 2015, respectively, with respect to the LLC equity interests of SLF JV I. The LLC equity interests are dividend producing to the extent SLF JV I has residual cash to be distributed on a quarterly basis.

NOTES TO CONSOLIDATED FINANCIAL STATEMENTS

(in thousands, except share and per share amounts, percentages and as otherwise indicated)

Below is certain summarized financial information for SLF JV I as of September 30, 2017 and September 30, 2016 and for the years ended September 30, 2017 and September 30, 2016:

	September 30, 2017	5	September 30, 2016
Selected Balance Sheet Information:			
Investments in loans at fair value (cost September 30, 2017: \$251,648; cost September 30, 2016: \$327,720)	\$ 235,526	\$	315,153
Receivables from secured financing arrangements at fair value (cost September 30, 2017: \$9,783; cost September			
30, 2016: \$10,014)	8,305		9,672
Cash and cash equivalents	24,389		1,878
Restricted cash	5,097		7,080
Other assets	3,485		4,700
Total assets	\$ 276,802	\$	338,483
Senior credit facilities payable	\$ 113,053	\$	167,012
Debt securities payable at fair value (proceeds September 30, 2017: \$147,052; proceeds September 30, 2016:			
\$165,533)	147,052		147,433
Other liabilities	10,383		8,371
Total liabilities	\$ 270,488	\$	322,816
Members' equity	6,314		15,667
Total liabilities and members' equity	\$ 276,802	\$	338,483

	Year ended Septemb	er 30, 2017	Year ended September 30, 2010		
Selected Statements of Operations Information:					
Interest income	\$	23,222	\$	30,156	
Other income		869		840	
Total investment income		24,091		30,996	
Interest expense		22,195		23,262	
Other expenses		700		501	
Total expenses (1)		22,895		23,763	
Net unrealized appreciation (depreciation)		(22,789)		7,438	
Net realized gain (loss)		13,350		(7,771)	
Net income (loss)	\$	(8,243)	\$	6,900	

(1) There are no management fees or incentive fees charged at SLF JV I.

SLF JV I has elected to fair value the debt securities issued to the Company and Kemper under ASC 825. The debt securities are valued based on the total assets less the total liabilities senior to the mezzanine notes of SLF JV I in an amount not exceeding par under the enterprise value technique.

During the year ended September 30, 2017, the Company sold \$10.5 million of senior secured debt investments to SLF JV I at fair value in exchange for \$10.5 million cash consideration. No gain or loss was recognized by the Company on these transactions. During the year ended September 30, 2016, the Company sold \$99.4 million of senior secured debt investments at fair value to SLF JV I in exchange for \$92.8 million cash consideration, \$5.9 million of subordinated notes and \$0.7 million of LLC equity interests in SLF JV I. The Company recognized a \$0.9 million realized loss on these transactions.

Unconsolidated Significant Subsidiaries

The Company determined that SLF JV I is a significant subsidiary for the years ended September 30, 2017 and September 30, 2016 under at least one of the significance conditions of Rule 4-08(g) of SEC Regulation S-X. Accordingly, the related summary financial information is presented in the "Senior Loan Fund JV I LLC" heading above.

The Company also determined that Ameritox Holdings II, LLC was a significant subsidiary for the years ended September 30, 2017 and September 30, 2016 under at least one of the significance conditions of Rule 4-08(g) of SEC Regulation S-X. On April 11, 2016, the Company restructured its debt investment in Ameritox Ltd. As a part of the restructuring, the Company exchanged cash and its debt

NOTES TO CONSOLIDATED FINANCIAL STATEMENTS

(in thousands, except share and per share amounts, percentages and as otherwise indicated)

securities for debt and equity securities in the newly restructured entity, Ameritox Holdings II, LLC. On April 11, 2016, the Company began to recognize this investment as a control investment as it held more than 25% of the voting securities of Ameritox Holdings II, LLC. Accordingly, the following tables show summary financial information for Ameritox Holdings II, LLC and its subsidiaries for the year ended September 30, 2017 and the period from April 11, 2016 to September 30, 2016:

Selected Balance Sheet Information	Septemb	September 30, 2017				
Current assets	\$	19,210	\$	20,226		
Non-current assets		36,693		34,082		
Total assets		55,903		54,308		
Current liabilities		16,536		16,066		
Non-current liabilities		79,697		54,329		
Total liabilities		96,233		70,395		
Members' deficit	\$	(40,330)	\$	(16,087)		

Selected Statement of Operations Information	For tl Septer	For the period April 11, 2016 to September 30, 2016 (1)				
Total revenue	\$	80,237	\$	42,637		
Cost of sales		41,033		22,627		
Gross margin		39,204		20,010		
Operating expenses		41,823		26,061		
Other expenses		23,957		13,931		
Income from continuing operations		(26,576)		(19,982)		
Net income	\$	(26,576)	\$	(19,982)		

(1) Ameritox has elected not to apply push-down accounting to adjust the carrying value of its assets and liabilities related to the restructuring in its financial statements.

Note 4. Fee Income

The Company receives a variety of fees in the ordinary course of business, including servicing, advisory, amendment, structuring and prepayment fees, which are classified as fee income and recognized as they are earned. The unearned fee income balance as of September 30, 2017 and September 30, 2016 was \$1.1 million and \$1.3 million, respectively.

As of September 30, 2017, the Company had a receivable for \$1.5 million in aggregate exit fees of one portfolio investment upon the future exit of this investment. These fees are to be paid to the Company upon the sooner to occur of (i) a sale of the borrower or substantially all of the assets of the borrower, (ii) the maturity date of the loan or (iii) the date when full prepayment of the loan occurs. The receipt of such fees is contingent upon the occurrence of one of the events listed above for each of the investments. A percentage of these fees is included in net investment income over the life of the loan.

For the year ended September 30, 2017, the Company recorded total fee income of \$10.5 million, \$1.9 million of which was recurring in nature. For the year ended September 30, 2016, the Company recorded total fee income of \$22.7 million, \$6.2 million of which was recurring in nature. Recurring fee income primarily consists of servicing fees and exit fees.

NOTES TO CONSOLIDATED FINANCIAL STATEMENTS

(in thousands, except share and per share amounts, percentages and as otherwise indicated)

Note 5. Share Data and Distributions

Earnings per Share

The following table sets forth the computation of basic and diluted earnings per share, pursuant to FASB ASC Topic 260-10 *Earnings per Share*, for the years ended September 30, 2017, 2016 and 2015:

(Share amounts in thousands)	Year ended September 30, 2017		Year ended eptember 30, 2016 (1)	Year ended September 30, 2015 (1)
Earnings (loss) per common share — basic:			 	
Net increase (decrease) in net assets resulting from operations	\$	(196,969)	\$ (66,556)	\$ 15,395
Weighted average common shares outstanding — basic		141,438	147,422	153,164
Earnings (loss) per common share — basic	\$	(1.39)	\$ (0.45)	\$ 0.10
Earnings (loss) per common share — diluted:				
Net increase (decrease) in net assets resulting from operations, before adjustments	\$	(196,969)	\$ (66,556)	\$ 15,395
Adjustments for interest on convertible notes, base management fees and incentive fees		—	—	5,458
Net increase (decrease) in net assets resulting from operations, as adjusted	\$	(196,969)	\$ (66,556)	\$ 20,853
Weighted average common shares outstanding — basic		141,438	147,422	153,164
Adjustments for dilutive effect of convertible notes		—	3,917	7,791
Weighted average common shares outstanding — diluted		141,438	 151,339	 160,955
Earnings (loss) per common share — diluted	\$	(1.39)	\$ (0.45)	\$ 0.10

(1) Items relating to the Convertible Notes outstanding that were anti-dilutive to earnings per share have been excluded from the diluted earnings per share calculation. For the years ended September 30, 2016 and 2015, anti-dilution would have totaled approximately \$0.01 and \$0.03, respectively.

Distributions

Distributions to common stockholders are recorded on the ex-dividend date. The Company is required to distribute dividends each taxable year to its stockholders of an amount generally at least equal to 90% of its investment company taxable income, determined without regard to any deduction for dividends paid, in order to be eligible for tax benefits allowed to a RIC under Subchapter M of the Code. The Company anticipates paying out as a distribution all or substantially all of those amounts. The amount to be paid out as a dividend is determined by the Board of Directors and is based on management's estimate of the Company's annual taxable income.

The Company has adopted a dividend reinvestment plan ("DRIP") that provides for reinvestment of any distributions the Company declares in cash on behalf of its stockholders, unless a stockholder elects to receive cash. As a result, if the Company's Board of Directors authorizes, and the Company declares, a cash distribution, then the Company's stockholders who have not "opted out" of the Company's DRIP will have their cash distribution automatically reinvested in additional shares of the Company's common stock, rather than receiving the cash distribution. If the Company's shares are trading at a premium to net asset value, the Company typically issues new shares to implement the DRIP. If the Company's shares are trading at a discount to net asset value, the Company typically purchases shares in the open market in connection with the Company's obligations under the DRIP.

For income tax purposes, the Company estimates that its distributions for the 2017 calendar year will be composed primarily of ordinary income and will be appropriately reported to the Internal Revenue Service and stockholders for the 2017 calendar year. To the extent that the Company's taxable earnings fall below the amount of distributions paid, a portion of the total amount of the Company's dividends for the fiscal year may be deemed a return of capital for tax purposes to the Company's stockholders.

NOTES TO CONSOLIDATED FINANCIAL STATEMENTS (in thousands, except share and per share amounts, percentages and as otherwise indicated)

The following table reflects the distributions per share that the Company has paid, including shares issued under the DRIP, on its common stock during the years ended September 30, 2017, 2016 and 2015:

Date Declared	Record Date	Payment Date	Amor per Sh		Cash Distribution	DRIP Shares Issued		DRIP Shares Value
August 3, 2016	October 14, 2016	October 31, 2016	\$	0.06	\$ 8.2 million	81,391	(1)	\$ 0.4 million
August 3, 2016	November 15, 2016	November 30, 2016		0.06	8.2 million	80,962	(1)	0.4 million
October 18, 2016	December 15, 2016	December 30, 2016		0.06	7.7 million	70,316	(1)	0.4 million
October 18, 2016	January 13, 2017	January 31, 2017		0.06	8.0 million	73,940	(1)	0.4 million
October 18, 2016	February 15, 2017	February 28, 2017		0.06	8.0 million	86,120	(1)	0.4 million
February 6, 2017	March 15, 2017	March 31, 2017		0.02	2.7 million	27,891	(1)	0.1 million
February 6, 2017	June 15, 2017	June 30, 2017		0.02	2.7 million	20,502	(1)	0.1 million
February 6, 2017	September 15, 2017	September 29, 2017		0.125	17.0 million	118,992	(1)	0.7 million
Total for the year ende	d September 30, 2017		\$	0.465	\$ 62.5 million	560,114		\$ 2.9 million

Date Declared	Record Date	Payment Date	 Amount per Share	Cash Distribution	DRIP Shares Issued		DRIP Shares Value
August 4, 2015	October 15, 2015	October 30, 2015	\$ 0.06	\$ 8.4 million	106,185	(1)	\$ 0.6 million
August 4, 2015	November 16, 2015	November 30, 2015	0.06	8.4 million	91,335	(1)	0.6 million
November 30, 2015	December 15, 2015	December 30, 2015	0.06	8.4 million	99,673	(1)	0.6 million
November 30, 2015	January 15, 2016	January 28, 2016	0.06	8.4 million	113,905	(1)	0.7 million
November 30, 2015	February 12, 2016	February 26, 2016	0.06	8.4 million	123,342	(1)	0.6 million
February 8, 2016	March 15, 2016	March 31, 2016	0.06	8.6 million	86,806	(1)	0.4 million
February 8, 2016	April 15, 2016	April 29, 2016	0.06	8.2 million	112,569	(1)	0.6 million
February 8, 2016	May 13, 2016	May 31, 2016	0.06	8.4 million	76,432	(1)	0.4 million
May 5, 2016	June 15, 2016	June 30, 2016	0.06	8.2 million	108,629	(1)	0.5 million
May 5, 2016	July 15, 2016	July 29, 2016	0.06	8.2 million	100,268	(1)	0.6 million
May 5, 2016	August 15, 2016	August 31, 2016	0.06	8.3 million	59,026	(1)	0.4 million
August 3, 2016	September 15, 2016	September 30, 2016	0.06	8.3 million	65,170	(1)	0.4 million
Total for the year ended	September 30, 2016		\$ 0.72	\$ 100.3 million	1,143,340		\$ 6.4 million

Date Declared	Record Date	Payment Date	ount Share	Cash Distribution	DRIP Shares Issued		DRIP Shares Value (2)
July 2, 2014	October 15, 2014	October 31, 2014	\$ 0.0917	\$ 13.3 million	82,390	(1)	\$ 0.7 million
July 2, 2014	November 14, 2014	November 28, 2014	0.0917	13.4 million	80,775	(1)	0.7 million
November 20, 2014	December 15, 2014	December 30, 2014	0.0917	13.4 million	79,849	(1)	0.6 million
November 20, 2014	January 15, 2015	January 30, 2015	0.0917	13.4 million	79,138	(1)	0.6 million
February 3, 2015	March 16, 2015	March 31, 2015	0.06	8.8 million	56,295	(1)	0.4 million
February 3, 2015	April 15, 2015	April 30, 2015	0.06	8.8 million	54,818	(1)	0.4 million
February 3, 2015	May 15, 2015	May 29, 2015	0.06	8.8 million	60,714	(1)	0.4 million
February 3, 2015	June 15, 2015	June 30, 2015	0.06	8.8 million	66,707	(1)	0.4 million
February 3, 2015	July 15, 2015	July 31, 2015	0.06	8.8 million	71,412	(1)	0.5 million
February 3, 2015	August 14, 2015	August 31, 2015	0.06	8.7 million	69,370	(1)	0.5 million
August 4, 2015	September 15, 2015	September 30, 2015	0.06	8.5 million	113,881	(1)	0.7 million
Total for the year ende	ed September 30, 2015		\$ 0.79	\$ 114.7 million	815,349		\$ 6.0 million

(1) Shares were purchased on the open market and distributed.

(2) Totals do not sum due to rounding.

Common Stock Offering

There were no common stock offerings during the years ended September 30, 2017, September 30, 2016 and September 30, 2015.

NOTES TO CONSOLIDATED FINANCIAL STATEMENTS (in thousands, except share and per share amounts, percentages and as otherwise indicated)

Stock Repurchase Program

On November 30, 2015, the Company's Board of Directors approved a common stock repurchase program authorizing the Company to repurchase up to \$100 million in the aggregate of its outstanding common stock through November 30, 2016. During the year ended September 30, 2016, the Company repurchased 7,004,139 shares of its common stock for \$37.6 million, including commissions.

On November 28, 2016, the Company's Board of Directors approved a new common stock repurchase program authorizing the Company to repurchase up to \$12.5 million in the aggregate of its outstanding common stock through November 28, 2017. During the year ended September 30, 2017, the Company repurchased 2,298,247 shares of its common stock for \$12.5 million, including commissions, under the new common stock repurchase plan. This authorization has been fully utilized.

Note 6. Borrowings

ING Facility

On May 27, 2010, the Company entered into a secured syndicated revolving credit facility (as subsequently amended, the "ING facility") pursuant to a Senior Secured Revolving Credit Agreement ("ING Credit Agreement") with certain lenders party thereto from time to time and ING Capital LLC, as administrative agent. The ING facility provides that the Company may use the proceeds and letters of credit under the facility for general corporate purposes, including acquiring and funding leveraged loans, mezzanine loans, high-yield securities, convertible securities, preferred stock, common stock and other investments. The ING facility allows the Company to request letters of credit from ING Capital LLC, as the issuing bank.

In connection with the Transaction, on July 13, 2017, the Company entered into an amendment (the "ING Amendment") to the ING facility that amends the ING Credit Agreement. Under the ING Amendment, the appointment of Oaktree as the Company's investment adviser was approved; the covenant regarding minimum shareholders' equity was reduced from the greater of 40% of assets or \$978 million to the greater of 40% of assets or \$900 million; the consolidated interest coverage ratio was reduced from 2.50 to 1.0 to 2.25 to 1.0, a new minimum net worth covenant of \$750 million was added; the lenders' commitments were reduced to \$525 million and the revolving period was extended to January 31, 2018. The stated maturity date of the ING facility was not extended by the ING Amendment and remains August 6, 2018 as of September 30, 2017.

As of September 30, 2017, the ING facility permitted up to \$525 million of borrowings, and borrowings under the facility bore interest at a rate equal to LIBOR (1-, 2-, 3- or 6-month, at the Company's option) plus 2.25% per annum, with no LIBOR floor.

The ING facility is secured by substantially all of the Company's assets, as well as the assets of the Company's wholly-owned subsidiary, Holdings, and its indirect wholly-owned subsidiary, Fund of Funds, subject to certain exclusions for, among other things, equity interests in the Company's SBIC subsidiaries, and equity interests in Funding II as set forth in a Guarantee, Pledge and Security Agreement ("ING Security Agreement") entered into in connection with the ING Credit Agreement, among Holdings, ING Capital LLC, as collateral agent, and the Company.

Pursuant to the ING Security Agreement, Holdings and Fund of Funds guaranteed the obligations under the ING Security Agreement, including the Company's obligations to the lenders and the administrative agent under the ING Credit Agreement. Additionally, the Company pledged its entire equity interest in Holdings, and Holdings pledged its entire equity interest in Fund of Funds to the collateral agent pursuant to the terms of the ING Security Agreement. None of the Company's SBIC subsidiaries, or Funding II, is party to the ING facility and their respective assets have not been pledged in connection therewith.

The ING Credit Agreement and related agreements governing the ING facility required Holdings, Fund of Funds and the Company to, among other things, (i) make representations and warranties regarding the collateral as well as each of the Company's portfolio companies' businesses, (ii) agree to certain indemnification obligations, and (iii) agree to comply with various affirmative and negative covenants and other customary requirements for similar credit facilities. The ING facility documents also include usual and customary default provisions such as the failure to make timely payments under the facility, the occurrence of a change in control, and the failure by the Company to materially perform under the ING Credit Agreement and related agreements governing the facility, which, if not complied with, could accelerate repayment under the facility. Any such non-compliance could materially and adversely affect the Company's liquidity, financial condition and results of operations. As of September 30, 2017, the Company was in compliance with all financial covenants under the ING facility.

Each loan or letter of credit originated under the ING facility is subject to the satisfaction of certain conditions. The Company cannot be assured that it will be able to borrow funds under the ING facility at any particular time or at all.

NOTES TO CONSOLIDATED FINANCIAL STATEMENTS

(in thousands, except share and per share amounts, percentages and as otherwise indicated)

As of September 30, 2017, the Company had \$226.5 million of borrowings outstanding under the ING facility, which had a fair value of \$226.5 million. The Company's borrowings under the ING facility bore interest at a weighted average interest rate of 3.191%, 2.781% and 2.557% for the years ended September 30, 2017, 2016 and 2015, respectively. For the years ended September 30, 2017, 2016 and 2015, the Company recorded interest expense of \$13.6 million, \$15.1 million and \$13.4 million, respectively, related to the ING facility.

Sumitomo Facility

On September 16, 2011, Funding II, a consolidated wholly-owned bankruptcy remote, special purpose subsidiary of the Company, entered into a Loan and Servicing Agreement (as subsequently amended, the "Sumitomo Agreement"), as amended from time to time, with respect to a credit facility ("Sumitomo facility") with Sumitomo Mitsui Banking Corporation ("SMBC"), an affiliate of Sumitomo Mitsui Financial Group, Inc., as administrative agent, and each of the lenders from time to time party thereto.

In connection with the Transaction, on July 13, 2017, the Company entered into a waiver and amendment (the "SMBC Amendment") to the Sumitomo facility, pursuant to which the stated maturity date of the Sumitomo facility was changed from September 16, 2021 to the earlier of (a) August 6, 2018 and (b) the date on which the ING facility is repaid, refinanced or terminated. In addition, under the SMBC Amendment, SMBC has agreed to waive the occurrence of the change of control under the Sumitomo facility and certain possible events of default that would result from the closing of the Transaction, including the proposed appointment of Oaktree as the Company's investment adviser, for a definite period of time, commencing on the date of the SMBC Amendment and ending on January 1, 2018.

As of September 30, 2017, the Sumitomo facility permitted up to \$125 million of borrowings (subject to collateral requirements). Borrowings under the Sumitomo facility bore interest at a rate of either (i) LIBOR (1-month) plus 2.00% per annum, with no LIBOR floor, if the borrowings under the Sumitomo facility are greater than 35% of the aggregate available borrowings under the Sumitomo facility or (ii) LIBOR (1-month) plus 2.25% per annum, if the borrowings under the Sumitomo Facility are less than or equal to 35% of the aggregate available borrowings under the Sumitomo facility. The period during which the Company may make and reinvest borrowings under the facility expired on September 16, 2017.

In connection with the Sumitomo facility, the Company entered into a Purchase and Sale Agreement with Funding II, pursuant to which it has sold and will continue to sell to Funding II certain loan assets the Company has originated or acquired, or will originate or acquire.

The Sumitomo Agreement and related agreements governing the Sumitomo facility required both Funding II and the Company to, among other things (i) make representations and warranties regarding the collateral as well as each of the Company's portfolio companies' businesses, (ii) agree to certain indemnification obligations, and (iii) comply with various covenants, servicing procedures, limitations on acquiring and disposing of assets, reporting requirements and other customary requirements for similar credit facilities, including a prepayment penalty in certain cases. The Sumitomo facility agreements also include usual and customary default provisions such as the failure to make timely payments under the facility, a change in control of Funding II, and the failure by Funding II or the Company to materially perform under the Sumitomo Agreement and related agreements governing the Sumitomo facility, which, if not complied with, could accelerate repayment under the facility. Any such non-compliance could materially and adversely affect the Company's liquidity, financial condition and results of operations. Funding II was formed for the sole purpose of entering into the Sumitomo facility and has no other operations. As of September 30, 2017, the Company was in compliance with all financial covenants under the Sumitomo facility.

The Sumitomo facility is secured by all of the assets of Funding II. Each loan origination under the facility is subject to the satisfaction of certain conditions. There is no assurance that Funding II will be able to borrow funds under the Sumitomo facility at any particular time or at all.

As of September 30, 2017, the Company had \$29.5 million of borrowings outstanding under the Sumitomo facility, which had a fair value of \$29.5 million. The Company's borrowings under the Sumitomo facility bore interest at a weighted average interest rate of 3.108%, 2.432% and 2.433% for the years ended September 30, 2017, 2016 and 2015. For the years ended September 30, 2017, 2016 and 2015, the Company recorded interest expense of \$2.4 million, \$1.9 million and \$1.9 million, respectively, related to the Sumitomo facility.

NOTES TO CONSOLIDATED FINANCIAL STATEMENTS (in thousands, except share and per share amounts, percentages and as otherwise indicated)

SBIC Subsidiaries

On February 3, 2010, the Company's consolidated, wholly-owned subsidiary, FSMP IV, received a license, effective February 1, 2010, from the SBA to operate as an SBIC under Section 301(c) of the Small Business Investment Act of 1958, as amended. On May 15, 2012, the Company's consolidated, wholly-owned subsidiary, FSMP V, received a license, effective May 10, 2012, from the SBA to operate as an SBIC.

As of September 30, 2017, FSMP IV had no SBA-guaranteed debentures outstanding, and the Company had commenced actions to surrender the license for FSMP IV to the SBA. During the year ended September 30, 2017, FSMP IV repaid \$138.3 million of SBA-guaranteed debentures. As of September 30, 2016, FSMP IV had \$75.0 million in regulatory capital and \$138.3 million in SBA-guaranteed debentures outstanding, which had a carrying value of \$136.6 million (net of unamortized financing costs) and a fair value of \$131.0 million.

As of September 30, 2017, FSMP V had no SBA-guaranteed debentures outstanding, and the Company had commenced actions to surrender the license for FSMP V to the SBA. During the year ended September 30, 2017, FSMP V repaid \$75.0 million of SBA-guaranteed debentures. As of September 30, 2016, FSMP V had \$37.5 million in regulatory capital and \$75.0 million in SBA-guaranteed debentures outstanding, which had a carrying value of \$73.4 million (net of unamortized financing costs) and a fair value of \$67.5 million.

During the years ended September 30, 2017, 2016 and 2015, the SBA-guaranteed debentures held by the SBIC subsidiaries outstanding carried a weighted average interest rate of 3.781%, 3.793% and 3.781% (excluding the SBA annual charge), respectively. For the years ended September 30, 2017, 2016 and 2015, the Company recorded aggregate interest expense of \$9.3 million, \$9.5 million and \$9.3 million, respectively, related to the SBA-guaranteed debentures of both SBIC subsidiaries.

The Company has received exemptive relief from the SEC to permit it to exclude the debt of the SBIC Subsidiaries guaranteed by the SBA from the definition of senior securities in the Company's 200% asset coverage test under the 1940 Act. This allows the Company increased flexibility under the 200% asset coverage test by permitting it to borrow more than it would otherwise be able to under the 1940 Act absent the receipt of this exemptive relief.

As of September 30, 2017, except for assets that were funded through the Company's SBIC subsidiaries, substantially all of the Company's assets were pledged as collateral under the ING facility or the Sumitomo facility.

See Notes 13 through 15 for discussion of additional debt obligations of the Company.

Scheduled principal payments for debt obligations at September 30, 2017 are as follows:

	Payments due during fiscal years ended September 30,											
Debt Obligations		Total		2018	2019 2020 2021		2021	2022 and Thereafter				
ING facility	\$	226,495	\$	226,495	\$	_	\$	_	\$	_	\$	
Sumitomo facility		29,500		29,500		_				_		_
Secured borrowings		13,489		_		_				13,489		_
2019 Notes		250,000		_		250,000				_		_
2024 Notes		75,000		_		_				—		75,000
2028 Notes		86,250										86,250
Total	\$	680,734	\$	255,995	\$	250,000	\$	_	\$	13,489	\$	161,250

Note 7. Interest and Dividend Income

See Note 2 "Investment Income" for a description of the Company's accounting treatment of investment income.

NOTES TO CONSOLIDATED FINANCIAL STATEMENTS

(in thousands, except share and per share amounts, percentages and as otherwise indicated)

Accumulated PIK interest activity for the years ended September 30, 2017, September 30, 2016 and September 30, 2015 was as follows:

	Septe	r ended ember 30, 2017	Year ended September 30, 2016	Year ended September 30, 2015
PIK balance at beginning of period	\$	62,631	\$ 50,678	\$ 39,686
Gross PIK interest accrued		18,894	20,795	21,812
PIK income reserves (1)		(7,801)	(6,767)	(8,423)
PIK interest received in cash		(4,307)	(2,076)	(2,397)
PIK balance at end of period	\$	69,417	\$ 62,630	\$ 50,678

(1) PIK income is generally reserved for when a loan is placed on PIK non-accrual status.

As of September 30, 2017, there were eight investments on which the Company had stopped accruing cash and/or PIK interest or OID income. As of September 30, 2016, there were five investments on which the Company had stopped accruing cash and/or PIK interest or OID income. As of September 30, 2015, there were four investments on which the Company had stopped accruing cash and/or PIK interest or OID income. As of September 30, 2015, there were four investments on which the Company had stopped accruing cash and/or PIK interest or OID income.

The percentages of the Company's debt investments at cost and fair value by accrual status as of September 30, 2017, September 30, 2016 and September 30, 2015 were as follows:

		Septembe	er 30, 2017			Septembe	er 30, 2016					
	Cost	% of Debt Portfolio	Fair Value	% of Debt Portfolio	Cost	% of Debt Portfolio	Fair Value	% of Debt Portfolio	Cost	% of Debt Portfolio	Fair Value	% of Debt Portfolio
Accrual	\$ 1,299,793	83.59%	\$ 1,357,794	95.29%	\$ 1,890,606	89.80%	\$ 1,854,228	93.89%	\$ 2,226,334	95.08%	\$ 2,206,418	97.97%
PIK non- accrual (1)	10,227	0.66	379	0.03	40,187	1.91	31,548	1.60	66,579	2.84	28,145	1.25
Cash non- accrual (2)	244,952	15.75	66,636	4.68	174,629	8.29	89,036	4.51	48,694	2.08	17,600	0.78
Total	\$ 1,554,972	100.00%	\$ 1,424,809	100.00%	\$ 2,105,422	100.00%	\$ 1,974,812	100.00%	\$ 2,341,607	100.00%	\$ 2,252,163	100.00%

(1) PIK non-accrual status is inclusive of other non-cash income, where applicable.

(2) Cash non-accrual status is inclusive of PIK and other non-cash income, where applicable.

NOTES TO CONSOLIDATED FINANCIAL STATEMENTS

(in thousands, except share and per share amounts, percentages and as otherwise indicated)

The non-accrual status of the Company's portfolio investments as of September 30, 2017, September 30, 2016 and September 30, 2015 was as follows:

	September 30, 2017	September 30, 2016	September 30, 2015
Phoenix Brands Merger Sub LLC - subordinated term loan (2)	_	_	PIK non-accrual (1)
CCCG, LLC (3)	_	—	Cash non-accrual (1)
JTC Education, Inc. (2)	_	—	Cash non-accrual (1)
Answers Corporation (4)(5)	_	Cash non-accrual (1)	PIK non-accrual (1)
Dominion Diagnostics, LLC - subordinated term loan	Cash non-accrual (1)	Cash non-accrual (1)	—
Express Group Holdings LLC (3)	_	Cash non-accrual (1)	_
AdVenture Interactive, Corp. (6)	_	Cash non-accrual (1)	—
ERS Acquisition Corp. (4)	_	PIK non-accrual (1)	_
TransTrade Operators, Inc.	Cash non-accrual (1)	—	
Ameritox Ltd.	Cash non-accrual (1)	—	_
Cenegenics, LLC	Cash non-accrual (1)	—	
Maverick Healthcare Group, LLC	Cash non-accrual (1)	—	_
Edmentum, Inc unsecured junior PIK note	PIK non-accrual (1)	_	—
Advanced Pain Management	Cash non-accrual (1)	_	_
Metamorph US 3, LLC	Cash non-accrual (1)	—	—

(1) PIK non-accrual status is inclusive of other non-cash income, where applicable. Cash non-accrual status is inclusive of PIK and other non-cash income, where applicable.

(2) The Company no longer held this investment as of September 30, 2017 and September 30, 2016.

(3) In March 2016, the Company restructured its investment in CCCG, LLC. As part of the restructuring, the Company exchanged cash and its debt securities for debt and equity securities in a newly restructured entity, Express Group Holdings LLC. As of September 30, 2017, the Company no longer held an investment in Express Group Holdings LLC.

(4) The Company no longer held this investment as of September 30, 2017.

(5) As of September 30, 2016, both the first lien term loan and the second lien term loan were on cash non-accrual. As of September 30, 2015, only the second lien term loan was on PIK non-accrual.

(6) In March 2017, the Company restructured its investment in AdVenture Interactive, Corp. As part of the restructuring, the Company exchanged a portion of its debt securities for equity securities in the restructured entity.

Income non-accrual amounts for the years ended September 30, 2017, September 30, 2016 and September 30, 2015, which may include amounts for investments that were no longer held at the end of the period, were as follows:

	S	Year ended eptember 30, 2017	Year ended September 30, 2016			Year ended September 30, 2015
Cash interest income	\$	18,327	\$	13,737	\$	5,179
PIK interest income		7,801		7,225		8,423
OID income		154		27,886		4,627
Total	\$	26,282	\$	48,848	\$	18,229

NOTES TO CONSOLIDATED FINANCIAL STATEMENTS

(in thousands, except share and per share amounts, percentages and as otherwise indicated)

Note 8. Taxable/Distributable Income and Dividend Distributions

Taxable income differs from net increase (decrease) in net assets resulting from operations primarily due to: (1) unrealized appreciation (depreciation) on investments and secured borrowings, as gains and losses are not included in taxable income until they are realized; (2) origination and exit fees received in connection with investments in portfolio companies; (3) organizational and deferred offering costs; (4) recognition of interest income on certain loans; (5) income or loss recognition on exited investments; and (6) related to investments in controlled foreign corporations.

As of September 30, 2017, the Company had net capital loss carryforwards of \$466.6 million to offset net capital gains, to the extent available and permitted by U.S. federal income tax law. Of the capital loss carryforwards, \$1.5 million expired on September 30, 2017, \$10.3 million will expire on September 30, 2019 and \$454.8 million will not expire, of which \$71.5 million are available to offset future short-term capital gains and \$384.3 million are available to offset future long-term capital gains.

Listed below is a reconciliation of "net decrease in net assets resulting from operations" to taxable income for the years ended September 30, 2017 and September 30, 2016.

	Year ended September 30, 2017	Year ended September 30, 2016
Net decrease in net assets resulting from operations	\$ (196,969)	\$ (66,556)
Net unrealized depreciation on investments and secured borrowings	97,839	48,000
Book/tax difference due to loan fees	(188)	(377)
Book/tax difference due to exit fees	1,081	60
Book/tax difference due to organizational and deferred offering costs	(87)	(87)
Book/tax difference due to interest income on certain loans	23,748	1,458
Book/tax difference due to capital losses not recognized	171,782	125,283
Other book/tax differences	(7,348)	(8,362)
Taxable/Distributable Income(1)	\$ 89,858	\$ 99,419

(1) The Company's taxable income for the year ended September 30, 2017 is an estimate and will not be finally determined until the Company files its tax return for the Company's anticipated fiscal and taxable year ending September 30, 2017. Therefore, the final taxable income may be different than the estimate.

As of September 30, 2017, the components of accumulated undistributed income on a tax basis were as follows:

Undistributed ordinary income, net	\$ 24,409
Net realized capital losses	465,077
Unrealized losses, net	97,839

The Company uses the asset and liability method to account for its taxable subsidiaries' income taxes. Using this method, the Company recognizes deferred tax assets and liabilities for the estimated future tax effects attributable to temporary differences between financial reporting and tax bases of assets and liabilities. In addition, the Company recognizes deferred tax benefits associated with net loss carry forwards that it may use to offset future tax obligations. The Company measures deferred tax assets and liabilities using the enacted tax rates expected to apply to taxable income in the years in which it expects to recover or settle those temporary differences.

The Company is permitted to carry forward net capital losses, if any, incurred in taxable years beginning with the Company's taxable year ended September 30, 2011 for an unlimited period. However, any losses incurred during such taxable years will be required to be utilized prior to the losses incurred in taxable years ended prior to the Company's taxable year ended September 30, 2011, which are subject to an expiration date. As a result of the ordering rule, capital loss carryforwards from the Company's taxable year ended prior to its taxable year ended September 30, 2011 may be more likely to expire unused than under previous tax law.

As a RIC, the Company is also subject to a U.S. federal excise tax based on distributive requirements of its taxable income on a calendar year basis. The Company did not incur a U.S. federal excise tax for calendar years 2015 and 2016 and does not expect to incur a U.S. federal excise tax for calendar year 2017.

NOTES TO CONSOLIDATED FINANCIAL STATEMENTS

(in thousands, except share and per share amounts, percentages and as otherwise indicated)

The aggregate cost of investments for income tax purposes was \$1.8 billion as of September 30, 2017. For the year ended September 30, 2017, the aggregate gross unrealized appreciation for all investments in which there was an excess of value over cost for income tax purposes was \$51.7 million. For the year ended September 30, 2017, the aggregate gross unrealized depreciation for all investments in which there was an excess of cost for income tax purposes over value was \$277.8 million. Net unrealized depreciation based on the aggregate cost of investments for income tax purposes was \$226.1 million.

Note 9. Realized Gains or Losses and Net Unrealized Appreciation or Depreciation on Investments and Secured Borrowings

Realized Gains or Losses

Realized gains or losses are measured by the difference between the net proceeds from the sale or redemption and the cost basis of the investment without regard to unrealized appreciation or depreciation previously recognized, and include investments written-off during the period, net of recoveries. Realized losses may also be recorded in connection with the Company's determination that certain investments are considered worthless securities and/or meet the conditions for loss recognition per the applicable tax rules.

Net unrealized appreciation or depreciation reflects the net change in the valuation of the portfolio pursuant to the Company's valuation guidelines and the reclassification of any prior period unrealized appreciation or depreciation.

A summary of the Company's recorded investment realization events, excluding syndications of debt investments and sales of debt investments in the open market, for the year ended September 30, 2017 is shown in the table below:

Date	Portfolio Company	Investment Type	Consideration at Exit	Realized Gain (Loss)	Transaction
October 2016	Systems Maintenance Services Holdings, Inc.	Debt	\$ 19.0 million	\$	Full payoff
November 2016	First Star Aviation, LLC	Equity	2.5 million	(3.8 million)	Sale of equity investment
November 2016	HealthDrive Corporation	Debt	15.5 million	—	Full payoff
November 2016	The Active Network, Inc.	Debt	16.5 million	—	Full payoff
November 2016	Aden & Anais Merger Sub, Inc.	Debt	12.0 million	—	Full payoff
November 2016	Legalzoom.com, Inc.	Debt	9.0 million	_	Full payoff
December 2016	Discovery Practice Management, Inc.	Debt	33.7 million	_	Full payoff
December 2016	Ansira Partners, Inc.	Debt and Equity	38.6 million	0.4 million	Full payoff /sale of equity investment
December 2016	Aptean, Inc.	Debt	3.0 million	—	Full payoff
December 2016	Access Medical Acquisition, Inc.	Debt and Equity	12.6 million	—	Full payoff /sale of equity investment
December 2016	Ministry Brands, LLC	Debt	30.2 million	_	Full payoff
December 2016	Senior Loan Fund JV I, LLC	Debt	125.8 million	(19.9 million)	Restructuring
January 2017	First American Payment Systems, LP	Debt	18.3 million	—	Full payoff
January 2017	HSW RR, Inc.	Debt	45.0 million	—	Full payoff
February 2017	Teaching Strategies, LLC	Debt	7.2 million	—	Full payoff
February 2017	Vitera Healthcare Solutions, LLC	Debt	8.0 million	—	Full payoff
February 2017	TV Borrower US, LLC	Debt	30.0 million	—	Full payoff
February 2017	Onvoy, LLC	Debt	14.6 million	—	Full payoff
March 2017	Bracket Holding Corp.	Debt and Equity	34.2 million	1.7 million	Full payoff /sale of equity investment
March 2017	Epic Health Services, Inc.	Debt	31.9 million	_	Full payoff
March 2017	Five9, Inc.	Equity	0.8 million	0.5 million	Sale of equity investment
March 2017	Integrated Petroleum Technologies, Inc.	Debt	7.6 million	(11.1 million)	Restructuring
March 2017	NAVEX Global, Inc.	Debt	16.5 million	—	Full payoff
March 2017	Vention Medical, Inc.	Debt	2.3 million		Full payoff

NOTES TO CONSOLIDATED FINANCIAL STATEMENTS (in thousands, except share and per share amounts, percentages and as otherwise indicated)

March 2017	Express Group Holdings LLC	Debt and Equity	4.4 million	(22.3 million)	Partial payoff
March 2017	AdVenture Interactive, Corp.	Debt and Equity	24.3 million	(47.4 million)	Restructuring
April 2017	Tectum Holdings, Inc.	Debt	15.0 million	—	Full payoff
April 2017	TigerText, Inc.	Debt	5.0 million	—	Full payoff
April 2017	AirStrip Technologies, Inc.	Debt	16.0 million	—	Full payoff
April 2017	Cheddar's Casual Café, Inc.	Debt	10.0 million	—	Full payoff
May 2017	Tecomet Inc.	Debt	17.0 million	—	Full payoff
May 2017	Baart Programs, Inc.	Debt	35.2 million	—	Full payoff
June 2017	Eagle Hospital Physicians, LLC	Debt and Equity	13.5 million	(13.1 million)	Partial payoff
June 2017	National Spine and Pain Centers, LLC	Debt and Equity	32.0 million	0.7 million	Full payoff /sale of equity investment
June 2017	Idera, Inc.	Debt	25.9 million	—	Full payoff
July 2017	Dexter Axle Company	Equity	9.3 million	7.7 million	Sale of equity investment
July 2017	ExamSoft Worldwide, Inc.	Debt	12.9 million	—	Full payoff
July 2017	ERS Acquisition Corp.	Debt	3.7 million	(34.3 million)	Partial payoff
July 2017	My Alarm Center, LLC	Debt	3.4 million	—	Full payoff
July 2017	Swipely, Inc.	Debt and Equity	13.4 million	0.9 million	Full payoff /sale of equity investment
August 2017	Vitalyst Holdings, Inc.	Debt	19.9 million		Full payoff
August 2017	Omniplex World Services Corporation	Debt and Equity	12.0 million	0.1 million	Full payoff /sale of investment
August 2017	NAVEX Global, Inc.	Debt	28.4 million		Full payoff
August 2017	Worley Claims Services, LLC	Debt	7.0 million		Full payoff
August 2017	American Seafoods Group LLC	Debt	12.0 million		Full payoff
August 2017	Lytx, Inc.	Debt	24.0 million		Full payoff
August 2017	OBHG Management Services, LLC	Debt	14.8 million		Full payoff
August 2017	Scientific Games International, Inc.	Debt	12.0 million		Full payoff
August 2017	Alpha Topco Limited	Debt	3.0 million	—	Full payoff
August 2017	Asurion	Debt	5.0 million		Full payoff
September 2017	Comprehensive Pharmacy Services LLC	Debt	15.0 million	—	Full payoff
September 2017	Vandelay Industries Merger Sub, Inc.	Debt and Equity	45.9 million	5.6 million	Full payoff /sale of equity investment
September 2017	Lytx, Inc.	Equity	1.6 million	0.4 million	Preferred equity distribution
				\$ (133.9 million)	
			=		

During the year ended September 30, 2017, the Company received payments of \$92.8 million primarily in connection with syndications of debt investments to other investors and sales of debt investments in the open market and recorded an aggregate net realized loss of \$37.9 million on these transactions, including a realized loss of \$37.3 million from the sale of the Company's investment in the first and second lien term loans of Answers Corporation.

A summary of the Company's recorded investment realization events, excluding syndications of debt investments and sales of debt investments in the open market, for the year ended September 30, 2016 is shown in the table below:

NOTES TO CONSOLIDATED FINANCIAL STATEMENTS (in thousands, except share and per share amounts, percentages and as otherwise indicated)

Date	Portfolio Company	Investment Type	Consideration at Exit	Realized Gain (Loss)	Transaction
October 2015	Affordable Care, Inc.	Debt	\$ 23.3 million	\$ _	Full payoff
October 2015	CoAdvantage Corporation	Debt and Equity	16.4 million	0.7 million	Full payoff /sale of equity investment
October 2015	First Choice ER, LLC	Debt	119.0 million	—	Full payoff
October 2015	DigiCert, Inc.	Debt	33.3 million	_	Full payoff
October 2015	Idera, Inc.	Debt	7.4 million	_	Full payoff
December 2015	EducationDynamics, LLC	Debt	13.9 million	_	Full payoff
December 2015	World50, Inc.	Debt	14.2 million	_	Full payoff
January 2016	Crealta Pharmaceuticals LLC	Debt	20.0 million	_	Full payoff
February 2016	All Metro Health Care Services, Inc.	Debt	15.7 million	_	Full payoff
February 2016	Long's Drugs Incorporated	Debt	9.7 million	_	Full payoff
March 2016	Janrain, Inc.	Debt	4.5 million	_	Full payoff
March 2016	Miche Group, LLC	Debt and Equity	0.8 million	(8.1 million)	Partial payoff /sale of equity investment
March 2016	CCCG, LLC	Debt and Equity	15.2 million	(17.2 million)	Restructuring
April 2016	Traffic Solutions Holdings, Inc.	Debt	17.2 million	_	Full payoff
April 2016	Ameritox Ltd.	Debt and Equity	61.1 million	(42.8 million)	Restructuring
May 2016	Yeti Acquisition, LLC.	Debt	54.9 million	_	Full payoff
May 2016	Conviva Inc.	Debt	4.6 million	—	Full payoff
June 2016	GTCR Valor Companies	Debt	3.7 million	—	Full payoff
July 2016	Cardon Healthcare Network, LLC	Equity	1.6 million	1.4 million	Sale of equity investment
July 2016	Five9, Inc.	Debt	18.0 million	—	Full payoff
August 2016	First Star Aviation, LLC	Debt	3.2 million	_	Full payoff
August 2016	Penn Foster, Inc.	Debt	29.1 million	—	Full payoff
August 2016	xMatters, Inc.	Debt	15.0 million	_	Full payoff
August 2016	QuorumLabs, Inc.	Debt	3.0 million	(4.2 million)	Partial payoff
September 2016	Mansell Group, Inc.	Debt	7.8 million	_	Full payoff
September 2016	Phoenix Brands Merger Sub LLC	Debt	2.7 million	(28.7 million)	Partial payoff
September 2016	Rocket Software, Inc.	Debt	10.5 million	_	Full payoff
September 2016	OnCourse Learning Corporation	Debt	19.2 million	_	Full payoff
September 2016	Language Line, LLC	Debt	26.0 million	_	Full payoff
September 2016	JTC Education, Inc.	Debt	_	(22.3 million)	Write-off
				(\$ 121.2 million)	

During the year ended September 30, 2016, the Company received payments of \$241.9 million primarily in connection with syndications of debt investments to other investors and sales of debt investments in the open market and recorded an aggregate net realized loss of \$4.1 million on these transactions.

A summary of the Company's recorded investment realization events, excluding syndications of debt investments and sales of debt investments in the open market, for the year ended September 30, 2015 is shown in the table below:

NOTES TO CONSOLIDATED FINANCIAL STATEMENTS (in thousands, except share and per share amounts, percentages and as otherwise indicated)

Date	Portfolio Company	Investment Type	Consideration at Exit	Realized Gain (Loss)	Transaction
October 2014	Miche Bag, LLC	Debt and Equity	\$ 2.7 million	\$ (17.9 million)	Restructuring
October 2014	Teaching Strategies, LLC	Debt	74.4 million	_	Full payoff
October 2014	SugarSync, Inc.	Debt	6.5 million	_	Full payoff
November 2014	Olson + Co., Inc.	Debt	8.6 million	_	Full payoff
November 2014	American Cadastre, LLC	Debt	5.6 million	_	Full payoff
December 2014	Drugtest, Inc.	Debt	35.8 million	_	Full payoff
December 2014	Charter Brokerage, LLC	Debt	39.5 million	_	Full payoff
December 2014	CRGT, Inc.	Debt	27.7 million	_	Full payoff
December 2014	Devicor Medical Products, Inc.	Debt	12.5 million	_	Full payoff
December 2014	CT Technologies Intermediate Holdings, Inc.	Debt	12.0 million	_	Full payoff
February 2015	Enhanced Recovery Company, LLC	Debt	27.8 million	_	Full payoff
February 2015	HealthEdge Software, Inc.	Debt	17.5 million	_	Full payoff
April 2015	Digi-Star Acquisition Holdings, Inc.	Debt and Equity	17.5 million	0.5 million	Full payoff /sale of equity investment
April 2015	Total Military Management, Inc.	Debt	2.5 million	—	Full payoff
May 2015	Garretson Firm Resolution Group, Inc.	Debt	5.1 million		Full payoff
June 2015	HFG Holdings, LLC	Debt and Equity	115.8 million	(4.4 million)	Full payoff /sale of equity investment
June 2015	Welocalize, Inc.	Equity	6.0 million	2.6 million	Sale of equity investment
June 2015	Physicians Pharmacy Alliance, Inc.	Debt	10.2 million	_	Full payoff
June 2015	Meritas Schools Holdings, LLC	Debt	19.5 million	_	Full payoff
June 2015	Royal Adhesives and Sealants, LLC	Debt	10.5 million	_	Full payoff
June 2015	All Web Leads, Inc.	Debt	24.7 million	—	Full payoff
June 2015	Puerto Rico Cable Acquisition Company Inc.	Debt	27.0 million	_	Full payoff
June 2015	Edmentum, Inc.	Debt and Equity	9.1 million	(7.9 million)	Restructuring
July 2015	Specialized Education Services, Inc.	Debt	26.3 million	_	Full payoff
September 2015	2Checkout.com, Inc.	Debt	2.0 million	—	Full payoff
September 2015	ShareThis, Inc.	Debt	15.0 million		Full payoff
September 2015	Salus CLO 2012-1, Ltd.	Debt	29.5 million	—	Full payoff
				(\$ 27.1 million)	

During the year ended September 30, 2015, the Company received payments of \$749.8 million in connection with syndications of debt investments to other investors, sales of debt investments in the open market, and repayment of secured borrowings and recorded an aggregate net realized loss of \$0.8 million on these transactions.

Net Unrealized Appreciation or Depreciation on Investments and Secured Borrowings

During the years ended September 30, 2017, September 30, 2016 and September 30, 2015, the Company recorded net unrealized depreciation on investments and secured borrowings of \$97.8 million, \$48.0 million and \$71.0 million, respectively. For the year ended September 30, 2017, this consisted of \$163.4 million of net unrealized depreciation on debt investments, \$93.1 million of net unrealized depreciation on equity investments and \$0.3 million of net unrealized appreciation on secured borrowings, offset by \$159.0 million of net reclassifications to realized losses (resulting in unrealized appreciation).

For the year ended September 30, 2016, the Company's net unrealized depreciation consisted of \$147.0 million of net unrealized depreciation on debt investments, \$0.6 million of net unrealized depreciation on equity investments and \$0.1 million of net unrealized appreciation on secured borrowings, offset by \$99.7 million of net reclassifications to realized losses (resulting in unrealized appreciation).

For the year ended September 30, 2015, the Company's net unrealized depreciation consisted of \$91.2 million of net unrealized depreciation on debt investments and \$0.2 million of net unrealized depreciation on equity investments, offset by \$19.7 million of net

NOTES TO CONSOLIDATED FINANCIAL STATEMENTS

(in thousands, except share and per share amounts, percentages and as otherwise indicated)

reclassifications to realized losses (resulting in unrealized appreciation) and \$0.7 million of net unrealized depreciation on secured borrowings.

Note 10. Concentration of Credit Risks

The Company deposits its cash with financial institutions and at times such balances may be in excess of the FDIC insurance limit. The Company limits its exposure to credit loss by depositing its cash with high credit quality financial institutions and monitoring their financial stability.

Note 11. Related Party Transactions

As of September 30, 2017, the Company was party to a fourth amended and restated investment advisory agreement with FSM, which was the Company's investment adviser through the closing of the Transaction. Under this investment advisory agreement, the Company paid FSM a fee for its services consisting of two components - a base management fee and an incentive fee. The fourth amended and restated investment advisory agreement changed the structure of the subordinated incentive fee on income as described below. The other commercial terms of the Company's existing investment advisory relationship with FSM under the third amended and restated investment advisory agreement between FSM and the Company remained unchanged.

Base Management Fee

Prior to December 31, 2015, the base management fee was calculated at an annual rate of 2.0% of the Company's gross assets, including any borrowings for investment purposes but excluding cash and cash equivalents. The base management fee is payable quarterly in arrears and the fee for any partial month or quarter was appropriately prorated.

On January 20, 2016, the Company announced that FSM agreed to an amendment to the investment advisory agreement to permanently reduce the base management fee. Beginning January 1, 2016, the base management fee on total gross assets (excluding cash and cash equivalents) was reduced from 2.0% to 1.75%. The other commercial terms of the Company's existing investment advisory arrangement with FSM remained unchanged.

For the years ended September 30, 2017, September 30, 2016 and September 30, 2015, base management fees (net of waivers) incurred were \$31.1 million, \$41.1 million and \$51.1 million, respectively.

For the years ended September 30, 2017, September 30, 2016 and September 30, 2015, FSM voluntarily waived a portion of the base management fee which resulted in waivers of \$0.2 million, \$0.3 million and \$0.5 million, respectively.

Incentive Fee

As of September 30, 2017, the incentive fee consisted of two parts. The first part ("Part I incentive fee," "income incentive fee" or "subordinated incentive fee on income") was calculated and payable quarterly in arrears based on the Company's "Pre-Incentive Fee Net Investment Income" for the immediately preceding fiscal quarter. For this purpose, "Pre-Incentive Fee Net Investment Income" meant interest income, dividend income and any other income (including any other fees (other than fees for providing managerial assistance), such as commitment, origination, structuring, diligence and consulting fees or other fees that the Company received from portfolio companies) accrued during the fiscal quarter, minus the Company's operating expenses for the quarter (including the base management fee, expenses payable under the Company's Prior Administration Agreement, and any interest expense and dividends paid on any issued and outstanding preferred stock, but excluding the incentive fee). Pre-Incentive Fee Net Investment Income included, in the case of investments with a deferred interest feature (such as OID, debt instruments with PIK interest and zero coupon securities), accrued income that the Company had not yet received in cash. Pre-Incentive Fee Net Investment Income did not include any realized capital gains, realized capital losses or unrealized capital appreciation.

Effective as of January 1, 2017, Pre-Incentive Fee Net Investment Income, expressed as a rate of return on the value of the Company's net assets at the end of the immediately preceding fiscal quarter, was compared to a "hurdle rate" of 1.75% per quarter, subject to a "catch-up" provision measured as of the end of each fiscal quarter. The Company's net investment income used to calculate this part of the incentive fee was also included in the amount of its gross assets used to calculate the base management fee. Effective as of January 1, 2017, the calculation of the subordinated incentive fee on income for each quarter was as follows:

NOTES TO CONSOLIDATED FINANCIAL STATEMENTS (in thousands, except share and per share amounts, percentages and as otherwise indicated)

- No subordinated incentive fee on income was payable to FSM in any fiscal quarter in which the Company's Pre-Incentive Fee Net Investment Income did not exceed the preferred return rate of 1.75% (the "preferred return" or "hurdle");
- 100% of the Company's Pre-Incentive Fee Net Investment Income, if any, that exceeded the preferred return but was less than or equal to 2.1875% in any fiscal quarter was payable to FSM. This portion of the Company's subordinated incentive fee on income was referred to as the "catch-up" provision, and it was intended to provide FSM with an incentive fee of 20% on all of the Company's Pre-Incentive Fee Net Investment Income when the Company's Pre-Incentive Fee Net Investment Income reached 2.1875% on net assets in any fiscal quarter; and
- For any quarter in which the Company's Pre-Incentive Fee Net Investment Income exceeded 2.1875% on net assets, the subordinated incentive fee on income was equal to 20% of the amount of the Company's Pre-Incentive Fee Net Investment Income, as the preferred return and catch-up would have been achieved.

Effective as of January 1, 2017, the subordinated incentive fee on income was subject to a total return hurdle. In the event the cumulative subordinated incentive fee on income accrued for the Lookback Period (after giving effect to any reduction(s) pursuant to this paragraph for any prior fiscal quarters of the Lookback Period but not the quarter of calculation) exceeded 20.0% of the cumulative net increase in net assets resulting from operations during the Lookback Period, then the subordinated incentive fee on income for the quarter would have been reduced by an amount equal to (1) 25% of the subordinated incentive fee on income for the quarter would have been reduced by an amount equal to (1) 25% of the subordinated incentive fee on income calculated for such quarter (prior to giving effect to any reduction pursuant to this paragraph) less (2) any base management fees waived by FSM for such fiscal quarter. For this purpose, the "cumulative net increase in net assets resulting from operations" was an amount, if positive, equal to the sum of Pre-Incentive Fee Net Investment Income, base management fees, realized gains and losses and unrealized capital appreciation and depreciation of the Company for the Lookback Period. "Lookback Period" meant the period commencing January 1, 2017 and ending on the last day of the fiscal quarter for which the subordinated incentive fee on income was being calculated.

There was no accumulation of amounts on the hurdle rate from quarter to quarter and accordingly there was no clawback of amounts previously paid if subsequent quarters were below the quarterly hurdle and there was no delay of payment if prior quarters were below the quarterly hurdle.

Prior to effectiveness of the fourth amended and restated investment advisory agreement on January 1, 2017, the Part I incentive fee was calculated and payable as follows:

- No Part I incentive fee was payable to FSM in any fiscal quarter in which the Company's Pre-Incentive Fee Investment Income did not exceed a hurdle rate of 2.00%;
- 100% of the Company's Pre-Incentive Fee Net Investment Income, if any, that exceeded the 2.0% hurdle rate but was less than or equal to 2.5% was
 payable to FSM. This portion of the Company's Part I incentive fee was referred to as the "catch-up" and was intended to provide the Investment
 Adviser with an incentive fee of 20% on all of the Company's Pre-Incentive Fee Net Investment Income when the Company's Pre-Incentive Fee Net
 Investment Income reached 2.5% in any fiscal quarter; and
- 20% of the amount of the Company's Pre-Incentive Fee Net Investment Income, if any, that exceeded 2.5% in any fiscal quarter was payable to FSM, as the preferred return and catch-up would have been achieved.

Prior to January 1, 2017, the Part I incentive fee was not subject to a total return hurdle.

As of September 30, 2017, the second part of the incentive fee ("Part II Incentive Fee" or "capital gain incentive fee") was determined and payable in arrears as of the end of each fiscal year (or upon termination of the investment advisory agreement, as of the termination date) and equaled 20% of the Company's realized capital gains, if any, on a cumulative basis from inception through the end of each fiscal year, computed net of all realized capital losses and unrealized capital depreciation on a cumulative basis, less the aggregate amount of any previously paid capital gain incentive fees.

GAAP requires the Company to accrue for the theoretical capital gain incentive fee that would be payable after giving effect to the net unrealized capital appreciation. A fee so calculated and accrued would not be payable under the investment advisory agreement, and may never be paid based upon the computation of capital gain incentive fees in subsequent periods. Amounts ultimately paid under the investment advisory agreement will be consistent with the formula reflected in the investment advisory agreement. The Company did not currently accrue for capital gain incentive fees as of September 30, 2017 due to the accumulated realized and unrealized losses in the portfolio.

For the years ended September 30, 2017, September 30, 2016 and September 30, 2015, incentive fees were \$10.7 million (net of a \$1.1 million reduction due to the total return hurdle), \$22.1 million and \$28.6 million, respectively.

NOTES TO CONSOLIDATED FINANCIAL STATEMENTS (in thousands, except share and per share amounts, percentages and as otherwise indicated)

At September 30, 2017 and September 30, 2016, the Company had a liability on its Consolidated Statements of Assets and Liabilities in the amount of \$6.8 million and \$16.0 million, respectively, reflecting the unpaid portion of the base management fee and Part I incentive fee payable to FSM.

Prior Administration Agreement

As of September 30, 2017, the Company was party to the Prior Administration Agreement with FSC CT. Under the Prior Administration Agreement with FSC CT, administrative services were provided to the Company, including providing the Company with its principal executive offices and equipment, and clerical, bookkeeping and recordkeeping services at such facilities. Under the Prior Administration Agreement, FSC CT also performed or oversaw the performance of the Company's required administrative services, which included being responsible for the financial records which the Company is required to maintain and preparing reports to the Company's stockholders and reports filed with the SEC. In addition, FSC CT assisted the Company in determining and publishing the Company's net asset value, oversaw the preparation and filing of the Company's tax returns and the printing and dissemination of reports to the Company's stockholders, and generally oversaw the payment of the Company's expenses and the performance of administrative and professional services rendered to the Company by others. For providing these services, facilities and personnel, the Company reimbursed FSC CT the allocable portion of overhead and other expenses incurred by FSC CT in performing its obligations under the Prior Administration Agreement, including rent and the Company's allocable portion of the costs of compensation and related expenses of the Company's Chief Financial Officer and Chief Compliance Officer and their staffs. Such reimbursement was at cost with no profit to, or markup by, FSC CT. As of September 30, 2017, the Company utilized office space in Greenwich, CT that was leased by FSC CT from an entity controlled by the chief executive officer of FSM and FSC CT, Mr. Leonard M. Tannenbaum. As of September 30, 2017, the Company also utilized additional office space that was leased by affiliates of FSM and FSC CT in Chicago, IL. Any reimbursement for a portion of the rent at this location was at cost with no profit to, or markup by, FSC CT. As of September 30, 2017, FSC CT would also provide, on the Company's behalf, managerial assistance to the Company's portfolio companies. The Prior Administration Agreement with FSC CT was terminable by either party without penalty upon 60 days' written notice to the other party.

For the year ended September 30, 2017, the Company accrued administrative expenses of \$4.3 million, including \$2.1 million of general and administrative expenses, which was due to FSC CT. For the year ended September 30, 2016, the Company accrued administrative expenses of \$4.0 million, including \$2.1 million of general and administrative expenses, which was due to FSC CT. For the year ended September 30, 2016, the Company accrued administrative expenses of \$4.0 million, including \$2.1 million of general and administrative expenses, which was due to FSC CT. For the year ended September 30, 2015, the Company accrued administrative expenses of \$6.9 million, including \$3.8 million of general and administrative expenses, which was due to FSC CT.

As of September 30, 2017 and September 30, 2016, \$1.8 million and \$2.2 million was included in "Due to FSC CT" in the Consolidated Statements of Assets and Liabilities, respectively.

Common Stock held by FSAM and Principals

Based on reports filed with the SEC, as of September 30, 2017, a subsidiary of FSAM reported holdings of 8,399,520 shares of the Company's common stock, which represents approximately 6.0% of the Company's common stock outstanding.

Based on reports filed with the SEC, Mr. Leonard M. Tannenbaum, a holder of greater than 10% of the Company's common stock, purchased shares of the Company's common stock on March 9, 2017 and March 10, 2017 at prices less than or equal to \$4.40 per share that were matchable under Section 16(b) of the Securities Exchange Act of 1934, as amended (the "Exchange Act"), to the extent of 242,289 shares, with his sale of an aggregate of 242,289 shares of the Company's common stock at prices ranging from \$5.55 to \$5.61 per share that occurred between December 13, 2016 and December 29, 2016. Upon settlement of the trades, Mr. Tannenbaum paid to the Company \$0.3 million, representing the full amount of the profit realized in connection with the short-swing transaction, less transaction costs. The Company recorded this transaction as capital contributions from stockholders on the Consolidated Statements of Changes in Net Assets. Based on reports filed with the SEC, as of September 30, 2017, Mr. Tannenbaum directly and indirectly held 18,644,899 shares of the Company's common stock, which represents approximately 13.2% of the Company's common stock outstanding.

NOTES TO CONSOLIDATED FINANCIAL STATEMENTS (in thousands, except share and per share amounts, percentages and as otherwise indicated)

Note 12. Financial Highlights

	Year ended September 30, 2017	Year ended September 30, 2016	Year ended September 30, 2015	Year ended September 30, 2014	Year ended September 30, 2013
Net asset value at beginning of period	\$7.97	\$9.00	\$9.64	\$9.85	\$9.92
Net investment income (4)	0.51	0.72	0.75	1.00	1.04
Net unrealized appreciation (depreciation) on investments and secured borrowings (4)	(0.69)	(0.33)	(0.46)	(0.23)	0.12
Net realized gain (loss) on investments and secured borrowings (4)	(1.21)	(0.84)	(0.19)	0.02	(0.24)
Distributions to stockholders (4)	(0.47)	(0.67)	(0.79)	(0.94)	(0.90)
Tax return of capital (4)	—	(0.05)	—	(0.06)	(0.25)
Net issuance/repurchases of common stock (4)	0.05	0.14	0.05	—	0.16
Net asset value at end of period	\$6.16	\$7.97	\$9.00	\$9.64	\$9.85
Per share market value at beginning of period	\$5.81	\$6.17	\$9.18	\$10.29	\$10.98
Per share market value at end of period	\$5.47	\$5.81	\$6.17	\$9.18	\$10.29
Total return (1)	2.84%	7.02%	(27.18)%	(0.97)%	4.89%
Common shares outstanding at beginning of period	143,259	150,263	153,340	139,041	91,048
Common shares outstanding at end of period	140,961	143,259	150,263	153,340	139,041
Net assets at beginning of period	\$1,142,288	\$1,353,094	\$1,478,475	\$1,368,872	\$903,570
Net assets at end of period	\$867,657	\$1,142,288	\$1,353,094	\$1,478,475	\$1,368,872
Average net assets (2)	\$1,018,498	\$1,229,639	\$1,413,357	\$1,393,635	\$1,095,225
Ratio of net investment income to average net assets	7.13%	8.68%	8.13%	10.23%	10.50%
Ratio of total expenses to average net assets (excluding base management fee waiver and insurance recovery)	10.49%	13.09%	10.69%	10.91%	9.95%
Effect of base management fee waiver	(0.02)%	(0.03)%	(0.04)%	(0.05)%	(0.21)%
Effect of insurance recoveries	(0.12)%	(1.58)%	—	—	—
Ratio of net expenses to average net assets	10.35%	11.48%	10.65%	10.86%	9.74%
Ratio of portfolio turnover to average investments at fair value	39.06%	23.39%	23.02%	25.50%	38.22%
Weighted average outstanding debt (3)	\$982,372	\$1,190,105	\$1,228,413	\$1,110,021	\$597,596
Average debt per share (4)	\$6.95	\$8.07	\$8.02	\$7.82	\$5.42

(1) Total return equals the increase or decrease of ending market value over beginning market value, plus distributions, divided by the beginning market value, assuming dividend reinvestment prices obtained under the Company's DRIP.

(2) Calculated based upon the weighted average net assets for the period.

(3) Calculated based upon the weighted average of loans payable for the period.

(4) Calculated based upon weighted average shares outstanding for the period.

Note 13. Convertible Notes

On April 12, 2011, the Company issued \$152.0 million unsecured convertible notes (the "Convertible Notes"), including \$2.0 million issued to Leonard M. Tannenbaum, the Company's former Chief Executive Officer. The Convertible Notes were issued pursuant to an Indenture, dated April 12, 2011 (the "Indenture"), between the Company and the Deutsche Bank Trust Company Americas (the "Trustee").

The Convertible Notes matured on April 1, 2016 and the Company repaid in full the \$115.0 million of outstanding Convertible Notes on their maturity date. The Convertible Notes bore interest at a rate of 5.375% per annum and were repaid using cash on hand and borrowings under the ING facility.

The Convertible Notes bore interest that was payable semiannually in arrears on April 1 and October 1 of each year. The Convertible Notes were the Company's unsecured obligations and ranked senior in right of payment to the Company's indebtedness that

NOTES TO CONSOLIDATED FINANCIAL STATEMENTS (in thousands, except share and per share amounts, percentages and as otherwise indicated)

was expressly subordinated in right of payment to the Convertible Notes; equal in right of payment to the Company's unsecured indebtedness that was not so subordinated; effectively junior in right of payment to any of the Company's secured indebtedness to the extent of the value of the assets securing such indebtedness; and structurally junior to all indebtedness (including trade payables) incurred by the Company's subsidiaries or financing vehicles.

On or after January 1, 2016 until the close of business on March 31, 2016, holders could have converted their Convertible Notes at any time. Upon conversion, the Company would have been obligated to deliver shares of its common stock based on a conversion rate that was subject to periodic adjustment.

The Company could not redeem the Convertible Notes prior to maturity. No sinking fund was provided for the Convertible Notes. In addition, if certain corporate events occurred in respect of the Company, holders of the Convertible Notes could have required the Company to repurchase for cash all or part of their Convertible Notes at a repurchase price equal to 100% of the principal amount of the Convertible Notes to be repurchased, plus accrued and unpaid interest through, but excluding, the required repurchase date.

For the year ended September 30, 2016, the Company recorded interest expense of \$3.4 million related to the Convertible Notes. For the year ended September 30, 2015, the Company recorded interest expense of \$6.8 million related to the Convertible Notes.

Note 14. Unsecured Notes

2019 Notes

On February 26, 2014, the Company issued \$250.0 million in aggregate principal amount of its 4.875% unsecured notes due 2019 (the "2019 Notes") for net proceeds of \$244.4 million after deducting OID of \$1.4 million, underwriting commissions and discounts of \$3.7 million and offering costs of \$0.5 million. The OID on the 2019 Notes is amortized on a straight-line basis over the term of the notes.

The 2019 Notes were issued pursuant to an indenture, dated April 30, 2012, as supplemented by the supplemental indenture, dated February 26, 2014 (collectively, the "2019 Notes Indenture"), between the Company and the Trustee. The 2019 Notes are the Company's general unsecured obligations that rank senior in right of payment to all of the Company's existing and future indebtedness that is expressly subordinated in right of payment to the 2019 Notes. The 2019 Notes rank equally in right of payment with all of the Company's existing and future liabilities that are not so subordinated. The 2019 Notes effectively rank junior to any of the Company's secured indebtedness (including unsecured indebtedness that the Company later secures) to the extent of the value of the assets securing such indebtedness. The 2019 Notes rank structurally junior to all existing and future indebtedness (including trade payables) incurred by the Company's subsidiaries, financing vehicles or similar facilities.

Interest on the 2019 Notes is paid semi-annually on March 1 and September 1 at a rate of 4.875% per annum. The 2019 Notes mature on March 1, 2019 and may be redeemed in whole or in part at any time or from time to time at the Company's option prior to maturity.

The 2019 Notes Indenture contains certain covenants, including covenants requiring the Company's compliance with (regardless of whether the Company is subject to) the restrictions on dividends, distributions and purchase of capital stock set forth in Section 18(a)(1)(B) as modified by Section 61(a) (1) of the 1940 Act, as well as covenants requiring the Company to provide financial information to the holders of the 2019 Notes and the Trustee if the Company ceases to be subject to the reporting requirements of the Exchange Act. These covenants are subject to limitations and exceptions that are described in the 2019 Notes Indenture. The Company may repurchase the 2019 Notes in accordance with the 1940 Act and the rules promulgated thereunder. In addition, holders of the 2019 Notes can require the Company to repurchase the 2019 Notes at 100% of their principal amount upon the occurrence of certain change of control events as described in the 2019 Notes Indenture. The 2019 Notes Were issued in minimum denominations of \$2,000 and integral multiples of \$1,000 in excess thereof. During the year ended September 30, 2017, 2016 and 2015, the Company did not repurchase any of the 2019 Notes in the open market.

For the years ended September 30, 2017, 2016 and 2015, the Company recorded interest expense of \$13.3 million, \$13.3 million and \$13.4 million, respectively, related to the 2019 Notes.

As of September 30, 2017, there were \$250.0 million of 2019 Notes outstanding, which had a carrying value and fair value of \$248.4 million and \$250.6 million, respectively. As of September 30, 2016, there were \$250.0 million of 2019 Notes outstanding, which had a carrying value and fair value of \$247.3 million and \$256.9 million, respectively.

NOTES TO CONSOLIDATED FINANCIAL STATEMENTS (in thousands, except share and per share amounts, percentages and as otherwise indicated)

2024 Notes

On October 18, 2012, the Company issued \$75.0 million in aggregate principal amount of its 5.875% unsecured notes due 2024 (the "2024 Notes") for net proceeds of \$72.5 million after deducting underwriting commissions of \$2.2 million and offering costs of \$0.3 million.

The 2024 Notes were issued pursuant to an indenture, dated April 30, 2012, as supplemented by the first supplemental indenture, dated October 18, 2012 (collectively, the "2024 Notes Indenture"), between the Company and the Trustee. The 2024 Notes are the Company's unsecured obligations and rank senior in right of payment to the Company's existing and future indebtedness that is expressly subordinated in right of payment to the 2024 Notes; equal in right of payment to the Company's existing and future unsecured indebtedness that is not so subordinated; effectively junior in right of payment to any of the Company's secured indebtedness (including existing unsecured indebtedness that the Company later secures) to the extent of the value of the assets securing such indebtedness; and structurally junior to all existing and future indebtedness (including trade payables) incurred by the Company's subsidiaries or financing vehicles.

Interest on the 2024 Notes is paid quarterly in arrears on January 30, April 30, July 30 and October 30, at a rate of 5.875% per annum. The 2024 Notes mature on October 30, 2024 and may be redeemed in whole or in part at any time or from time to time at the Company's option on or after October 30, 2017. As of September 30, 2017, the 2024 Notes were listed on the New York Stock Exchange under the trading symbol "FSCE" with a par value of \$25.00 per note. As of October 17, 2017, the 2024 Notes were listed on the New York Stock Exchange under the trading symbol "FSCE" with a par value of \$25.00 per note. As of October 17, 2017, the 2024 Notes were listed on the New York Stock Exchange under the trading symbol "OSLE."

The 2024 Notes Indenture contains certain covenants, including covenants requiring the Company's compliance with (regardless of whether the Company is subject to) the asset coverage requirements set forth in Section 18(a)(1)(A) as modified by Section 61(a)(1) of the 1940 Act and with the restrictions on dividends, distributions and purchase of capital stock set forth in Section 18(a)(1)(B) as modified by Section 61(a)(1) of the 1940 Act, as well as covenants requiring the Company to provide financial information to the holders of the 2024 Notes and the Trustee if the Company ceases to be subject to the reporting requirements of the Exchange Act. These covenants are subject to limitations and exceptions that are described in the 2024 Notes Indenture. The Company may repurchase the 2024 Notes in accordance with the 1940 Act and the rules promulgated thereunder. Any 2024 Notes repurchased by the Company may, at the Company's option, be surrendered to the Trustee for cancellation, but may not be reissued or resold by the Company. Any 2024 Notes

2017, 2016 and 2015, the Company did not repurchase any of the 2024 Notes in the open market.

For each of the years ended September 30, 2017, 2016 and 2015, the Company recorded interest expense of \$4.6 million related to the 2024 Notes.

surrendered for cancellation will be promptly canceled and no longer outstanding under the 2024 Notes Indenture. During the years ended September 30,

As of September 30, 2017, there were \$75.0 million of 2024 Notes outstanding, which had a carrying value and fair value of \$73.5 million and \$76.0 million, respectively. As of September 30, 2016, there were \$75.0 million of 2024 Notes outstanding, which had a carry value and fair value of \$73.3 million and \$76.7 million, respectively.

2028 Notes

In April and May 2013, the Company issued \$86.3 million in aggregate principal amount of its 6.125% unsecured notes due 2028 (the "2028 Notes") for net proceeds of \$83.4 million after deducting underwriting commissions of \$2.6 million and offering costs of \$0.3 million.

The 2028 Notes were issued pursuant to an indenture, dated April 30, 2012, as supplemented by the second supplemental indenture, dated April 4, 2013 (collectively, the "2028 Notes Indenture"), between the Company and the Trustee. The 2028 Notes are the Company's unsecured obligations and rank senior in right of payment to the Company's existing and future indebtedness that is expressly subordinated in right of payment to the 2028 Notes; equal in right of payment to the Company's existing and future unsecured indebtedness that is not so subordinated; effectively junior in right of payment to any of the Company's secured indebtedness (including existing unsecured indebtedness that it later secures) to the extent of the value of the assets securing such indebtedness; and structurally junior to all existing and future indebtedness (including trade payables) incurred by the Company's subsidiaries or financing vehicles.

Interest on the 2028 Notes is paid quarterly in arrears on January 30, April 30, July 30 and October 30, at a rate of 6.125% per annum. The 2028 Notes mature on April 30, 2028 and may be redeemed in whole or in part at any time or from time to time at the Company's option on or after April 30, 2018. As of September 30, 2017, the 2028 Notes were listed on the NASDAQ Global Select Market under the trading symbol "FSCFL." As of October 17, 2017, the 2028 Notes are listed on the NASDAQ Global Select Market under the trading symbol "SCFL." As of October 17, 2017, the 2028 Notes are listed on the NASDAQ Global Select Market under the trading symbol "OCSLL" with a par value of \$25.00 per note.

NOTES TO CONSOLIDATED FINANCIAL STATEMENTS (in thousands, except share and per share amounts, percentages and as otherwise indicated)

The 2028 Notes Indenture contains certain covenants, including covenants requiring the Company's compliance with (regardless of whether it is subject to) the asset coverage requirements set forth in Section 18(a)(1)(A) as modified by Section 61(a)(1) of the 1940 Act, as well as covenants requiring the Company to provide financial information to the holders of the 2028 Notes and the Trustee if it ceases to be subject to the reporting requirements of the Exchange Act. These covenants are subject to limitations and exceptions that are described in the 2028 Notes Indenture. The Company may repurchase the 2028 Notes in accordance with the 1940 Act and the rules promulgated thereunder. Any 2028 Notes repurchased by the Company may, at its option, be surrendered to the Trustee for cancellation, but may not be reissued or resold by the Company. Any 2028 Notes surrendered for cancellation will be promptly canceled and no longer outstanding under the 2028 Notes Indenture. During the years ended September 30, 2017, 2016 and 2015, the Company did not repurchase any of the 2028 Notes in the open market.

For each of the years ended September 30, 2017, 2016 and 2015, the Company recorded interest expense of \$5.5 million related to the 2028 Notes.

As of September 30, 2017, there were \$84.2 million of 2028 Notes outstanding, which had a carrying value and fair value of \$84.2 million and \$87.5 million, respectively. As of September 30, 2016, there were \$86.3 million of 2028 Notes outstanding, which had a carrying value and fair value of \$84.0 and \$88.7 million, respectively.

Note 15. Secured Borrowings

See Note 2 "Secured Borrowings" for a description of the Company's accounting treatment of secured borrowings.

As of September 30, 2017, secured borrowings at fair value totaled \$13.3 million and the fair value of the investment that is associated with these secured borrowings was \$40.9 million. These secured borrowings were the result of the Company's completion of partial loan sales totaling \$22.8 million of a senior secured debt investment during the fiscal year ended September 30, 2014 that did not meet the definition of a participating interest. As a result, sale treatment was not allowed and these partial loan sales were treated as secured borrowings. The Company receives loan servicing fees as it continues to serve as administrative agent for this investment. As a result, the Company earns servicing fees in connection with the loans that were partially sold. During the year ended September 30, 2017, 2016 and 2015, there were \$5.4 million, \$2.9 million and \$62.8 million of net repayments on secured borrowings, respectively.

For the years ended September 30, 2017, 2016 and 2015, the secured borrowings bore interest at a weighted average interest rate of 8.08%, 7.26% and 4.80%, respectively. For the years ended September 30, 2017, 2016 and 2015, the Company recorded interest expense of \$1.2 million, \$1.5 million and \$1.7 million, respectively, related to the secured borrowings.

As of September 30, 2017, there were \$13.5 million of secured borrowings outstanding, which had a fair value of \$13.3 million. As of September 30, 2016, there were \$18.9 million of secured borrowings outstanding, which had a fair value of \$18.4 million.

Note 16. Commitments and Contingencies

SEC Examination and Investigation

On March 23, 2016, the Division of Enforcement of the SEC sent document subpoenas and document preservation notices to the Company, FSAM, FSCO GP LLC - General Partner of Fifth Street Opportunities Fund, L.P. ("FSOF") and OCSI. The subpoenas sought production of documents relating to a variety of issues principally related to the activities of FSM, including those raised in an ordinary-course examination of FSM by the SEC's Office of Compliance Inspections and Examinations that began in October 2015, and in the previous disclosed securities class actions and other previously disclosed litigation. The subpoenas were issued pursuant to a formal order of private investigation captioned In the Matter of the Fifth Street Group of Companies, No. HO-12925, dated March 23, 2016, which addresses (among other things) (i) the valuation of the Company's portfolio companies and investments, (ii) the expenses allocated or charged to the Company and OCSI, (iii) FSOF's trading in the securities of publicly traded business development companies, (iv) statements to the Board of Directors, other representatives of pooled investment vehicles, investors, or prospective investors concerning the fair value of the Company's portfolio companies or investments as well as expenses allocated or charged to the Company and OCSI, (v) various issues relating to adoption and implementation of policies and procedures under the Investment Advisers Act of 1940, as amended (the "Advisers Act"), (vi) statements and/or potential omissions in the entities' SEC filings, (vii) the entities' books, records, and accounts and whether they fairly and accurately reflected the entities' transactions and dispositions of assets, and (viii) several other issues relating to corporate books and records. The formal order cites various provisions of the Securities Act of 1933, as amended, the Exchange Act and the Advisers Act, as well as rules promulgated under those Acts, as the bases of the investigation. The Company is cooperating with the Division of Enforcemen

NOTES TO CONSOLIDATED FINANCIAL STATEMENTS (in thousands, except share and per share amounts, percentages and as otherwise indicated)

Legal Costs

In connection with previously disclosed litigation, the Company incurred professional fees of \$0.1 million during the year ended September 30, 2017, respectively, and received insurance reimbursements related to previously incurred professional fees of \$1.3 million during the year ended September 30, 2017. During the year ended September 30, 2016, the Company incurred professional fees of \$9.9 million and received insurance reimbursements related to previously incurred professional fees of \$0.1 million during the year ended September 30, 2017. During the year ended September 30, 2016, the Company incurred professional fees of \$9.9 million and received insurance reimbursements related to previously incurred professional fees of \$0.1 million. FSAM may seek indemnification with respect to any losses and expenses it may incur in connection with these lawsuits.

Off-Balance Sheet Arrangements

The Company may be a party to financial instruments with off-balance sheet risk in the normal course of business to meet the financial needs of its companies. As of September 30, 2017, the Company's only off-balance sheet arrangements consisted of \$118.1 million of unfunded commitments, which was comprised of \$107.3 million to provide debt financing to certain of its portfolio companies, \$1.3 million to provide equity financing to SLF JV I and \$9.5 million related to unfunded limited partnership interests. As of September 30, 2016, the Company's only off-balance sheet arrangements consisted of \$215.7 million of unfunded commitments, which was comprised of \$191.7 million to provide debt financing to certain of its portfolio companies, \$1.4.1 million to provide debt and equity financing to SLF JV I and \$9.9 million related to unfunded limited partnership interests. Such commitments are subject to its portfolio companies' satisfaction of certain financial and nonfinancial covenants and may involve, to varying degrees, elements of credit risk in excess of the amount recognized in the Company's Consolidated Statements of Assets and Liabilities.

A list of unfunded commitments by investment (consisting of revolvers, term loans with delayed draw components, SLF JV I subordinated notes and LLC interests, and limited partnership interests) as of September 30, 2017 and September 30, 2016 is shown in the table below:

Lift Brack Holdings, Inc.\$1,0003,000P2 Upstream Acquisition Co.0,0000,000P2 Upstream Acquisition Co.0,0000,000Valket Meger Sub, Inc.8,3338,333Edge Fitness, LLC8,3336,8353BeyondTust Software, Inc.5,9495,9495EOS Fitness Opeo Holdings, LLC5,0005,9595COS Fitnes Opeo Holdings, LLC3,0003,000Dominion Diagnostics, LLC (1)(2)4,100Imaget Sales, LLC3,000Systems, Inc.3,000Tinigs, LLC3,000WeldingWire, Inc.3,000Keynet Rolatcation, Inc.3,000Taffic Solutions Holdings, Inc.3,000Motion Recruitment Pattners LLC2,000Omat/SN Roportunity Fund I, LP (limited pattnership interest)2,700Ping Ideatity Corporation2,000Ound/SN Corporation2,200New IPT, Inc.2,200New IPT, Inc.2,200New IPT, Inc.2,200Mistry Bands, LLC1,000Solipoint Technologies, Inc.1,000Solipoint Technologies, Inc.1,000Mistry Bands, LLC1,000Solipoint Technologies, Inc.1,000Solipoint Technologies, Inc.1,000Solipoint Technologies, Inc.<		Septem	ber 30, 2017	September 30, 2016
Vale Marger Sub, Inc. 9,326 5,596 Edge Finness, LLC 8,353 8,353 InMoton Entertaiment Group, LLC 7,544 6,685 BeyondThust Software, Inc. 5,995 5,995 EOS Fitness Opco Holdings, LLC 5,000 5,000 Dominion Diagnostics, LLC (1)(2) 4,180 Impact Sales, LLC 3,030 Systems, Inc. 3,030 Taffic Solutions Holdings, Inc. 3,000 Traffic Solutions Holdings, Inc. 2,998 2,6263 Motion Recruitment Partners LLC 2,900 2,9000 Pingora MSR Opportunity Fund I, LP (limited partnership interest) 2,760 2,650 Ping Identity Corporation 2,500 2,500 2,500 SC Partners VI, LP, (limited partnership interest) 2,00 Refac Optical Gr	Lift Brands Holdings, Inc.	\$	15,000	\$ 13,000
Edge Filters, LLC 8.73 8.733 InMotion Entertainment Group, LLC 7,54 6,856 BeyondTrust Softwar, Inc. 5,995 5,995 EOS Fitness Opto Holdings, LLC 5,000 5,000 Dominion Diagnostics, LLC (1/2) 4,180 Impact Sales, LLC 3,234 Systems, Inc. 3,030 Things, LLC 3,000 3,000 3,000 WeddingWire, Inc. 3,000 3,000 Traffic Solutions Holdings, Inc. 2,998 2,682 Motion Recruitment Pattners LLC 2,900 Pingora MSR Opportunity Fund I, LP (limited pattnership interest) 2,661 2,600 Pingora MSR Opportunity Fund I, LP (limited pattnership interest) 2,600 2,500 Pingo Identity Corporation 2,500 2,500 Orni ISYS Acquisition Corporation 2,500 2,500 <td< td=""><td>P2 Upstream Acquisition Co.</td><td></td><td>10,000</td><td>10,000</td></td<>	P2 Upstream Acquisition Co.		10,000	10,000
Induction7,546,856BeyondTrust Software, Inc.5,9955,995EOS Titness Opco Holdings, LLC5,0005,000Dominion Diagnostics, LLC (1/2)4,180Impact Sales, LLC3,0303,000Systems, Inc.3,0303,000WeddingWire, Inc.3,0003,000Keypath Education, Inc.3,000Taffic Solutions Holdings, Inc.2,9982,682Motion Recruitment Partners LLC2,9002,900Ping MSR Opportunity Fund 1, LP (limited partnership interest)2,7602,500OmiSY SAcquisition Corporation2,5002,500Ping Identity Corporation2,5002,500Ping Identity Corporation2,5002,500Sole Tit Inc.2,2232,232New IPT, Inc.2,2232,232New IPT, Inc.2,200Refac Optical Group2,600Solitor Technologi, ILLC1,200Solitor Technologi, ILC1,500Solitor Technologi, ILC1,500Ministy Brands, LLC1,500Solitor Technologi, ILLC1,500Solitor Technologi, Inc.1,500Metamorph US 3, LLC (1)1,502Senior Loan Fund JV 1, LLC1,328TansTrade Operators, Inc. (1)(3)Weter Capital III, L.P. (limited partnership) interest)Silitor Eran Funde Fund S, LLC (limited partnership) interest) <td>Valet Merger Sub, Inc.</td> <td></td> <td>9,326</td> <td>5,596</td>	Valet Merger Sub, Inc.		9,326	5,596
BeyondTrust Software, Inc.5,9955,5995EOS Fitness Opco Holdings, LLC5,0005,000Domino Diagnostics, LLC (1)(2)4,180Impact Sales, LLC3,234Systems, Inc.3,0005,000WeddingWire, Inc.3,0003,000Keyadh Education, Inc.3,000Traffic Solutions Holdings, Inc.3,000Traffic Solutions Holdings, Inc.2,9982,682Motion Recruitment Partners LLC2,9002,000Pingora MSR Opportunity Fund I, LP (limited partnership interest)2,6642,664OminSYS Acquisition Corporation2,5002,25002,500Ping Identity Corporation2,5002,2022,232New IPT, Inc.2,6642,6642,664Optical Group2,000Refac Optical Group2,000Salpoint Tenchologies, Inc.1,7081,500Salpoint Tenchologies, Inc.1,7081,500Mixtry Brands, LLC1,32814,0651,600Salpoint Tenchologies, Inc.1,622,424Wester Capital III, LP, Limited partnership interest)3,633,630Salpoint Fund V, LP (Limited partnership interest)3,63Salpoint Tenchologies, Inc.1,631,610Salpoint Tenchologies, Inc.1,631,610Salpoint Tenchologies, Inc.1,631,610Salpoint Tenchologies, Inc.1,631,610Salpoint Tenchologies,	Edge Fitness, LLC		8,353	8,353
EOS Fitness Opco Holdings, LLC5,0005,000Dominion Diagnostics, LLC (1)(2)4,180—Impact Sales, LLC3,030—Systems, Inc.3,0305,000WeddingWire, Inc.3,0005,000Keypath Education, Inc.3,0002,000Traffic Solutions Holdings, Inc.2,9982,682Motion Recruitment Partners LLC2,9002,900Pingora MSR Opportunity Fund I, LP (limited partnership interest)2,7602,664OmniSYS Acquisition Corporation2,5002,500Ping Identity Corporation2,5002,500Vore International, LLC2,2232,232Aver IPT, Inc.2,229—Refac Optical Group2,000—Salipoint Technologies, Inc.1,500—Ministry Brands, LLC1,500——Ministry Brands, LLC1,500——Salipoint Technologies, Inc.1,500—Metamorph US 3, LLC (1)1,4703,575Senior Loan Fund JV 1, LLC1,32814,065TransTrade Operators, Inc. (1)(3)1,612444Webter Capital III, LP, (limited partnership interest)39833Refer Capital Partners IV, LP, (limited partnership interest)5396363Senior Loan Fund JV 1, LLC1,528444Webter Capital III, LP, (limited partnership interest)5396353Garetoso Firm Resolutio Group, Inc.5396353Senior Capital Partners IV, LP, (limited partnership interest)549	InMotion Entertainment Group, LLC		7,544	6,856
Dominion Diagnostics, LLC (1)(2)4,180Impact Sales, LLC3,234Systems, Inc.3,0305,000WeddingWire, Inc.3,0003,000Keypath Education, Inc.3,0002,900Taffic Solutions Holdings, Inc.2,9902,900Pingra MSR Opportunity Fund I, LP (limited partnership interest)2,7602,652Edmentum, Inc.(1)2,6642,6642,664CommiSVS Acquisition Corporation2,5002,5002,500Ping Identity Corporation2,5002,5002,500Vover International, LLC2,2322,2322,232New IPT, Inc.2,200Refac Optical Group2,600Shinstry Brands, LLC1,500Silpoint Technologies, Inc.1,500Minstry Brands, LLC1,500Silpoint Technologies, Inc.1,500Stardae Operators, Inc. (1)(3)1,612Silpoint Technologies, Inc.1,32814,065Trafte Operators, Inc. (1,03)1,52Stardae Operators, Inc. (1,03)1,52Webster Capital III, LP, (Imited partnership interest)5396353Garetson Firm Resolution Group, Inc.5396353Garetson Firm Resolution Group, Inc.5396353Steing Capital Partners IV, LP, (Imited partnership interest)549Steing Capital Partners IV, LP, (Imited	BeyondTrust Software, Inc.		5,995	5,995
Impact Sales, LLC3,234Systems, Inc.3,030Thing5, LLC3,0003,000WeidingWire, Inc.3,0003,000Keypath Education, Inc.2,9982,682Traffic Solutions Holdings, Inc.2,9982,682Motion Recruitment Partners LLC2,9002,900Pingora MSR Opportunity Fund I, LP (limited partnership interest)2,7602,664OmniSYS Acquisition Corporation2,5002,500Ping Identity Corporation2,5002,500Ping Identity Corporation2,2632,232New IPT, Inc.2,229Refac Optical Group2,600Silipoint Technologies, Inc.1,7081,500Salipoint Technologies, Inc.1,500Ministry Brands, LLC1,32814,065Senico Laan Fund JVI, LLC1,32814,065TransTrade Operators, Inc. (1)(3)433,633Kiverside Fund V, LP (limited partnership) interest)338,333Grareson Firm Resolution Group, Inc.5081,061Sterling Capital Partners IV, L.P. (limited partnership interest)5083,638	EOS Fitness Opco Holdings, LLC		5,000	5,000
Systems, Inc. 3,030 — Thing5, LLC 3,000 3,000 WeddingWire, Inc. 3,000 3,000 Keypath Education, Inc. 3,000 — Traffic Solutions Holdings, Inc. 2,998 2,682 Motion Recruitment Partners LLC 2,900 2,900 Pingora MSR Opportunity Fund I, LP (limited partnership interest) 2,760 2,654 Edmentum, Inc.(1) 2,664 2,664 2,664 OmniSYS Acquisition Corporation 2,500 2,500 2,500 Ping Identity Corporation 2,500 2,500 2,500 4 Over International, LLC 2,232 2,232 2,232 New IPT, Inc. 2,200 — — Refac Optical Group 2,000 — — Solipoint Technologies, Inc. 1,078 15,000 — Ministry Brands, LLC 1,708 15,000 — Salipoint Technologies, Inc. 1,602 424 4065 Granoph US 3, LLC (1) 3,673 3675 3675 3675	Dominion Diagnostics, LLC (1)(2)		4,180	—
Thing5, LLC3,0005,000WeddingWire, Inc.3,0003,000Keypath Education, Inc.3,000Traffic Solutions Holdings, Inc.2,9982,682Motion Recruitment Partners LLC2,9002,900Ping ora MSR Opportunity Fund I, LP (limited partnership interest)2,7602,054Edmentum, Inc.(1)2,6642,6642,664OmniSYS Acquisition Corporation2,5002,5002,5004 Over International, LLC2,2322,2322,232New IPT, Inc.2,200Refac Optical Group2,000Salipoint Technologies, Inc.1,70815,000Salipoint Technologies, Inc.1,500Ministry Brands, LLC1,500Salipoint Technologies, Inc.1,500Mearorph US 3, LLC (1)1,4703,675Senior Loan Fund JV 1, LLC1,50242444065Webster Capital III, L.P. (Imited partnership) interest)5398633Garretson Firm Resolution Group, Inc.5398635Garretson Firm Resolution Group, Inc.5381,066Sterling Capital Partners IV, L.P. (Imited partnership interest)409	Impact Sales, LLC		3,234	—
WeldingWire, Inc.3,0003,000Keypath Education, Inc.3,000Traffic Solutions Holdings, Inc.2,9982,682Motion Recruitment Partners LLC2,9002,900Pingora MSR Opportunity Fund I, LP (limited partnership interest)2,7602,654Edmentum, Inc.(1)2,6642,6642,664OmniSYS Acquisition Corporation2,5002,5002,500Ping Identity Corporation2,2322,2322,232New IPT, Inc.2,2322,232Refac Optical Group2,000Ministry Brands, LLC1,70815,000Salipoint Technologies, Inc.1,500Ministry Brands, LLC (1)3,675Senior Loan Fund JV 1, LLC1,4703,675Vebster Capital III, L.P. (limited partnership)1,502-424Vebster Capital III, L.P. (limited partnership interest)5396353Garretson Firm Resolution Group, Inc.508-1,013Kiverside Fund V, LP (limited partnership interest)5396353Garretson Firm Resolution Group, Inc.508-1,013	Systems, Inc.		3,030	—
Keypath Education, Inc.3,000—Traffic Solutions Holdings, Inc.2,9982,682Motion Recruitment Partners LLC2,9002,900Pingora MSR Opportunity Fund I, LP (limited partnership interest)2,7602,054Edmentum, Inc.(1)2,6642,6642,664OmniSYS Acquisition Corporation2,5002,5002,500Ping Identity Corporation2,2302,5002,5004 Over International, LLC2,2322,2322,232New IPT, Inc.2,209—6,6400SPC Partners VI, LP. (limited partnership interest)2,000—Silpoint Technologies, Inc.1,70815,000Salipoint Technologies, Inc.1,4703,675Senor Dan Fund JV 1, LLC1,32814,065TransTrade Operators, Inc. (1)(3)1,0131,013Riverside Fund V, LP (limited partnership interest)539853Garretson Firm Resolution Group, Inc.5381,066Sterling Capital Partners V, L.P. (limited partnership interest)539448	Thing5, LLC		3,000	5,000
Traffic Solutions Holdings, Inc.2,9982,682Motion Recruitment Partners LLC2,9002,900Pingora MSR Opportunity Fund I, LP (limited partnership interest)2,7602,054Edmentum, Inc.(1)2,6642,6642,664OmniSYS Acquisition Corporation2,5002,5002,500Ping Identity Corporation2,3202,2322,232A Over International, LLC2,2322,2322,232New IPT, Inc.2,2696,640SPC Partners VI, LP. (limited partnership interest)2,000Ministry Brands, LLC1,0701,0701,500Salipoint Technologies, Inc.1,500Metamorph US 3, LLC (1)1,32814,065Senior Loan Fund JV 1, LLC1,32814,065TransTrade Operators, Inc. (1)(3)1,0131,013Riverside Fund V, LP (limited partnership interest)5396,833Garretson Firm Resolution Group, Inc.5396,833Sterling Capital Partners IV, L.P. (limited partnership interest)5494,065	WeddingWire, Inc.		3,000	3,000
Motion Recruitment Partners LLC 2,900 2,900 Pingora MSR Opportunity Fund I, LP (limited partnership interest) 2,760 2,905 Edmentum, Inc.(1) 2,664 2,664 2,664 Omni SYS Acquisition Corporation 2,500 2,500 2,500 Ping Identity Corporation 2,202 2,232 2,232 4 Over International, LLC 2,232 2,232 New IPT, Inc. 2,203 Refac Optical Group 2,080 6,400 SPC Partners VI, L.P. (limited partnership interest) 2,000 Ministry Brands, LLC 1,708 15,000 Sailpoint Technologies, Inc. 1,708 15,000 Metamorph US 3, LLC (1) 1,470 3,675 Senior Loan Fund JV 1, LLC 1,328 14,005 TransTrade Operators, Inc. (1)(3) 424 4204 Webster Capital III, L.P. (limited partnership) interest) 539 853 Garretson Firm Resolution Group, Inc. 539 853 Sterling Capital Partners IV, L.P. (limited partnership interest) 490 485	Keypath Education, Inc.		3,000	—
Pingora MSR Opportunity Fund I, LP (limited partnership interest) 2,760 2,054 Edmentum, Inc.(1) 2,664 2,664 2,664 OmniSYS Acquisition Corporation 2,500 2,500 2,500 Ping Identity Corporation 2,322 2,232 2,232 A Over International, LLC 2,232 2,232 2,232 New IPT, Inc. 2,290 —	Traffic Solutions Holdings, Inc.		2,998	2,682
Edmentum, Inc.(1)2,6642,664OmniSYS Acquisition Corporation2,5002,500Ping Identity Corporation2,5002,5004 Over International, LLC2,2322,232New IPT, Inc.2,229Refac Optical Group2,0806,400SPC Partners VI, L.P. (limited partnership interest)2,000Ministry Brands, LLC1,70815,000Salipoint Technologies, Inc.1,500Metamorph US 3, LLC (1)1,4703,675Senior Loan Fund JV 1, LLC1,32814,065TransTrade Operators, Inc. (1)(3)1,052424Webster Capital III, L.P. (limited partnership interest)7361,013Riverside Fund V, L.P. (limited partnership interest)539883Garretson Firm Resolution Group, Inc.5081,066Sterling Capital Partners IV, L.P. (limited partnership interest)490485	Motion Recruitment Partners LLC		2,900	2,900
OmniSYS Acquisition Corporation 2,500 2,500 Ping Identity Corporation 2,500 2,500 4 Over International, LLC 2,232 2,232 New IPT, Inc. 2,229 — Refac Optical Group 2,080 6,400 SPC Partners VI, L.P. (limited partnership interest) 2,000 — Ministry Brands, LLC 1,708 15,000 Salipoint Technologies, Inc. 1,700 — Metamorph US 3, LLC (1) 1,470 3,675 Senior Loan Fund JV 1, LLC 1,328 14,065 TransTrade Operators, Inc. (1)(3) 1,013 4244 Webster Capital III, L.P. (limited partnership) 736 1,013 Riverside Fund V, LP (limited partnership interest) 539 883 Garretson Firm Resolution Group, Inc. 508 1,066 Sterling Capital Partners IV, L.P. (limited partnership interest) 490 488	Pingora MSR Opportunity Fund I, LP (limited partnership interest)		2,760	2,054
Ping Identity Corporation2,5002,5004 Over International, LLC2,2322,232New IPT, Inc.2,229—Refac Optical Group2,0806,400SPC Partners VI, L.P. (limited partnership interest)2,000—Ministry Brands, LLC1,70815,000Sailpoint Technologies, Inc.1,500—Metamorph US 3, LLC (1)1,4703,675Senior Loan Fund JV 1, LLC1,32814,065TransTrade Operators, Inc. (1)(3)1,052424Webster Capital III, L.P. (limited partnership)7361,013Riverside Fund V, LP (limited partnership interest)539853Garretson Firm Resolution Group, Inc.5081,066Sterling Capital Partners IV, L.P. (limited partnership interest)490485	Edmentum, Inc.(1)		2,664	2,664
4 Over International, LLC 2,232 2,232 New IPT, Inc. 2,229 — Refac Optical Group 2,080 6,400 SPC Partners VI, L.P. (limited partnership interest) 2,000 — Ministry Brands, LLC 1,708 15,000 Sailpoint Technologies, Inc. 1,500 — Metamorph US 3, LLC (1) 1,470 3,675 Senior Loan Fund JV 1, LLC 1,328 14,065 TransTrade Operators, Inc. (1)(3) 1,052 424 Webster Capital III, L.P. (limited partnership) 736 1,013 Riverside Fund V, LP (limited partnership) interest) 539 8533 Garretson Firm Resolution Group, Inc. 508 1,066 Sterling Capital Partners IV, L.P. (limited partnership interest) 490 485	OmniSYS Acquisition Corporation		2,500	2,500
New IPT, Inc.2,229—Refac Optical Group2,0806,400SPC Partners VI, L.P. (limited partnership interest)2,000—Ministry Brands, LLC1,70815,000Sailpoint Technologies, Inc.1,500—Metamorph US 3, LLC (1)1,4703,675Senior Loan Fund JV 1, LLC1,32814,065TransTrade Operators, Inc. (1)(3)1,052424Webster Capital III, L.P. (limited partnership)7361,013Riverside Fund V, LP (limited partnership interest)539853Garretson Firm Resolution Group, Inc.5081,066Stelling Capital Partners IV, L.P. (limited partnership interest)490485	Ping Identity Corporation		2,500	2,500
Refac Optical Group 2,080 6,400 SPC Partners VI, L.P. (limited partnership interest) 2,000 — Ministry Brands, LLC 1,708 15,000 Sailpoint Technologies, Inc. 1,500 — Metamorph US 3, LLC (1) 1,470 3,675 Senior Loan Fund JV 1, LLC 1,328 14,065 TransTrade Operators, Inc. (1)(3) 1,052 424 Webster Capital III, L.P. (limited partnership) 736 1,013 Riverside Fund V, LP (limited partnership interest) 539 853 Garretson Firm Resolution Group, Inc. 508 1,066 Sterling Capital Partners IV, L.P. (limited partnership interest) 490 485	4 Over International, LLC		2,232	2,232
SPC Partners VI, L.P. (limited partnership interest)2,000—Ministry Brands, LLC1,70815,000Sailpoint Technologies, Inc.1,500—Metamorph US 3, LLC (1)1,4703,675Senior Loan Fund JV 1, LLC1,32814,065TransTrade Operators, Inc. (1)(3)1,052424Webster Capital III, L.P. (limited partnership)7361,013Riverside Fund V, LP (limited partnership interest)539853Garretson Firm Resolution Group, Inc.5081,066Sterling Capital Partners IV, L.P. (limited partnership interest)490485	New IPT, Inc.		2,229	_
Ministry Brands, LLC1,70815,000Sailpoint Technologies, Inc.1,500—Metamorph US 3, LLC (1)1,4703,675Senior Loan Fund JV 1, LLC1,32814,065TransTrade Operators, Inc. (1)(3)1,052424Webster Capital III, L.P. (limited partnership)7361,013Riverside Fund V, LP (limited partnership interest)539853Garretson Firm Resolution Group, Inc.5081,066Sterling Capital Partners IV, L.P. (limited partnership interest)490485	Refac Optical Group		2,080	6,400
Sailpoint Technologies, Inc.1,500—Metamorph US 3, LLC (1)1,4703,675Senior Loan Fund JV 1, LLC1,32814,065TransTrade Operators, Inc. (1)(3)1,052424Webster Capital III, L.P. (limited partnership)7361,013Riverside Fund V, LP (limited partnership interest)539853Garretson Firm Resolution Group, Inc.5081,066Sterling Capital Partners IV, L.P. (limited partnership interest)490485	SPC Partners VI, L.P. (limited partnership interest)		2,000	_
Metamorph US 3, LLC (1)1,4703,675Senior Loan Fund JV 1, LLC1,32814,065TransTrade Operators, Inc. (1)(3)1,052424Webster Capital III, L.P. (limited partnership)7361,013Riverside Fund V, LP (limited partnership interest)539853Garretson Firm Resolution Group, Inc.5081,066Sterling Capital Partners IV, L.P. (limited partnership interest)490485	Ministry Brands, LLC		1,708	15,000
Senior Loan Fund JV 1, LLC1,32814,065TransTrade Operators, Inc. (1)(3)1,052424Webster Capital III, L.P. (limited partnership)7361,013Riverside Fund V, LP (limited partnership interest)539853Garretson Firm Resolution Group, Inc.5081,066Sterling Capital Partners IV, L.P. (limited partnership interest)490485	Sailpoint Technologies, Inc.		1,500	—
TransTrade Operators, Inc. (1)(3)1,052424Webster Capital III, L.P. (limited partnership)7361,013Riverside Fund V, LP (limited partnership interest)539853Garretson Firm Resolution Group, Inc.5081,066Sterling Capital Partners IV, L.P. (limited partnership interest)490485	Metamorph US 3, LLC (1)		1,470	3,675
Webster Capital III, L.P. (limited partnership)7361,013Riverside Fund V, LP (limited partnership interest)539853Garretson Firm Resolution Group, Inc.5081,066Sterling Capital Partners IV, L.P. (limited partnership interest)490485	Senior Loan Fund JV 1, LLC		1,328	14,065
Riverside Fund V, LP (limited partnership interest)539853Garretson Firm Resolution Group, Inc.5081,066Sterling Capital Partners IV, L.P. (limited partnership interest)490485	TransTrade Operators, Inc. (1)(3)		1,052	424
Garretson Firm Resolution Group, Inc.5081,066Sterling Capital Partners IV, L.P. (limited partnership interest)490485	Webster Capital III, L.P. (limited partnership)		736	1,013
Sterling Capital Partners IV, L.P. (limited partnership interest) 490 485	Riverside Fund V, LP (limited partnership interest)		539	853
	Garretson Firm Resolution Group, Inc.		508	1,066
Beecken Petty O'Keefe Fund IV, L.P. (limited partnership interest)472813	Sterling Capital Partners IV, L.P. (limited partnership interest)		490	485
	Beecken Petty O'Keefe Fund IV, L.P. (limited partnership interest)		472	813

NOTES TO CONSOLIDATED FINANCIAL STATEMENTS (in thousands, except share and per share amounts, percentages and as otherwise indicated)

Tailwind Capital Partners II, L.P. (limited partnership interest)	391	1,005
Moelis Capital Partners Opportunity Fund I-B, L.P. (limited partnership interest)	365	476
RCP Direct II, LP (limited partnership interest)	364	654
Cenegenics, LLC (1)(3)	297	1,001
Riverside Fund IV, LP (limited partnership interest)	254	544
ACON Equity Partners III, LP (limited partnership interest)	239	204
RCP Direct, LP (limited partnership interest)	184	236
Bunker Hill Capital II (QP), LP (limited partnership interest)	183	190
Milestone Partners IV, LP (limited partnership interest)	180	261
SPC Partners V, L.P. (limited partnership interest)	159	602
Riverlake Equity Partners II, LP (limited partnership interest)	129	177
L Squared Capital Partners (limited partnership interest)	_	308
Legalzoom.com, Inc.	_	15,427
TigerText, Inc.	_	10,000
RP Crown Parent, LLC	—	9,414
TIBCO Software, Inc.	—	5,800
Integrated Petroleum Technologies, Inc.	—	5,397
Trialcard Incorporated	—	4,900
Adventure Interactive, Corp. (2)	—	4,846
Baart Programs, Inc.	—	4,762
Discovery Practice Management, Inc.	—	3,958
OBHG Management Services, LLC	—	3,836
First American Payment Systems, LP	—	3,000
My Alarm Center, LLC	—	2,940
Eagle Hospital Physicians, Inc.	—	2,753
HealthDrive Corporation	—	2,534
Teaching Strategies, LLC	_	2,400
ExamSoft Worldwide, Inc.	—	2,000
Accruent, LLC	_	1,900
Total	\$ 118,073	\$ 215,651

(1) This investment was on cash or PIK non-accrual status as of September 30, 2017.

(2) This investment was on cash non-accrual status as of September 30, 2016.(3) This portfolio company does not have the ability to draw on this unfunded commitment as of September 30, 2017.

NOTES TO CONSOLIDATED FINANCIAL STATEMENTS

(in thousands, except share and per share amounts, percentages and as otherwise indicated)

Note 17. Selected Quarterly Financial Data (unaudited)

Selected unaudited quarterly financial data for Oaktree Specialty Lending Corporation for the years ended September 30, 2017, 2016 and 2015 are below:

		For the three months ended																				
(dollars in thousands, except per share amounts)	Sej	otember 30, 2017		June 30, 2017		March 31, 2017	D	ecember 31, 2016	5	September 30, 2016		June 30, 2016	March 31, 2016	De	ecember 31, 2015	5	September 30, 2015	June 30, 2015	I	March 31, 2015	D	ecember 31, 2014
Total investment income	\$	35,732	\$	44,917	\$	45,555	\$	51,760	\$	59,160	\$	64,026	\$ 59,563	\$	65,122	\$	63,770	\$ 69,900	\$	66,467	\$	65,338
Net investment income		11,464		19,390		18,504		23,294		25,695		29,106	25,343		26,582		28,159	32,251		28,123		26,407
Net realized and unrealized loss		(136,935)		(25,447)		(9,703)		(97,536)		(29,128)		(34,324)	(20,363)		(89,468)		(30,548)	(11,740)		(2,380)		(54,877)
Net increase (decrease) in net assets resulting from operations		(125,471)		(6,057)		8,801		(74,242)		(3,433)		(5,218)	4,980		(62,886)		(2,389)	20,511		25,743		(28,470)
Net assets		867,657		1,010,750		1,019,626		1,030,272		1,142,288		1,184,376	1,225,974		1,263,113		1,353,094	1,403,213		1,410,302		1,407,822
Total investment income per common share	\$	0.25	\$	0.32	\$	0.32	\$	0.36	\$	0.41	\$	6 0.44	\$ 0.40	\$	0.43	\$	0.42	\$ 0.46	\$	0.43	\$	0.43
Net investment income per common share		0.08		0.14		0.13		0.16		0.18		0.20	0.17		0.18		0.18	0.21		0.18		0.17
Earnings (losses) per common share		(0.89)		(0.04)		0.06		(0.52)		(0.02)		(0.04)	0.03		(0.42)		(0.02)	0.13		0.17		(0.19)
Net asset value per common share at period end		6.16		7.17		7.23		7.31		7.97		8.15	8.33		8.41		9.00	9.15		9.20		9.18

Note 18. Subsequent Events

The Company's management evaluated subsequent events through the date of issuance of the Consolidated Financial Statements. There have been no subsequent events that occurred during such period that would require disclosure in, or would be required to be recognized in, the Consolidated Financial Statements as of and for the year ended September 30, 2017 except as discussed below:

The Transaction and the New Investment Advisory Agreement with Oaktree

On July 13, 2017, Oaktree, entered into the Purchase Agreement, with FSM, and, for certain limited purposes, FSAM, the indirect, partial owner of FSM, and Fifth Street Holdings L.P. ("FSH"), the direct, partial owner of FSM.

In order to ensure that the Transaction, complied with Section 15(f) of the 1940 Act, the Investment Adviser and FSM agreed to certain conditions. First, for a period of three years after the closing of the Transaction, at least 75% of the members of the Company's Board of Directors must not be interested persons of Oaktree or FSM. Second, an "unfair burden" must not be imposed on the Company as a result of the closing of the Transaction or any express or implied terms, conditions or understandings applicable thereto during the two-year period after the closing of the Transaction.

On September 7, 2017, the Company held a special meeting of stockholders, or the Special Meeting. At the Special Meeting, stockholders of the Company approved the New Investment Advisory Agreement to take effect upon the closing of the Transaction. Stockholders of the Company also approved, contingent upon the closing of the Transaction, the election of John B. Frank, Marc H. Gamsin, Craig Jacobson, Richard G. Ruben and Bruce Zimmerman to serve on the Company's Board of Directors, each of whom commenced serving on the Company's Board of Directors on October 17, 2017. In addition, in connection with the Transaction, Edgar Lee became the Company's Chief Executive Officer and Chief Investment Officer, Mathew Pendo became the Company's Chief

NOTES TO CONSOLIDATED FINANCIAL STATEMENTS

(in thousands, except share and per share amounts, percentages and as otherwise indicated)

Operating Officer, Mel Carlisle became the Company's Chief Financial Officer and Treasurer and Kimberly Larin became the Company's Chief Compliance Officer.

Upon the closing of the Transaction on October 17, 2017, Oaktree became the investment adviser to each of OCSI and the Company, and Oaktree paid gross cash consideration of \$320 million to FSM. The closing of the Transaction resulted in an assignment for purposes of the 1940 Act of the investment advisory agreement between FSM and the Company and, as a result, its immediate termination. The material terms of the services to be provided under the New Investment Advisory Agreement, other than the fee structure, are substantially the same as the Former Investment Advisory Agreement, except that services are provided by Oaktree.

On October 17, 2017, each of Bernard D. Berman, James Castro-Blanco, Brian S. Dunn, Alexander C. Frank, Byron J. Haney and Douglas F. Ray resigned as a member of the Company's Board of Directors. In addition, on October 17, 2017, each of Mr. Berman, the Company's former Chief Executive Officer, Mr. Steven Noreika, the Company's former Chief Financial Officer, and Ms. Kerry Acocella, the Company's former Secretary and Chief Compliance Officer, resigned from his or her role as an officer of the Company.

In connection with the Transaction, the Company and Kemper, in their respective capacities as members of SLF JV I, consented to the assignment by FSC CT of the administrative and loan services agreement between SLF JV I and FSC CT to Oaktree Administrator, effective as of October 17, 2017.

The following is a description of the New Investment Advisory Agreement, which has been in effect since October 17, 2017.

Management Services

Oaktree is registered as an investment adviser under the Advisers Act. Subject to the overall supervision of the Company's Board of Directors since October 17, 2017, Oaktree has managed the day-to-day operations of the Company and provided the Company with investment advisory services. Under the New Investment Advisory Agreement, Oaktree:

• determines the composition of the Company's portfolio, the nature and timing of the changes to the Company's portfolio and the manner of implementing such changes;

- · identifies, evaluates and negotiates the structure of the investments the Company makes;
- executes, closes, monitors and services the investments the Company makes;
- determines what securities and other assets the Company purchases, retains or sells; and
- performs due diligence on prospective portfolio companies.

The New Investment Advisory Agreement provides that Oaktree's services are not exclusive to the Company and Oaktree is generally free to furnish similar services to other entities so long as its services to us are not impaired.

Management Fee

Under the New Investment Advisory Agreement, the Company pays Oaktree a fee for its services under the New Investment Advisory Agreement consisting of two components - a base management fee and an incentive fee. The cost of both the base management fee payable to Oaktree and any incentive fees earned by Oaktree is ultimately borne by common stockholders of the Company.

Base Management Fee

Under the New Investment Advisory Agreement, the base management fee on total gross assets, including any investment made with borrowings, but excluding cash and cash equivalents, is 1.50%.

Incentive Fee

The incentive fee consists of two parts. Under the New Investment Advisory Agreement, the first part of the incentive fee (the "incentive fee on income") is calculated and payable quarterly in arrears based upon the "pre-incentive fee net investment income" of the Company for the immediately preceding quarter. The payment of the incentive fee on income is subject to payment of a preferred return to investors each quarter (i.e., a "hurdle rate"), expressed as a rate of return on the value of the Company's net assets at the end of the most recently completed quarter, of 1.50%, subject to a "catch up" feature.

NOTES TO CONSOLIDATED FINANCIAL STATEMENTS (in thousands, except share and per share amounts, percentages and as otherwise indicated)

For this purpose, "pre-incentive fee net investment income" means interest income, dividend income and any other income (including any other fees such as commitment, origination, structuring, diligence and consulting fees or other fees that the Company receives from portfolio companies, other than fees for providing managerial assistance) accrued during the fiscal quarter, minus the Company's operating expenses for the quarter (including the base management fee, expenses payable under the New Administration Agreement and any interest expense and dividends paid on any issued and outstanding preferred stock, but excluding the incentive fee). Pre-incentive fee net investment income includes, in the case of investments with a deferred interest feature (such as original issue discount debt instruments with payment-in-kind interest and zero coupon securities), accrued income that the Company has not yet received in cash. Pre-incentive fee net investment income does not include any realized capital gains, realized capital losses or unrealized capital appreciation or depreciation.

Under the New Investment Advisory Agreement, the calculation of the incentive fee on income for each quarter is as follows:

• No incentive fee is payable to Oaktree in any quarter in which the Company's pre-incentive fee net investment income does not exceed the preferred return rate of 1.50% (the "preferred return") on net assets.

• 100% of the Company's pre-incentive fee net investment income, if any, that exceeds the preferred return but is less than or equal to 1.8182% in any fiscal quarter is payable to Oaktree. This portion of the incentive fee on income is referred to as the "catch-up" provision, and it is intended to provide Oaktree with an incentive fee of 17.5% on all of the Company's pre-incentive fee net investment income when the Company's pre-incentive fee net investment income exceeds 1.8182% on net assets in any fiscal quarter.

• For any quarter in which the Company's pre-incentive fee net investment income exceeds 1.8182% on net assets, the subordinated incentive fee on income is equal to 17.5% of the amount of the Company's pre-incentive fee net investment income, as the preferred return and catch-up will have been achieved.

There is no accumulation of amounts on the hurdle rate from quarter to quarter and accordingly there is no clawback of amounts previously paid if subsequent quarters are below the quarterly hurdle.

Under the New Investment Advisory Agreement, the second part of the incentive fee will be determined and payable in arrears as of the end of each fiscal year (or upon termination of the investment advisory agreement, as of the termination date) commencing with the fiscal year ending September 30, 2019 and will equal 17.5% of the Company's realized capital gains, if any, on a cumulative basis from the beginning of the fiscal year ending September 30, 2019 through the end of each fiscal year, computed net of all realized capital losses and unrealized capital depreciation on a cumulative basis, less the aggregate amount of any previously paid capital gain incentive fees under the New Investment Advisory Agreement. Any realized capital gains, realized capital losses, unrealized capital appreciation and unrealized capital depreciation with respect to the Company's portfolio as of the end of the fiscal year ending September 30, 2018 will be excluded from the calculations of the second part of the incentive fee.

Collection and Disbursement of Fees Owed to Fifth Street Management

Under the Company's prior investment advisory agreement with FSM, both the base management fee and incentive fee on income were calculated and paid to FSM at the end of each quarter. In order to ensure that FSM receives any compensation earned during the quarter ending December 31, 2017, the initial payment of the base management fee and incentive fee on income under the New Investment Advisory Agreement will cover the entire quarter in which the New Investment Advisory Agreement became effective, and be calculated at a blended rate that will reflect fee rates under the respective investment advisory agreements for the portion of the quarter in which FSM and Oaktree were serving as investment adviser. This structure will allow Oaktree to pay FSM in early 2018 the pro rata portion of the fees that were earned by, but not paid to, FSM for services rendered to the Company prior to the termination of the former investment advisory agreement with FSM.

Duration and Termination

Unless earlier terminated as described below, the New Investment Advisory Agreement will remain in effect until October 17, 2019 and thereafter from year-to-year if approved annually by the Company's Board of Directors or by the affirmative vote of the holders of a majority of the outstanding voting securities of the Company, including, in either case, approval by a majority of the directors of the Company who are not interested persons. The New Investment Advisory Agreement will automatically terminate in the event of its assignment. The New Investment Advisory Agreement may be terminated by either party without penalty upon 60 days' written notice to the other. The New Investment Advisory Agreement may also be terminated, without penalty, upon the vote of a majority of the outstanding voting securities of the Company.

NOTES TO CONSOLIDATED FINANCIAL STATEMENTS (in thousands, except share and per share amounts, percentages and as otherwise indicated)

Administrative Services

The Company entered into the New Administration Agreement with Oaktree Administrator on October 17, 2017. Pursuant to the New Administration Agreement, Oaktree Administrator provides administrative services to the Company necessary for the operations of the Company, which include providing office facilities, equipment, clerical, bookkeeping and record keeping services at such facilities and such other services as Oaktree Administrator, subject to review by the Company's Board of Directors, shall from time to time deem to be necessary or useful to perform its obligations under the New Administration Agreement. Oaktree Administrator may, on behalf of the Company, conduct relations and negotiate agreements with custodians, trustees, depositories, attorneys, underwriters, brokers and dealers, corporate fiduciaries, insurers, banks and such other persons in any such other capacity deemed to be necessary or desirable. Oaktree Administrator will make reports to the Board of its performance of obligations under the New Administration Agreement and furnish advice and recommendations with respect to such other aspects of the business and affairs of the Company, in each case, as it shall determine to be desirable or as reasonably required by the Board; provided that the Oaktree Administrator shall not provide any investment advice or recommendation.

Oaktree Administrator will also provide portfolio collection functions for interest income, fees and warrants and is responsible for the financial and other records that the Company is required to maintain and prepares, prints and disseminates reports to the Company's stockholders and all other materials filed with the SEC. In addition, Oaktree Administrator will assist the Company in determining and publishing the Company's net asset value, overseeing the preparation and filing of the Company's tax returns, and generally overseeing the payment of the Company's expenses and the performance of administrative and professional services rendered to the Company by others. For providing these services, facilities and personnel, the Company will reimburse Oaktree Administrator the allocable portion of overhead and other expenses incurred by Oaktree Administrator in performing its obligations under the New Administration Agreement, including the Company's allocable portion of the rent of the Company's principal executive offices at market rates and the Company's allocable portion of the costs of compensation and related expenses of its Chief Financial Officer, Chief Compliance Officer, their staffs and other non-investment professionals at Oaktree that perform duties for the Company. Such reimbursement is at cost, with no profit to, or markup by, Oaktree Administrator. Oaktree Administrator may also offer to provide, on the Company's behalf, managerial assistance to the Company's portfolio companies. The New Administration Agreement provides that, absent willful misfeasance, bad faith or gross negligence in the performance of their respective duties or by reason of the reckless disregard of their respective duties and obligations, Oaktree Administrator and its officers, managers, partners, agents, employees, controlling persons, members (or their owners) and any other person or entity affiliated with it, are entitled to indemnification from the Company for any damages, liabilities, costs and expenses (including reasonable attorneys' fees and amounts reasonably paid in settlement) arising from the rendering of Oaktree Administrator's services under the New Administration Agreement or otherwise as the Company's administrator. Unless earlier terminated as described below, the New Administration Agreement will remain in effect until October 17, 2019 and thereafter from year-to-year if approved annually by the Company's Board of Directors or by the affirmative vote of the holders of a majority of the Company's outstanding voting securities, including, in either case, approval by a majority of the Company's directors who are not interested persons. The New Administration Agreement may be terminated by either party without penalty upon 60 days' written notice to the other. The New Administration Agreement may also be terminated, without penalty, upon the vote of a majority of the Company's outstanding voting securities.

Pledge Agreement

On October 17, 2017, in connection with the Purchase Agreement, the Company entered into a pledge agreement (the "Pledge Agreement") with FSH with respect to 6,265,665 shares of the Company's common stock owned by FSH, pursuant to which FSH pledged such shares to the Company to secure indemnification obligations of FSM and FSH under the Purchase Agreement relating to certain SEC investigation-related legal costs and expenses, if any, and certain fees, fines, monetary penalties, deductibles and disgorgements, if any, that may be ordered by the SEC to be paid by the Company, net of any disgorgements paid by FSM to the Company and any insurance recoveries received by the Company.

Supplemental Indentures

On October 17, 2017, in connection with the change of the name of the Company, the Company entered into a Fourth Supplemental Indenture (the "Fourth Supplemental Indenture") with Deutsche Bank Trust Company Americas (the "Trustee"), amending the Indenture, dated as of April 30, 2012 (the "Base Indenture"), between the Company and the Trustee, to expressly provide for the Company authority to exchange the existing notes issued thereunder for new notes bearing the new name of the Company and new CUSIP numbers.

Pursuant to the authority provided in the Fourth Supplement Indenture, the following occurred:

NOTES TO CONSOLIDATED FINANCIAL STATEMENTS (in thousands, except share and per share amounts, percentages and as otherwise indicated)

• the global note bearing CUSIP number 31679B AF7 (the "Old 2019 Note"), representing \$250 million aggregate principal amount of the 2019 Notes, was cancelled and a global note bearing CUSIP number 67401P AA6 (the "New 2019 Note"), representing the 2019 Notes, was issued in exchange therefor;

• the global note bearing CUSIP number 31679B 209 (the "Old 2024 Note"), representing \$75 million aggregate principal amount of the 2024 Notes, was cancelled and a global note bearing CUSIP number 67401P 207 (the "New 2024 Note"), representing the 2024 Notes, was issued in exchange therefor; and

• the global note bearing CUSIP number 31679B 308 (collectively with the Old 2019 Note and the Old 2024 Note, the "Old Notes"), representing \$86.3 million aggregate principal amount of the 2028 Notes, was cancelled and a global note bearing CUSIP number 67401P 306 (collectively with the New 2019 Note and the New 2024 Note, the "New Notes"), representing the 2028 Notes, was issued in exchange therefore.

The rights of the holders of the 2019 Notes, 2024 Notes and 2028 Notes and the rank and other terms of such notes were not altered in connection with the cancellation of the Old Notes and issuance of the New Notes.

ING Facility Amendment and Sumitomo Facility Termination

On November 17, 2017, the Company entered into the Ninth Amendment (the "Ninth ING Amendment") to amend the ING Credit Agreement. The Ninth ING Amendment (a) decreased the minimum amount of shareholders' equity the Company is required to have under the ING Credit Agreement as of the last day of any fiscal quarter, starting with the quarter ending September 30, 2017, to \$700 million and (b) decreased the minimum amount of net worth that the Company is required to maintain at any time, starting with the quarter ending September 30, 2017, to \$650 million.

On November 24, 2017, Fifth Street Funding II, LLC, as the borrower under the Sumitomo Facility, repaid all outstanding borrowings thereunder, following which the Sumitomo facility was terminated. Obligations under the Sumitomo facility would have otherwise matured on the earlier of August 6, 2018 or the date on which the ING facility is repaid, refinanced or terminated.



Oaktree Specialty Lending Corporation

Schedule of Investments in and Advances to Affiliates (in thousands, except share and per share amounts, percentages and as otherwise indicated) Year ended September 30, 2017

				icui cii	aca september	50, 2017					
Portfolio Company/Type of Investment (1)	Cash Interest Rate	Industry	Principal	Net Realized Gain (Loss)	Net Unrealized Appreciation (Depreciation)	Amount of Interest, Fees or Dividends Credited in Income (2)	Fair Value at October 1, 2016	Gross Additions (3)	Gross Reductions (4)	Fair Value at September 30, 2017	% of Total Net Assets
Control Investments											
Traffic Solutions Holdings, Inc.		Construction & engineering									
First Lien Term Loan, LIBOR+7% (1% floor) cash 2% PIK due 4/1/2021	8.34%		\$ 36,567	\$ —	\$ (148)	\$ 4,243	\$ 36,328	\$ 1,303	\$ (1,063)	\$ 36,568	4.2%
First Lien Revolver, LIBOR+6% (1% floor) cash due 4/1/2021	7.34%		1,250	_	_	122	2,800	1,261	(2,811)	1,250	0.1%
LC Facility, 6% cash due 4/1/2021			4,752	_	_	236	3,518	1,248	(14)	4,752	0.5%
746,114 Series A Preferred Units, 10%			_	_	(13,864)	1,471	20,094	3,201	(15,595)	7,700	0.9%
746,114 Common Stock Units			_	_	_	_	_	2,284	(2,284)	_	%
TransTrade Operators, Inc. (7)		Air freight and logistics									
First Lien Term Loan, 5% cash due 12/31/2017			15,973	_	(5,238)	8	7,046	644	(5,880)	1,810	0.2%
First Lien Revolver, 8% cash due 12/31/2017			7,757	_	(872)	(4)	_	2,680	(2,680)	_	%
596.67 Series A Common Units 4.000 Series A Preferred Units in				-	—	—	—	—	—	—	%
TransTrade Holdings LLC 5,200,000 Series B Preferred				-	—	_	_	_	_	_	%
Units in TransTrade Holdings LLC First Star Aviation, LLC (6)		Airlines		—	_	—	_	_	—	_	%
10,104,401 Common Units		Thinks		(2,7(7))	2 110		2.412	2 1 2 0	(5,522)		0/
First Star Speir Aviation Limited (6)		Airlines	_	(3,767)	3,119	—	2,413	3,120	(5,533)	—	%
First Lien Term Loan, 9% cash due 12/15/2020			41,395	_	2,945	2,618	54,214	4,031	(16,850)	41,395	4.8%
100% equity interest			_	_	(7,413)	_	2,839	8,500	(7,413)	3,926	0.5%
First Star Bermuda Aviation Limited (6)		Airlines			(,,,,,,,,,,,,,,,,,,,,,,,,,,,,,,,,,,,,,,		_,	-,	(,,,,,,)	-,	
First Lien Term Loan, 9% cash 3% PIK due 8/19/2018			11,868	_	17	915	11,851	179	(162)	11,868	1.4%
100% equity interest			_	_	(2,739)	_	5,729	58	(3,464)	2,323	0.3%
Eagle Hospital Physicians, LLC		Healthcare services									
First Lien Term Loan A, 8% PIK due 4/30/2017			_	(13,812)	14	571	13,875	1,058	(14,933)	_	%
First Lien Term Loan B, 8.1% PIK due 4/30/2017			_	_	2	81	3,887	4,189	(8,076)	_	%
First Lien Revolver, 8% cash due 4/30/2017			_	_	_	156	1,913	2,257	(4,170)	_	%
4,100,000 Class A Common Units			_	_	(6,185)	_	7,421	4,100	(11,521)	_	%
Earn-out			_	_	_	_	_	7,851	(2,865)	4,986	0.6%
Senior Loan Fund JV I, LLC (5)		Multi-sector holdings									
Subordinated Notes, LIBOR+8% cash due 5/2/2021			_	(19,857)	15,838	2,859	129,004	16,546	(145,550)	_	%
Class A Mezzanine Secured Deferrable Floating Rate Notes due 2036 in SLF Repack Issuer 2016 LLC	6.88%		101,030	_	_	5,225	_	101,030	_	101,030	11.6%
Class B Mezzanine Secured Deferrable Fixed Rate Notes, 15% PIK due 2036 in SLF Repack	2.0070		,000			3,220				101,000	110/0
Issuer 2016 LLC 87.5% LLC equity interest			27,641	_	_	2,977	_	27,641	—	27,641	3.2%
57.570 EEC equity interest			—	_	(8,263)	1,050	13,708	434	(8,617)	5,525	0.6%

Express Group Holdings LLC (8)		Oil & gas equipment services									
First Lien Term Loan, LIBOR+6% (1% floor) cash due 9/3/2019			_	(22,312)	10,880	(110)	1,193	12,073	(13,266)	_	—%
First Lien Revolver, LIBOR+4.5% (1% floor) cash due 3/4/2019			_	_	_	(2)	6,090	5,211	(11,301)	_	—%
Last-In Revolver, PRIME+3.5% (3.5% floor) cash due 10/7/2016			_	_	_	106	3,000	_	(3,000)	_	—%
14,033,391 Series B Preferred Units			_	_	3,982	_	_	3,982	(3,982)	_	%
280,668 Series A Preferred Units			_	_	1,593	_	_	1,593	(1,593)	_	—%
1,456,344 Common Units			_	_	_	_	_	_	_	_	%
Ameritox Ltd. (7)		Healthcare services									
First Lien Term Loan, LIBOR+5% (1% floor) cash 3% PIK due 4/11/2021	6.33%		38,338	_	(32,905)	2,428	31,039	9,151	(35,745)	4,445	0.5%
14,090,126.4 Class A Preferred A Units in Ameritox Holdings II, LLC			_	_	(15,437)	_	15,437	1,423	(16,860)	_	%
1,602,260.83 Class B Preferred A Units in Ameritox Holdings II, LLC			_	_	(1,755)	_	1,755	162	(1,917)	_	%
4,930.03 Common Units in Ameritox Holdings II, LLC			_	_	(13,113)	_	13,113	_	(13,113)	_	—%
New IPT, Inc.		Oil & gas equipment services									
First Lien Term Loan, LIBOR+5% (1% floor) cash due 3/17/2021	6.33%		\$ 4,107	s —	\$ _	\$ 140	\$ _	\$ 4,107	\$ —	\$ 4,107	0.5%
Second Lien Term Loan, LIBOR+5.1% (1% floor) cash due 9/17/2021	6.43%		2,504	_	_	87	_	2,504	_	2,504	0.3%
First Lien Revolver, LIBOR+5% (1% floor) cash due 3/17/2021	6.33%		1,009	26	_	39	_	1,009	_	1,009	0.1%
50.087 Class A Common Units in New IPT Holdings, LLC			_	_	736	_	_	736	_	736	0.1%
AdVenture Interactive, Corp.		Advertising									
9,073 shares of common stock			_	_	207	_	_	24,466	(10,648)	13,818	1.6%
Keypath Education, Inc.		Advertising									
First Lien Term Loan, LIBOR+7% (1% floor) cash due 4/3/2022	8.33%		19,960	_	_	835	_	19,960	_	19,960	2.3%
First Lien Revolver, LIBOR+7% (1% floor) cash due 4/3/2022	8.33%		_	_	_	8	_	_	_	_	%
9,073 Class A Units in FS AVI Holdco, LLC			_	_	(2,730)	_	_	10,648	(2,730)	7,918	0.9%
Total Control Investments			\$ 314,151	\$ (59,722)	\$ (71,329)	\$ 26,059	\$ 388,267	\$ 290,640	\$ (373,636)	\$ 305,271	35.2%
Affiliate Investments											
Caregiver Services, Inc.		Healthcare services									
Second Lien Term Loan, 10% cash 2% PIK due 6/30/2019			9,719	_	(81)	1,170	9,549	232	(116)	9,665	1.1%
1,080,399 shares of Series A Preferred Stock, 10%			_	_	(1,544)	_	4,079	5	(1,550)	2,534	0.3%
AmBath/ReBath Holdings, Inc.		Home improvement retail									
First Lien Term Loan B, 12.5% cash 2.5% PIK due 8/31/2018			22,956	_	96	4,310	24,268	995	(2,306)	22,957	2.6%
4,668,788 shares of Preferred Stock			_	_	(45)	_	1,873	349	(395)	1,827	0.2%
Total Affiliate Investments			\$ 32,675	\$	\$ (1,574)	\$ 5,480	\$ 39,769	\$ 1,581	\$ (4,367)	\$ 36,983	4.3%
Total Control & Affiliate Investments			\$ 346,826	\$ (59,722)	\$ (72,903)	\$ 31,539	\$ 428,036	\$ 292,221	\$ (378,003)	\$ 342,254	39.4%

This schedule should be read in connection with the Company's Consolidated Financial Statements, including the Consolidated Schedules of Investments and Notes to the Consolidated Financial Statements.

(1) The principal amount and ownership detail are shown in the Company's Consolidated Schedules of Investments.

- (2) Represents the total amount of interest, fees and dividends credited to income for the portion of the year an investment was included in the Control or Affiliate categories.
- (3) Gross additions include increases in the cost basis of investments resulting from new portfolio investments, follow-on investments and accrued PIK interest (net of non-accrual amounts), and the exchange of one or more existing securities for one or more new securities. Gross additions also include net increases in unrealized appreciation or net decreases in unrealized depreciation as well as the movement of an existing portfolio company into this category or out of a different category.
- (4) Gross reductions include decreases in the cost basis of investment resulting from principal payments or sales and exchanges of one or more existing securities for one or more new securities. Gross reductions also include net increases in unrealized depreciation or net decreases in unrealized appreciation as well as the movement of an existing portfolio company out of this category and into a different category.
- (5) Together with Kemper, the Company co-invests through SLF JV I. SLF JV I is capitalized as transactions are completed and all portfolio and investment decisions in respect to SLF JV I must be approved by the SLF JV I investment committee consisting of representatives of the Company and Kemper (with approval from a representative of each required).
- (6) First Star Aviation, LLC, First Star Bermuda Aviation Limited and First Star Speir Aviation 1 Limited are wholly-owned holding companies formed by the Company in order to facilitate its investment strategy. In accordance with ASU 2013-08, the Company has deemed the holding companies to be investment companies under GAAP and therefore deemed it appropriate to consolidate the financial results and financial position of the holding companies and to recognize dividend income versus a combination of interest income and dividend income. Accordingly, the debt and equity investments in the wholly-owned holding companies are disregarded for accounting purposes since the economic substance of these instruments are equity investments in the operating entities.
- (7) This investment was on cash non-accrual status as of September 30, 2017.
- (8) This investment was on cash non-accrual status as of September 30, 2016.

Oaktree Specialty Lending Corporation

Schedule of Investments in and Advances to Affiliates (in thousands, except share and per share amounts, percentages and as otherwise indicated) Year ended September 30, 2016

Portfolio Company/Type of Investment (1)	Cash Interest Rate	Industry	Principal	Net Realized Gain (Loss)	Net Unrealized Appreciation (Depreciation)	Amount of Interest, Fees or Dividends Credited in Income (2)	Fair Value at October 1, 2015	Gross Additions (3)	Gross Reductions (4)	Fair Value at September 30, 2016	% of Total Net Assets
Control Investments											
Traffic Solutions Holdings, Inc.		Construction & engineering									
First Lien Term Loan, LIBOR+7% (1% floor) cash 2% PIK due 4/1/2021	8.00%		\$ 36,180	\$ —	\$ 176	\$ 2,370	\$ —	\$ 37,244	\$ (916)	\$ 36,328	3.2%
Second Lien Term Loan, 12% cash 3% PIK due 12/31/2016			_	_	28	1,458	16,878	341	(17,219)	_	—%
First Lien Revolver, LIBOR+6% (1% floor) cash due 4/1/2021	7.34%		2,800	_	3	145	_	2,891	(91)	2,800	0.2%
LC Facility, 6% cash due 4/1/2021			3,518	_	2	241	1,444	2,188	(114)	3,518	0.3%
746,114 Series A Preferred Units, 10%			_	_	(1,569)	2,249	19,414	4,871	(4,191)	20,094	1.8%
746,114 Common Stock Units					(5,931)	_	5,930	_	(5,930)	_	%
TransTrade Operators, Inc.		Air freight and logistics									
First Lien Term Loan, 5% cash 3% PIK due 12/31/2017			15,973	_	(1,668)	836	8,713	1,137	(2,804)	7,046	0.6%
First Lien Revolver, 8% cash due 12/31/2017			6,885	_	(5,590)	415	1,555	6,035	(7,590)	_	—%
596.67 Series A Common Units in TransTrade Holdings LLC						_	_	_	_	_	—%
4,000,000 Series A Preferred Units in TransTrade Holdings LLC						_	_	_	_	_	—%
5,200,000 Series B Preferred Units in TransTrade Holding LLC						_	_	_	_	_	—%
First Star Aviation, LLC (6)		Airlines									
First Lien Term Loan, 9% cash 3% PIK due 1/9/2018			_	_	77	1,252	5,313	54	(5,367)	_	—%
10,104,401 Common Units			_	_	(2,515)	_	9,500	1,510	(8,597)	2,413	0.2%
First Star Speir Aviation Limited (6)		Airlines									
First Lien Term Loan, 9% cash due 12/15/2020			55,395	_	2,405	1,655	47,824	15,611	(9,221)	54,214	4.7%
100% equity interest			_	-	874	_	1,965	2,506	(1,632)	2,839	0.2%
First Star Bermuda Aviation Limited (6)		Airlines									
First Lien Term Loan, 9% cash 3% PIK due 8/19/2018			11,868	_	17	1,993	24,836	869	(13,854)	11,851	1.0%
100% equity interest			_	_	2,490	_	2,773	4,558	(1,602)	5,729	0.5%
Eagle Hospital Physicians, LLC		Healthcare services									
First Lien Term Loan A, 8% PIK due 4/30/2017			13,889	_	26	1,097	13,066	1,226	(417)	13,875	1.2%
First Lien Term Loan B, 8.1% PIK due 4/30/2017			3,889	_	6	306	3,574	341	(28)	3,887	0.3%
First Lien Revolver, 8% cash due 4/30/2017			1,913	_	_	204	2,847	51	(985)	1,913	0.2%
4,100,000 Class A Common Units			_	_	1,956	_	5,464	2,561	(604)	7,421	0.6%
Senior Loan Fund JV I, LLC (5)		Multi-sector holdings									
Subordinated Notes, LIBOR+8% cash due 5/2/2021	8.47%		_	_	(14,876)	11,959	128,917	14,963	(14,876)	129,004	11.3%
87.5% equity interest	5.4770		_	_	(14,070)	5,775	12,205	7,424	(14,870)	13,708	1.2%
Miche Group, LLC					(130)	3,773	12,200	/,+2+	(3,321)	10,700	1.2 /0
First Lien Revolver, 8% cash due 12/18/2016			_	(9,318)	_	67	2,500	_	(2,500)	_	—%
100 units in FSFC Miche, Inc.			_	_	1,730	_	4,175	2,513	(6,688)	_	—%

Express Group Holdings LLC (7)		Oil & gas equipment services													
First Lien Term Loan, LIBOR+6% (1% floor) cash due 9/3/2019	9.00%		12,289	_	(10,880)		473	_	12	,073	((10,880)	1,193	0.1%
First Lien Revolver, LIBOR+4.5% (1% floor) cash due 3/4/2019	5.50%		6,090	_		_		65	_	8	,914		(2,824)	6,090	0.5%
Last-In Revolver, PRIME+3.5% (3.5% floor) cash due 10/7/2016	7.00%		3,000	_		_		67	_	3	,000		_	3,000	0.3%
14,033,391 Series B Preferred Units			_	_		(3,982)		_	_	3	,982		(3,982)	_	%
280,668 Series A Preferred Units			_	_		(1,593)		_	_	1	,593		(1,593)	_	—%
1,456,344 Common Units			_	_		_		_	_		_		_	_	%
Ameritox Ltd.		Healthcare services													
First Lien Term Loan, LIBOR+5% (1% floor) cash 3% PIK due 4/11/2021	6.00%		31,259	_		(189)		1,372	_	31	,336		(297)	31,039	2.7%
14,090,126.4 Class A Preferred A Units in Ameritox Holdings II, LLC			_	_		1,346		_	_	15	,437		_	15,437	1.4%
1,602,260.83 Class B Preferred A Units in Ameritox Holdings II, LLC			_	_		153		_	_	1	,755		_	1,755	0.2%
4,930.03 Common Units in Ameritox Holdings II, LLC			_	_	(15,937)		_	_	29	,049	((15,936)	13,113	1.1%
Total Control Investments			\$ 204,948	\$ (9,318)	\$ (53,599)	\$ 3	33,999	\$ 318,893	\$ 216	,033	\$ (1	46,659)	\$ 388,267	34.0%
Affiliate Investments														 	
Caregiver Services, Inc.		Healthcare services													
Second Lien Term Loan, 10% cash 2% PIK due 6/30/2019			\$ 9,524	\$3	\$	(30)	\$	1,175	\$ 9,389	\$	395	\$	(235)	\$ 9,549	0.8%
1,080,399 shares of Series A Preferred Stock, 10%			_	_		(134)		_	4,213		40		(174)	4,079	0.4%
AmBath/ReBath Holdings, Inc.		Home improvement retail													
First Lien Term Loan B, 12.5% cash 2.5% PIK due 8/31/2017			_	_		_		4,077	26,240		935		(2,907)	24,268	2.1%
4,668,788 shares of Preferred Stock			_	_		1,009		_	764	1	,715		(606)	1,873	0.2%
Total Affiliate Investments			\$ 9,524	\$ 3	\$	845	\$	5,252	\$ 40,606		,085	\$	(3,922)	\$ 39,769	3.5%
Total Control & Affiliate Investments			\$ 214,472	\$ (9,315)	\$ (52,754)	\$ 3	39,251	\$ 359,499	\$ 219	,118	\$ (1	50,581)	\$ 428,036	37.5%

This schedule should be read in connection with the Company's Consolidated Financial Statements, including the Consolidated Schedules of Investments and Notes to the Consolidated Financial Statements.

(1) The principal amount and ownership detail are shown in the Company's Consolidated Schedules of Investments.

(2) Represents the total amount of interest, fees and dividends credited to income for the portion of the year an investment was included in the Control or Affiliate categories.

- (3) Gross additions include increases in the cost basis of investments resulting from new portfolio investments, follow-on investments and accrued PIK interest (net of non-accrual amounts), and the exchange of one or more existing securities for one or more new securities. Gross additions also include net increases in unrealized appreciation or net decreases in unrealized depreciation as well as the movement of an existing portfolio company into this category or out of a different category.
- (4) Gross reductions include decreases in the cost basis of investment resulting from principal payments or sales and exchanges of one or more existing securities for one or more new securities. Gross reductions also include net increases in unrealized depreciation or net decreases in unrealized appreciation as well as the movement of an existing portfolio company out of this category and into a different category.
- (5) Together with Kemper, the Company co-invests through SLF JV I. SLF JV I is capitalized as transactions are completed and all portfolio and investment decisions in respect to SLF JV I must be approved by the SLF JV I investment committee consisting of representatives of the Company and Kemper (with approval from a representative of each required).
- (6) First Star Aviation, LLC, First Star Bermuda Aviation Limited and First Star Speir Aviation 1 Limited are wholly-owned holding companies formed by the Company in order to facilitate its investment strategy. In accordance with ASU 2013-08, the Company has deemed the holding companies to be investment companies under GAAP and therefore deemed it appropriate to consolidate the financial results and financial position of the holding companies and to recognize dividend income versus a combination of interest income and dividend income. Accordingly, the debt and equity investments in the wholly-owned holding companies are disregarded for accounting purposes since the economic substance of these instruments are equity investments in the operating entities.

(7) This investment was on cash non-accrual status as of September 30, 2016.

Item 9. Changes in and Disagreements with Accountants on Accounting and Financial Disclosure

Not applicable.

Item 9A. Controls and Procedures

(a) Evaluation of Disclosure Controls and Procedures

Management, with the participation of the Company's Chief Executive Officer and Chief Financial Officer, evaluated the effectiveness of our disclosure controls and procedures as of September 30, 2017. The term "disclosure controls and procedures," as defined in Rules 13a-15(e) and 15d-15(e) under the Securities Exchange Act of 1934, as amended (the "Exchange Act"), means controls and other procedures of a company that are designed to ensure that information required to be disclosed by a company in the reports that it files or submits under the Exchange Act is recorded, processed, summarized and reported, within the time periods specified in the SEC's rules and forms. Disclosure controls and procedures include, without limitation, controls and procedures designed to ensure that information required to be disclosed by a company is management, including its chief executive officer and chief financial officer, as appropriate to allow timely decisions regarding required disclosure. Management recognizes that any controls and procedures, no matter how well designed and operated, can provide only reasonable assurance of achieving their objectives. Based on the evaluation of our disclosure controls and procedures as of September 30, 2017, our Chief Executive Officer and Chief Financial Officer concluded that, as a result of the material weakness in internal control over financial reporting that is described below, our disclosure controls and procedures were not effective.

(b) Management's Report on Internal Control Over Financial Reporting

Management is responsible for establishing and maintaining adequate internal control over financial reporting, as such term is defined in Exchange Act Rules 13a-15(f) and 15d-15(f). A company's internal control over financial reporting is a process designed by, or under the supervision of, its chief executive officer and chief financial officer, and effected by such company's board of directors, management and other personnel to provide reasonable assurance regarding the reliability of financial reporting and the preparation of financial statements for external purposes in accordance with GAAP and includes those policies and procedures that:

(i) pertain to the maintenance of records that, in reasonable detail, accurately and fairly reflect the transactions and dispositions of the assets of the company;

(ii) provide reasonable assurance that transactions are recorded as necessary to permit preparation of financial statements in accordance with generally accepted accounting principles, and that receipts and expenditures of the company are being made only in accordance with authorizations of management and directors of the company; and

(iii) provide reasonable assurance regarding prevention or timely detection of unauthorized acquisition, use, or disposition of the company's assets that could have a material effect on the financial statements.

Because of its inherent limitations, internal control over financial reporting may not prevent or detect misstatements. Also, projections of any evaluation of effectiveness to future periods are subject to the risk that controls may become inadequate because of changes in conditions, or that the degree of compliance with the policies or procedures may deteriorate.

Management, with the participation of our Chief Executive Officer and Chief Financial Officer, has conducted an evaluation of the effectiveness of our internal control over financial reporting as of September 30, 2017, based on the framework set forth in Internal Control-Integrated Framework (2013) issued by the Committee of Sponsoring Organizations of the Treadway Commission (COSO). A material weakness is a deficiency, or a combination of deficiencies, in internal control over financial reporting, such that there is a reasonable possibility that a material misstatement of a company's annual or interim financial statements will not be prevented or detected on a timely basis.

As of September 30, 2017, management has determined that the Company had a material weakness because it did not design or maintain effective controls to internally communicate current accounting policies and procedures including the nature of supporting documentation required to validate certain portfolio company data.

These control deficiencies, in the aggregate, could result in misstatements of accounts or disclosures that would each result in a material misstatement of the annual or interim consolidated financial statements that would not be prevented or

detected and, therefore, management has determined that these control deficiencies constitute a material weakness. This material weakness did not result in a material misstatement of the consolidated annual or interim financial statements in the year ended September 30, 2017. Because of this material weakness, management concluded that the Company did not maintain effective internal control over financial reporting as of September 30, 2017.

The effectiveness of our internal control over financial reporting as of September 30, 2017 has been audited by PricewaterhouseCoopers LLP, an independent registered public accounting firm, as stated in their report which appears herein.

(c) Remediation of Material Weaknesses in Internal Control Over Financial Reporting

During the fiscal year ending September 30, 2018, we will take a number of steps to remediate this material weakness, including the formalization of policies and procedures and the implementation of controls over the validation of portfolio company data. Management is committed to improving our internal control processes and believes that the measures described above should be sufficient to remediate the identified material weakness and strengthen our internal control over financial reporting. We cannot assure you, however, that the steps taken will remediate such weakness, nor can we be certain of whether additional actions will be required or the costs of any such actions.

(d) Changes in Internal Controls Over Financial Reporting

There were no changes in our internal control over financial reporting that occurred during the fourth fiscal quarter of 2017 that have materially affected, or are reasonably likely to materially affect, our internal control over financial reporting.

Item 9B. Other Information

None.

PART III

We will file a definitive Proxy Statement for our 2018 Annual Meeting of Stockholders with the Securities and Exchange Commission, pursuant to Regulation 14A, not later than 120 days after the end of our fiscal year. Accordingly, certain information required by Part III has been omitted under General Instruction G(3) to Form 10-K. Only those sections of our definitive Proxy Statement that specifically address the items set forth herein are incorporated by reference.

Item 10. Directors, Executive Officers and Corporate Governance

The information required by Item 10 is hereby incorporated by reference from our definitive Proxy Statement relating to our 2018 Annual Meeting of Stockholders, to be filed with the Securities and Exchange Commission within 120 days following the end of our fiscal year.

Item 11. Executive Compensation

The information required by Item 11 is hereby incorporated by reference from our definitive Proxy Statement relating to our 2018 Annual Meeting of Stockholders, to be filed with the Securities and Exchange Commission within 120 days following the end of our fiscal year.

Item 12. Security Ownership of Certain Beneficial Owners and Management and Related Stockholder Matters

The information required by Item 12 is hereby incorporated by reference from our definitive Proxy Statement relating to our 2018 Annual Meeting of Stockholders, to be filed with the Securities and Exchange Commission within 120 days following the end of our fiscal year.

Item 13. Certain Relationships and Related Transactions, and Director Independence

The information required by Item 13 is hereby incorporated by reference from our definitive Proxy Statement relating to our 2018 Annual Meeting of Stockholders, to be filed with the Securities and Exchange Commission within 120 days following the end of our fiscal year.

Item 14. Principal Accountant Fees and Services

The information required by Item 14 is hereby incorporated by reference from our definitive Proxy Statement relating to our 2018 Annual Meeting of Stockholders, to be filed with the Securities and Exchange Commission within 120 days following the end of our fiscal year.

PART IV

Item 15. Exhibits and Financial Statement Schedules

The following documents are filed or incorporated by reference as part of this Annual Report:

1. Consolidated Financial Statements

Report of Independent Registered Public Accounting Firm	<u>83</u>
Consolidated Statements of Assets and Liabilities as of September 30, 2017 and 2016	<u>84</u>
Consolidated Statements of Operations for the Years Ended September 30, 2017, 2016 and 2015	<u>85</u>
Consolidated Statements of Changes in Net Assets for the Years Ended September 30, 2017, 2016 and 2015	<u>86</u>
Consolidated Statements of Cash Flows for the Years Ended September 30, 2017, 2016 and 2015	<u>87</u>
Consolidated Schedule of Investments as of September 30, 2017	<u>88</u>
Consolidated Schedule of Investments as of September 30, 2016	<u>101</u>
Notes to Consolidated Financial Statements	<u>116</u>

2. Financial Statement Schedule

The following financial statement schedule is filed herewith:

Schedule 12-14 — Investments in and advances to affiliates

3. Exhibits required to be filed by Item 601 of Regulation S-K

The following exhibits are filed as part of this report or hereby incorporated by reference to exhibits previously filed with the SEC:

<u>3.1</u>	Restated Certificate of Incorporation of the Registrant (Incorporated by reference to Exhibit 3.1 filed with Registrant's Form 8-A (File No. 001-33901) filed on January 2, 2008).
<u>3.2</u>	Certificate of Amendment to the Registrant's Restated Certificate of Incorporation (Incorporated by reference to Exhibit (a)(2) filed with Registrant's Registration Statement on Form N-2 (File No. 333-146743) filed on June 6, 2008).
<u>3.3</u>	Certificate of Correction to the Certificate of Amendment to the Registrant's Restated Certificate of Incorporation (Incorporated by reference to Exhibit (a)(3) filed with Registrant's Registration Statement on Form N-2 (File No. 333-146743) filed on June 6, 2008).
<u>3.4</u>	Certificate of Amendment to Registrant's Restated Certificate of Incorporation (Incorporated by reference to Exhibit 3.1 filed with Registrant's Quarterly Report on Form 10-Q (File No. 001-33901) filed on May 5, 2010).
<u>3.5</u>	Certificate of Amendment to Registrant's Certificate of Incorporation (Incorporated by reference to Exhibit (a)(5) filed with the Registrant's Registration Statement on Form N-2 (File No. 333-180267) filed on April 2, 2013).
<u>3.6</u>	Certificate of Amendment to the Restated Certificate of Incorporation of the Company, dated as of October 17, 2017 (Filed with the Registrant's Form 8-K (File No. 814-0755) filed on October 17, 2017).
<u>3.7</u>	Third Amended and Restated Bylaws of the Registrant (Incorporated by reference to Exhibit 3.1 filed with Registrant's Form 8-K (File No. 001-33901) filed on September 2, 2016).
<u>4.1</u>	Form of Common Stock Certificate (Incorporated by reference to Exhibit 4.1 filed with Registrant's Form 8-A (File No. 001-33901) filed on January 2, 2008).

<u>166</u>

<u>4.2</u>	Indenture, dated April 30, 2012, between Registrant and Deutsche Bank Trust Company Americas, as trustee (Incorporated by reference to Exhibit (d)(4) filed with Registrant's Registration Statement on Form N-2 (File No. 333-180267) filed on July 27, 2012).
<u>4.3</u>	Form of First Supplemental Indenture relating to the 5.875% Notes due 2024, between the Registrant and Deutsche Bank Trust Company Americas, as trustee (including Form of 5.875% Notes due 2024) (Incorporated by reference to Exhibit (d) (5) filed with the Registrant's Registration Statement on Form N-2 (File No. 333-180267) filed on October 18, 2012).
<u>4.4</u>	Form of Second Supplemental Indenture relating to the 6.125% Notes due 2028, between the Registrant and Deutsche Bank Trust Company Americas, as trustee (including Form of 6.125% Notes due 2028) (Incorporated by reference to Exhibit (d)(7) filed with the Registrant's Registration Statement on Form N-2 (File No. 333-180267) filed on April 2, 2013).
<u>4.5</u>	Form of Third Supplemental Indenture relating to the 4.875% Notes due 2019, between the Registrant and Deutsche Bank Trust Company Americas, as trustee (including Form of 4.875% Notes due 2019) (Incorporated by reference to Exhibit (d) (6) filed with the Registrant's Registration Statement on Form N-2 (File No. 333-192770) filed on February 26, 2014).
<u>4.6</u>	Fourth Supplemental Indenture, dated as of October 17, 2017, between Registrant and Deutsche Bank Trust Company Americas, as trustee (Incorporated by reference to Exhibit 4.1 filed with the Registrant's Form 8-K (File No. 814-00755) filed on October 17, 2017).
<u>4.7</u>	Form of Note relating to the 4.875% Notes due 2019, between Registrant and Deutsche Bank Trust Company Americas, as trustee (Incorporated by reference to Exhibit 4.2 filed with the Registrant's Form 8-K (File No. 814-00755) filed on October 17, 2017).
<u>4.8</u>	Form of Note relating to the 5.875% Notes due 2024, between Registrant and Deutsche Bank Trust Company Americas, as trustee (Incorporated by reference to Exhibit 4.3 filed with the Registrant's Form 8-K (File No. 814-00755) filed on October 17, 2017).
<u>4.9</u>	Form of Note relating to the 6.125% Notes due 2028, between Registrant and Deutsche Bank Trust Company Americas, as trustee (Incorporated by reference to Exhibit 4.4 filed with the Registrant's Form 8-K (File No. 814-00755) filed on October 17, 2017).
<u>4.10</u>	Statement of Eligibility of Trustee on Form T-1 (Incorporated by reference to Exhibit (d)(6) filed with the Registrant's Registration Statement on Form N-2 (File No. 333-192770) filed on February 10, 2014).
<u>10.1</u>	Investment Advisory Agreement, dated as of October 17, 2017, between the Registrant and Oaktree Capital Management, L.P. (Incorporated by reference to Exhibit 10.1 filed with the Registrant's Form 8-K (File No. 814-00755) filed on October 17, 2017).
<u>10.3</u>	Custody Agreement (Incorporated by reference to Exhibit 10.1 filed with Registrant's Form 10-Q (File No. 001-33901) filed on January 31, 2011).
<u>10.4</u>	Amended and Restated Dividend Reinvestment Plan (Incorporated by reference to Exhibit (10.1) filed with Registrant's Form 8-K (File No. 001-33901) filed on October 28, 2010).
<u>10.5</u>	Purchase and Sale Agreement by and between Registrant and Fifth Street Funding, LLC, dated as of November 16, 2009 (Incorporated by reference to Exhibit 10.7 filed with Registrant's Annual Report on Form 10-K (File No. 001-33901) filed on December 9, 2009).
<u>10.6</u>	Amendment No. 1 to the Purchase and Sale Agreement by and between Registrant and Fifth Street Funding, LLC, dated as of November 30, 2011 (Incorporated by reference to Exhibit 10.2 filed with Registrant's Form 8-K (File No. 001-33901) filed on December 5, 2011).

<u>10.7</u>	Pledge Agreement by and between Registrant and Wells Fargo Bank, N.A., dated as of November 16, 2009 (Incorporated by reference to Exhibit 10.8 filed with Registrant's Annual Report on Form 10-K (File No. 001-33901) filed on December 9, 2009).
<u>10.8</u>	Omnibus Amendment No. 1 relating to Registrant's credit facility with Wells Fargo Bank, N.A., dated as of May 26, 2010 (Incorporated by reference to Exhibit (k)(6) filed with Registrant's Registration Statement on Form N-2 (File No. 333-166012) filed on June 4, 2010).
<u>10.9</u>	Amended and Restated Loan and Servicing Agreement among Fifth Street Funding, LLC, Registrant, Wells Fargo Securities, LLC, and Wells Fargo Bank, N.A., dated as of November 5, 2010 (Incorporated by reference to Exhibit 10.6 filed with Registrant's Annual Report on Form 10-K (File No. 001-33901) filed on December 2, 2010).
<u>10.10</u>	Amendment No. 1 to the Amended and Restated Loan and Servicing Agreement among Registrant, Fifth Street Funding, LLC, Wells Fargo Securities, LLC and Wells Fargo Bank, N.A., dated as of February 25, 2011. (Incorporated by reference to Exhibit (k)(4) filed with Registrant's Registration Statement on Form N-2 (File No. 333-166012) filed on March 30, 2011).
<u>10.11</u>	Amendment No. 3 to the Amended and Restated Loan and Servicing Agreement among Registrant, Fifth Street Funding, LLC, Wells Fargo Securities, LLC and Wells Fargo Bank, N.A., dated as of November 30, 2011. (Incorporated by reference to Exhibit 10.1 filed with Registrant's Form 8-K (File No. 001-33901) filed on December 5, 2011).
<u>10.12</u>	Amendment No. 4 to the Amended and Restated Loan and Servicing Agreement among Registrant, Fifth Street Funding, LLC, Wells Fargo Securities, LLC and Wells Fargo Bank, N.A., dated as of April 23, 2012 (Incorporated by reference to Exhibit 10.1 filed with Registrant's Form 8-K (File No. 001-33901) filed on April 25, 2012).
<u>10.13</u>	Amendment No. 6 to the Amended and Restated Loan and Servicing Agreement among Registrant, Fifth Street Funding, LLC, Wells Fargo Securities, LLC and Wells Fargo Bank, N.A., dated as of June 20, 2013 (Incorporated by reference to Exhibit 10.1 filed with the Registrant's Form 8-K (File No. 001-33901) filed on June 24, 2013).
<u>10.14</u>	Guarantee, Pledge and Security Agreement among Registrant, FSFC Holdings, Inc., and ING Capital LLC, dated as of May 27, 2010 (Incorporated by reference to Exhibit (k)(8) filed with Registrant's Registration Statement on Form N-2 (File No. 333-166012) filed on June 4, 2010).
<u>10.15</u>	Amended and Restated Senior Secured Revolving Credit Agreement among Registrant, ING Capital LLC, Royal Bank of Canada, UBS Loan Finance, LLC, Morgan Stanley Bank, N.A., Key Equipment Finance Inc., Deutsche Bank Trust Company Americas and Patriot National Bank, dated as of February 22, 2011 (Incorporated by reference to Exhibit (k)(8) filed with Registrant's Registration Statement on Form N-2 (File No. 333-166012) filed on March 30, 2011).
<u>10.16</u>	Amendment and Reaffirmation Agreement among Registrant, FSFC Holdings, Inc., Fifth Street Fund of Funds LLC and ING Capital LLC, dated as of February 22, 2011 (Incorporated by reference to Exhibit (k)(10) filed with Registrant's Registration Statement on Form N-2 (File No. 333-166012) filed on March 30, 2011).
<u>10.17</u>	Amendment No. 1 to Amended and Restated Senior Secured Revolving Credit Agreement and Amendment No. 2 to the Guarantee, Pledge and Security Agreement, among Registrant, FSFC Holdings, Inc., Fifth Street Fund of Funds LLC, ING Capital LLC, Royal Bank of Canada, UBS Loan Finance LLC, Morgan Stanley Bank, N.A., Key Equipment Finance, Inc., Deutsche Bank Trust Company Americas and Patriot National Bank, dated as of July 8, 2011 (Incorporated by reference to Exhibit 10.1 filed with Registrant's Form 8-K (File No. 001-33901) filed on July 14, 2011).

<u>10.18</u>	Amendment No. 2 to Amended and Restated Senior Secured Revolving Credit Agreement among Registrant, FSFC Holdings, Inc., Fifth Street Fund of Funds LLC, ING Capital LLC, Key Equipment Finance, Inc. and UBS Loan Finance LLC, dated as of November 29, 2011 (Incorporated by reference to Exhibit 10.15 filed with Registrant's Annual Report on Form 10-K (File No. 814-00755) filed on November 29, 2011).
<u>10.19</u>	Amendment No. 3 to Amended and Restated Senior Secured Revolving Credit Agreement among Registrant, FSFC Holdings, Inc., Fifth Street Fund of Funds LLC, ING Capital LLC, and the lenders party thereto, dated as of February 29, 2012 (Incorporated by reference to Exhibit 10.1 filed with Registrant's Form 8-K (File No. 001-33901) filed on March 2, 2012).
<u>10.20</u>	Amendment No. 4 to Amended and Restated Senior Secured Revolving Credit Agreement among the Registrant, FSFC Holdings, Inc., Fifth Street Fund of Funds LLC, ING Capital LLC, and the lenders party thereto, dated as of November 30, 2012 (Incorporated by reference to Exhibit 10.1 filed with the Registrant's Form 8-K (File No. 001-33901) filed on December 4, 2012).
<u>10.21</u>	Amendment No. 5 to Amended and Restated Senior Secured Revolving Credit Agreement among the Registrant, FSFC Holdings, Inc., Fifth Street Fund of Funds LLC, ING Capital LLC, and the lenders party thereto, dated as of August 6, 2013 (Incorporated by reference to Exhibit 10.2 filed with the Registrant's Form 10-Q (File No. 814-00755) filed on August 7, 2013).
<u>10.22</u>	Amendment No. 6 to Amended and Restated Senior Secured Revolving Credit Agreement among the Registrant, FSFC Holdings, Inc., Fifth Street Fund of Funds LLC, ING Capital LLC, and the lenders party thereto, dated as of September 13, 2013 (Incorporated by reference to Exhibit (k)(20) filed with Registrant's Registration Statement on Form N-2 (File No. 333-186101) filed on September 26, 2013).
<u>10.23*</u>	Amendment No. 7 to Amended and Restated Senior Secured Revolving Credit Agreement among the Registrant, FSFC Holdings, Inc., Fifth Street Fund of Funds LLC, ING Capital LLC, and the lenders party thereto, dated as of December 18, 2015.
<u>10.24</u>	Amendment No. 8 to Amended and Restated Senior Secured Revolving Credit Agreement, dated as of July 14, 2017, among Fifth Street Finance Corp., FSFC Holdings, Inc., Fifth Street Fund of Funds LLC, the lenders party thereto and ING Capital LLC (Incorporated by reference to Exhibit 10.1 filed with the Registrant's Form 8-K (File No. 001-33901) filed on July 17, 2017).
<u>10.25</u>	Form of Incremental Assumption Agreement among Registrant, FSFC Holdings, Inc., Fifth Street Fund of Funds LLC, ING Capital LLC and Increasing/Assuming Lender (Incorporated by reference to Exhibit 10.1 filed with the Registrant's Form 8-K (File No. 001-33901) filed on October 24, 2013).
<u>10.26</u>	Waiver Letter among Registrant, FSFC Holdings, Inc., Fifth Street Fund of Funds LLC, ING Capital LLC, Royal Bank of Canada and Key Equipment Finance, Inc., dated as of August 3, 2011 (Incorporated by reference to Exhibit 10.17 filed with Registrant's Annual Report on Form 10-K (File No. 814-00755) filed on November 29, 2011).
<u>10.27</u>	Loan and Servicing Agreement among Registrant, Fifth Street Funding II, LLC and Sumitomo Mitsui Banking Corporation, dated as of September 16, 2011 (Incorporated by reference to Exhibit 10.18 filed with Registrant's Annual Report on Form 10-K (File No. 814-00755) filed on November 29, 2011).
<u>10.28</u>	Amendment No. 1 and Waiver to the Loan and Servicing Agreement among Registrant, Fifth Street Funding II, LLC and Sumitomo Mitsui Banking Corporation, dated as of March 16, 2012 (Incorporated by reference to Exhibit 10.2 filed with Registrant's Form 10-Q (File No. 001-33901) filed on May 8, 2012).
<u>10.29</u>	Amendment No. 2 to the Loan and Servicing Agreement among Registrant, Fifth Street Funding II, LLC and Sumitomo Mitsui Banking Corporation, dated as of October 30, 2013 (Incorporated by reference to Exhibit 10.1 filed with the Registrant's Form 8-K (File No. 001-33901) filed on October 24, 2013).

<u>10.30</u>	Amendment No. 3 to the Loan and Servicing Agreement among Registrant, Fifth Street Funding II, LLC and Sumitomo Mitsui Banking Corporation, dated as of August 17, 2015 (Incorporated by reference to Exhibit 10.1 to the Form 8-K (File No. 001-33901) filed August 21, 2015).
<u>10.31</u>	Waiver and Amendment No. 4 to Loan and Servicing Agreement, dated as of July 13, 2017, by and among Fifth Street Funding II, LLC, Fifth Street Finance Corp., Sumitomo Mitsui Banking Corporation, and each of the lenders from time to time party thereto (Incorporated by reference to Exhibit 10.2 to the Form 8-K (File No. 001-33901) filed July 17, 2017).
<u>10.32</u>	Purchase and Sale Agreement by and between Registrant and Fifth Street Funding II, LLC, dated as of September 16, 2011 (Incorporated by reference to Exhibit 10.19 filed with Registrant's Annual Report on Form 10-K (File No. 814-00755) filed on November 29, 2011).

- 10.33Senior Loan Fund JVI, LLC Limited Liability Company Agreement, dated May 2, 2014, by and between Fifth Street
Finance Corp. and Trinity Universal Insurance Company (Incorporated by reference to Exhibit 10.1 filed with the
Registrant's Form 8-K (File No. 001-33901) filed on May 7, 2014).
- 10.34Purchase and Settlement Agreement, dated February 18, 2016, by and among Registrant, Fifth Street Holdings L.P.,
Leonard M. Tannenbaum, Fifth Street Asset Management Inc., RiverNorth Capital Management, LLC, RiverNorth Capital
Partners, L.P., RiverNorth Institutional Partners, L.P., RiverNorth Core Opportunity Fund, RiverNorth/DoubleLine
Strategic Income Fund, Randy I. Rochman, Fred G. Steingraber and Murray R. Wise (Incorporated by reference to Exhibit
10.1 filed with Registrant's Form 8-K (File No. 001-33901) filed on February 19, 2016).
- 10.35 Amendment No. 1 to the Purchase and Settlement Agreement, dated as of February 23, 2016, by and among Fifth Street Finance Corp., Fifth Street Holdings L.P., Leonard M. Tannenbaum, Fifth Street Asset Management Inc., RiverNorth Capital Management, LLC, RiverNorth Capital Partners, L.P., RiverNorth Institutional Partners, L.P., RiverNorth Core Opportunity Fund and RiverNorth/DoubleLine Strategic Income Fund, Randy I. Rochman, Fred G. Steingraber and Murray R. Wise (Incorporated by reference to Exhibit 10.2 filed with Registrant's Form 8-K (File No. 001-33901) filed on February 24, 2016).
- 10.36 Administration Agreement, dated as of October 17, 2017, between the Registrant and Oaktree Administrator (Incorporated by reference to Exhibit 10.2 filed with the Registrant's Form 8-K (File No. 814-00755) filed on October 17, 2017).
- 10.37Pledge Agreement, dated as of October 17, 2017, between the Registrant and Fifth Street Holdings L.P. (Incorporated by
reference to Exhibit 10.3 filed with the Registrant's Form 8-K (File No. 814-00755) filed on October 17, 2017).
- 10.38Amendment No. 9 to Amended and Restated Senior Secured Revolving Credit Agreement, dated as of November 17,
2017, among the Registrant, FSFC Holdings, Inc., Fifth Street Fund of Funds LLC, the lenders party thereto and ING
Capital LLC as administrative agent for the lenders party thereto (Incorporated by reference to Exhibit 10.1 filed with the
Registrant's Current Report on Form 8-K (File No. 814-01013) filed on November 22, 2017).
- <u>11.1</u> Computation of Per Share Earnings (included in the Notes to the Financial Statements contained in this report).

<u>14.1*</u>	Joint Code of Ethics of the Registrant and Oaktree Strategic Income Corporation.
<u>14.2*</u>	Code of Ethics of Oaktree Capital Management, L.P.
21	Subsidiaries of Registrant and jurisdiction of incorporation/organizations: Fifth Street Funding, LLC — Delaware Fifth Street Funding II, LLC — Delaware Fifth Street Fund of Funds LLC — Delaware Fifth Street Mezzanine Partners IV, L.P. — Delaware Fifth Street Mezzanine Partners V, L.P. — Delaware FSMP IV GP, LLC — Delaware FSMP V GP, LLC — Delaware FSFC Holdings, Inc. — Delaware
<u>24</u>	Power of Attorney (included on the signature page hereto).
<u>31.1*</u>	Certification of Chief Executive Officer Pursuant to Rule 13a-14(a) under the Securities Exchange Act of 1934.
<u>31.2*</u>	Certification of Chief Financial Officer Pursuant to Rule 13a-14(a) under the Securities Exchange Act of 1934.
<u>32.1*</u>	Certification of Chief Executive Officer Pursuant to Section 906 of the Sarbanes-Oxley Act of 2002 (18 U.S.C. 1350).
<u>32.2*</u>	Certification of Chief Financial Officer Pursuant to Section 906 of the Sarbanes-Oxley Act of 2002 (18 U.S.C. 1350).
Filed herewith.	

SIGNATURES

Pursuant to the requirements of Section 13 or 15(d) of the Securities Exchange Act of 1934, the registrant has duly caused this report to be signed on its behalf by the undersigned, thereunto duly authorized.

OAKTREE SPECIALTY LENDING CORPORATION

By:

*

/s/ Edgar Lee Edgar Lee

Chief Executive Officer

By:

Mel Carlisle

/s/ Mel Carlisle

Chief Financial Officer and Treasurer

Date: November 29, 2017

POWER OF ATTORNEY

KNOW ALL MEN BY THESE PRESENTS, that each person whose signature appears below hereby constitutes and appoints Edgar Lee, Mel Carlisle and Mathew Pendo and each of them (with full power to each of them to act alone), his true

and lawful attorneys-in-fact and agents, with full power of substitution and re-substitution, for him in any and all capacities to sign any amendments to this Annual Report on Form 10-K and to file the same, with exhibits thereto and other documents in connection therewith, with the Securities and Exchange Commission, hereby ratifying and confirming all that each of said attorneys-in-fact or their substitute or substitutes may do or cause to be done by virtue hereof.

Pursuant to the requirements of the Securities Exchange Act of 1934, this Report has been signed below by the following persons on behalf of the registrant and in the capacities and on the dates indicated.

Signature	Title	Date
<u>/s/ EDGAR LEE</u> Edgar Lee	Chief Executive Officer (principal executive officer)	November 29, 2017
<u>/s/MEL CARLISLE</u> Mel Carlisle	Chief Financial Officer and Treasurer (principal financial officer and principal accounting officer)	November 29, 2017
<u>/s/ RICHARD P. DUTKIEWICZ</u> Richard P. Dutkiewicz	Director	November 29, 2017
<u>/s/JOHN B. FRANK</u> John B. Frank	Director	November 29, 2017
<u>/s/ MARC H. GAMSIN</u> Marc H. Gamsin	Director	November 29, 2017
<u>/s/_CRAIG JACOBSON</u> Craig Jacobson	Director	November 29, 2017
<u>/s/RICHARD G. RUBEN</u> Richard G. Ruben	Director	November 29, 2017
<u>/s/ BRUCE ZIMMERMAN</u> Bruce Zimmerman	Director	November 29, 2017

AMENDMENT NO. 7 TO AMENDED AND RESTATED SENIOR SECURED REVOLVING CREDIT AGREEMENT

This AMENDMENT NO. 7 (this "Amendment") with respect to the Amended and Restated Senior Secured Revolving Credit Agreement, dated as of February 22, 2011 (as amended by that certain Amendment No. 1 to Amended and Restated Senior Secured Revolving Credit Agreement, dated as of July 8, 2011, that certain Incremental Assumption Agreement, dated as of July 8, 2011, that certain Waiver Letter, dated as of August 3, 2011, that certain Amendment No. 2 to Amended and Restated Senior Secured Revolving Credit Agreement, dated as of November 29, 2011, that certain Amendment No. 3 to Amended and Restated Senior Secured Revolving Credit Agreement, dated as of February 29, 2012, that certain Amendment No. 4 to Amended and Restated Senior Secured Revolving Credit Agreement, dated as of November 30, 2012, that certain Amendment No. 5 to Amended and Restated Senior Secured Revolving Credit Agreement, dated as of August 6, 2013, that certain Amendment No. 6 to Senior Secured Revolving Credit Agreement, dated as of September 13, 2013, that certain Waiver to Senior Secured Revolving Credit Agreement, dated as of December 11, 2015 and as further amended, restated, supplemented or otherwise modified from time to time, the "Credit Agreement"), is made as of December 14, 2015 among Fifth Street Finance Corp., a Delaware corporation (the "Borrower"), FSFC Holdings, Inc., a Delaware corporation ("FSFC"), Fifth Street Fund of Funds LLC, a Delaware limited liability company ("Fifth Street"; collectively with FSFC, the "Subsidiary Guarantors"), the Lenders party hereto (the "Lenders"), and ING CAPITAL LLC, as administrative agent (in such capacity, the "Administrative Agent") for the Lenders under the Credit Agreement and as collateral agent for the parties defined as "Secured Parties" under the Guarantee and Security Agreement. Capitalized terms not otherwise defined herein shall have the meanings ascribed to them in the Credit Agreement.

WITNESSETH:

WHEREAS, pursuant to the Credit Agreement, the Lenders have made certain loans and other extensions of credit to the Borrower;

WHEREAS, the Borrower has requested that the Lenders and the Administrative Agent amend certain provisions of the Credit Agreement as set forth below;

WHEREAS, the Lenders signatory hereto and the Administrative Agent have agreed to do so on the terms and subject to the conditions contained in this Amendment; and

NOW THEREFORE, in consideration of the promises and the mutual agreements contained herein, and for other good and valuable consideration, the receipt and sufficiency of which are hereby acknowledged, the parties hereto hereby agree as follows:

SECTION I AMENDMENT

1.1. Effective as of the Effective Date and subject to the terms and conditions set forth below, <u>Section 6.05(c)</u> of the Credit Agreement is hereby deleted in its entirety and replaced with the following:

"(c) Restricted Payments in addition to those permitted in the foregoing clauses (a) and (b), so long as (i) no Default or Event of Default shall have occurred or be continuing and (ii) prior to and immediately after giving effect to such Restricted Payment, the Covered Debt Amount does not exceed 85% of the Borrowing Base; and (iii) on the date of such Restricted Payment, the Borrower delivers to the Administrative Agent a Borrowing Base Certificate demonstrating compliance with the foregoing; <u>provided</u> that, with respect to Restricted Payments used to repurchase or redeem Equity Interests of the Borrower, such Borrowing Base Certificate may be delivered concurrently with the financial statements delivered pursuant to Section 5.01(b)."

SECTION II MISCELLANEOUS

2.1. <u>Conditions to Effectiveness of Amendment.</u> This Amendment shall become effective as of the date (the <u>"Effective Date"</u>) on which the following conditions are satisfied:

(a) The Administrative Agent shall have received counterparts of this Amendment duly executed and delivered by the Borrower, each Subsidiary Guarantor and Lenders holding more than 50% of the total Revolving Credit Exposure and unused Commitments; and

(b) The Administrative Agent shall have received reimbursement for all of its reasonable out-of-pocket costs and expenses in accordance with Section 2.4 hereto.

2.2. <u>Representations and Warranties.</u> To induce the other parties hereto to enter into this Amendment, the Borrower represents and warrants to the Administrative Agent and each of the Lenders that, as of the Effective Date:

(a) This Amendment has been duly authorized, executed and delivered by the Borrower and each Subsidiary Guarantor party hereto, and constitutes a legal, valid and binding obligation of the Borrower and each Subsidiary Guarantor party hereto enforceable in accordance with its terms. The Credit Agreement, as amended by this Amendment, constitutes legal, valid and binding obligations of the Borrower and the Subsidiary Guarantors enforceable in accordance with their respective terms.

(b) The representations and warranties set forth in Article III of the Credit Agreement and the representations and warranties in each other Loan Document, are true and correct in all material respects (other than any representation or warranty already qualified by materiality or Material Adverse Effect, which shall be true and correct in all respects) on and as of the Effective Date or as to any such representations and warranties that refer to a specific date, as of such specific date, with the same effect as though made on and as of the Effective Date.

(c) No Default or Event of Default has occurred and is continuing under the Credit Agreement.

2.3. <u>Counterparts.</u> This Amendment may be executed in counterparts (and by different parties hereto on different counterparts), each of which shall constitute an original, but all of which when taken together shall constitute a single contract. This Amendment constitutes the entire contract between and among the parties relating to the subject matter hereof and supersedes any and all previous agreements and understandings, oral or written, relating to the subject matter

hereof. Delivery of an executed counterpart of this Amendment by telecopy or electronic mail shall be effective as delivery of an original executed counterpart of this Amendment.

2.4. <u>Payment of Expenses</u>. The Borrower agrees to pay and reimburse the Administrative Agent for all of its reasonable out-of-pocket costs and expenses incurred in connection with this Amendment, including, without limitation, the reasonable fees, charges and disbursements of legal counsel to the Administrative Agent.

2.5. <u>GOVERNING LAW.</u> THIS AMENDMENT SHALL BE CONSTRUED IN ACCORDANCE WITH AND GOVERNED BY THE LAW OF THE STATE OF NEW YORK.

2.6. <u>Incorporation of Certain Provisions</u>. The provisions of Sections 9.01, 9.06, 9.07, 9.09, 9.10 and 9.12 of the Credit Agreement are hereby incorporated by reference.

2.7. <u>Effect of Amendment.</u> Except as expressly set forth herein, this Amendment shall not by implication or otherwise limit, impair, constitute a waiver of, or otherwise affect the rights and remedies of the Lenders, the Administrative Agent, the Issuing Bank, the Collateral Agent, the Borrower or the Subsidiary Guarantors under the Credit Agreement or any other Loan Document, and shall not alter, modify, amend or in any way affect any of the terms, conditions, obligations, covenants or agreements contained in the Credit Agreement or any other Loan Document, all of which are ratified and affirmed in all respects and shall continue in full force and effect. Nothing herein shall be deemed to entitle any Person to a consent to, or a waiver, amendment, modification or other change of, any of the terms, conditions, covenants or agreements contained in the Credit Agreement or different circumstances. This Amendment shall apply and be effective only with respect to the provisions of the Credit Agreement specifically referred to herein. After the Effective Date, any reference to the Credit Agreement shall mean the Credit Agreement as modified hereby. This Amendment shall constitute a Loan Document.

2.8. <u>Consent and Reaffirmation</u>. (a) Each Subsidiary Guarantor hereby consents to this Amendment and the transactions contemplated hereby, (b) the Borrower and each Subsidiary Guarantor agree that, notwithstanding the effectiveness of this Amendment, the Guarantee and Security Agreement and each of the other Security Documents continue to be in full force and effect, (c) each Subsidiary Guarantor confirms its guarantee of the Secured Obligations (as defined in the Guarantee and Security Agreement and which definition, for clarity, incorporates by reference the Obligations under the Credit Agreement as amended hereby) and the Borrower and each Subsidiary Guarantor confirm their grant of a security interest in their assets as Collateral for the Secured Obligations, all as provided in the Loan Documents, and (d) the Borrower and each Subsidiary Guarantor acknowledge that such guarantee and/or grant continues in full force and effect in respect of, and to secure, the Secured Obligations.

[SIGNATURE PAGES FOLLOW]

IN WITNESS WHEREOF, the parties hereto have caused this Amendment to be duly executed and delivered as of the day and year first above written.

FIFTH STREET FINANCE CORP., as Borrower

By: <u>/s/ Ivelin M. Dimitrov</u> Name: Ivelin M. Dimitrov Title: President and Chief Investment Officer

FSFC HOLDINGS, INC., as Subsidiary Guarantor

By: <u>/s/ Bernard D. Berman</u> Name: Bernard D. Berman Title: President

FIFTH STREET FUND OF FUNDS LLC, as Subsidiary Guarantor

By: <u>/s/ Bernard D. Berman</u> Name: Bernard D. Berman Title: President

ING Capital, LLC, as Administrative Agent, Collateral Agent, Issuing Bank and as a Lender

By: <u>/s/ Patrick Frisch</u> Name: Patrick Frisch Title: Managing Director

By: <u>/s/ Kunduck Moon</u> Name: Kunduck Moon Title: Managing Director

KEYBANK NATIONAL ASSOCIATION, as a Lender

By: <u>/s/ Richard Andersen</u> Name: Richard Andersen Title: Designated Signer

GOLDMAN SACHS BANK USA, as a Lender

By: <u>/s/ Jerry Li</u> Name: Jerry Li Title: Authorized Signatory

DEUTSCHE BANK TRUST COMPANY AMERICAS, as a Lender

By: <u>/s/ Dusan Lazarov</u> Name: Dusan Lazarov Title: Director

By: <u>/s/ Peter Cucchiara</u> Name: Peter Cucchiara Title: Vice President

ROYAL BANK OF CANADA, as a Lender

By: <u>/s/ Greg DeRise</u> Name: Greg DeRise Title: Authorized Signatory

CIT FINANCE LLC, as a Lender

By: <u>/s/ Robert L. Klein</u> Name: Robert L. Klein Title: Director

CUSTOMERS BANK, as a Lender

By: <u>/s/ Lyle Cunningham</u> Name: Lyle Cunningham Title: Senior Vice President

OAKTREE SPECIALTY LENDING CORPORATION OAKTREE STRATEGIC INCOME CORPORATION CODE OF ETHICS

I. INTRODUCTION

This Code of Ethics (the "Code") has been adopted pursuant to Rule 17j-1 under the Investment Company Act of 1940, as amended (the "Investment Company Act"). Under Rule 17j-1, Oaktree Specialty Lending Corporation and Oaktree Strategic Income Corporation (each, a "Corporation" and together, the "Corporations") must adopt a code designed to prevent conduct that may be contrary to the interests of each Corporation or of its stockholders. This Code is intended to foster a culture of honesty and accountability.

The main purpose of the Code is to establish standards and procedures for the detection and prevention of activities by which persons having knowledge of the investments and investment intentions of a Corporation may abuse their fiduciary duty to the Corporation and to otherwise deal with the types of conflict of interest situations to which Rule 17j-1 is addressed.

The Code is based on the principle that (i) the directors and officers of a Corporation and (ii) each Corporation's investment adviser, Oaktree Capital Management, L.P. (the "Adviser"), owe a fiduciary duty to the Corporation and accordingly have an obligation to ensure that the personnel of the Corporation and the Adviser conduct their personal securities transactions in a manner that does not interfere with the Corporation's transactions or otherwise take unfair advantage of their relationship with the Corporation and that business development company personnel should not take inappropriate advantage of their positions. All Access Persons and Related Persons (as defined below) are expected to adhere to this general principle as well as to comply with all of the specific provisions of this Code that are applicable to them. Access Persons may also be subject to the Adviser's own code of ethics and must comply with all applicable provisions of that code of ethics in addition to the provisions of this Code.

Technical compliance with the Code will not automatically insulate an Access Person from scrutiny of transactions that show a pattern of compromise or abuse of the individual's fiduciary duty to a Corporation. Accordingly, all Access Persons must seek to avoid any actual or potential conflicts between their personal interests and the interests of a Corporation and its stockholders.

All Access Persons must read and retain this Code of Ethics.

II. DEFINITIONS

"Access Person" means an Advisory Person (as defined below) of a Corporation or of the Adviser. All of the Adviser's directors, officers and partners are presumed to be Access Persons. All of a Corporation's directors and officers are presumed to be Access Persons.

"Advisory Person" means (a) any director, officer, general partner or employee (including interns and temporary personnel with assignments of 90 days or more) of a

Corporation or of the Adviser, or of any company in a Control (as defined below) relationship to a Corporation or to the Adviser, who in connection with his or her regular functions or duties makes, participates in, or obtains information regarding the purchase or sale of any security by a Corporation, or whose functions relate to the making of any recommendation with respect to such purchases or sales; and (b) any natural person in a Control relationship to a Corporation or to the Adviser, who obtains information concerning recommendations made to a Corporation with regard to the purchase or sale of any security by a Corporation.

"Beneficial ownership" of a security refers to when an Access Person or any Related Person to the Access Person who directly or indirectly, through any contract, arrangement, understanding, relationship or otherwise, has or shares a direct or indirect pecuniary interest in the security, even though title is in another name (*i.e.*, when such a person has the opportunity, directly or indirectly, to profit or share in any profit derived from a transaction in such security).

"Board of Directors" or "Board" means the board of directors of a Corporation.

"Chief Compliance Officer" means the chief compliance officer of a Corporation.

"Control" means the power to exercise a controlling influence over the management or policies of a company, unless such power is solely the result of an official position with such company. Any person who beneficially owns, either directly or through one or more controlled companies, more than 25% of the voting securities of a company shall be presumed to control such company. Any person who does not so own more than 25% of the voting securities of any company shall be presumed not to control such company. A natural person shall be presumed not to be a controlled person.

"Designated Broker" is an approved brokerage firm for brokerage accounts of Access Personal and their Related Persons. A list of Designated Brokers is maintained by the Adviser.

"Exempt Securities" are the following securities and any associated transactions and are considered exempt from the requirements referenced in Section V of this Code:

- Direct obligations of the U.S. government (*i.e.*, Treasury securities)
- Bank certificates of deposit
- Bankers' acceptances
- Commercial paper
- High-quality, short-term debt obligations, including repurchase agreements
- Shares issued by money market funds
- Shares issued by open-end mutual funds, except those open-end mutual funds for which the Adviser acts as investment manager or sub-adviser, which are considered Reportable Securities (as defined below)

2

• Shares issued by unit investments trusts that are invested exclusively in one or more open-end mutual funds, except interests in those open-end mutual funds for which the Adviser acts as investment manager or sub-adviser, which are considered Reportable Securities (as defined below)

- Interests in any private investment fund, co-investment vehicle or other collective investment vehicle, in each case for which the Adviser acts, directly or indirectly, as general partner, manager, managing member, discretionary manager, investment manager or investment adviser, except interests in those open-end mutual funds for which the Adviser acts as investment manager or sub-adviser, which are considered Reportable Securities
- Securities purchased on behalf of an Access Person for an account over which the Access Person has no direct or indirect influence or control (*e.g.*, those done through a managed account or blind trust)

"Independent Director" means a director of a Corporation who is not an "interested person" of the Corporation within the meaning of Section 2(a)(19) of the Investment Company Act.

"Related Person" of an Access Person for purposes of this Code includes the following: (a) a husband, wife, domestic partner or a minor child of the Access Person; (b) a relative sharing the same house as the Access Person; (c) any other person who is significantly dependent on the Access Person for financial support; and (d) anyone else if the Access Person (i) obtains benefits substantially equivalent to ownership of the securities, (ii) can obtain ownership of the securities immediately or within 60 days or (iii) can vote or dispose of the securities.

"Reportable Securities" are the following securities and any associated transactions and are subject to the reporting requirements described in Section V of this Code:

- Municipal bonds
- U.S. government agency obligations (*i.e.*, FNMA, FHLMC, GNMA)
- Debt obligations issued by foreign governments
- Auction-rate money market instruments
- Open-end investment companies not registered under the Investment Company Act (*i.e.*, non-U.S. funds)
- Futures and options on currencies or on a broad-based securities index
- Non-financial commodities (*e.g.*, pork belly contracts)
- Non-volitionary transactions (*i.e.*, assignment of an option position or exercise of an option at expiration, tender offers when participation is mandatory)
- Securities purchased through the reinvestment of dividends in an automatic dividend reinvestment plan (but not through the investment of additional amounts under such plans)
- such plans)
- Securities purchases effected pursuant to an automatic investment plan
- Shares or other interests issued by open-end mutual funds for which the Adviser acts as investment manager or subadviser
- Shares or other interests issued by unit investments trusts that are invested exclusively in shares issued by open-end mutual funds for which the Adviser acts as investment manager or sub-adviser

"SEC" means the Unites States Securities and Exchange Commission.

"Security Held or to Be Acquired" by a Corporation means (a) any security, except an Exempt Security, which, within the most recent 15 days: (i) is or has been held by the Corporation or (ii) is being or has been considered by the Corporation or the Adviser for purchase by the Corporation; and (b) any option to purchase or sell a security, and any security convertible into or exchangeable for a security, described in clause (a) herein.

III. STANDARDS OF CONDUCT FOR ACCESS PERSONS

An Access Person may not engage in any investment transaction, directly or indirectly, under circumstances in which the Access Person benefits from or interferes with the purchase or sale of investments by a Corporation. Access Persons must pay strict attention to potential conflicts of interests, avoiding them if possible and disclosing them and dealing with them appropriately when the conflict is unavoidable or inherent in a Corporation's business. In addition, Access Persons may not use information concerning the investments or investment intentions of a Corporation, or their ability to influence such investment intentions, for personal gain or in a manner detrimental to the interests of the Corporation.

Access Persons may not engage in conduct that is deceitful, fraudulent or manipulative, or that involves false or misleading statements, in connection with the purchase or sale of investments by a Corporation. In this regard, Access Persons should recognize that Rule 17j-1 makes it <u>unlawful</u> for any affiliated person of a Corporation, or any affiliated person of the Adviser, in connection with the purchase or sale, directly or indirectly, by the person of a Security Held or to Be Acquired by the Corporation to:

- employ any device, scheme or artifice to defraud the Corporation;
- make any untrue statement of a material fact to the Corporation or omit to state a material fact necessary in order to make the statements made to the Corporation, in light of the circumstances under which it was made, not misleading;
- engage in any act, practice or course of business that operates or would operate as a fraud or deceit on the Corporation; or
- engage in any manipulative practice with respect to the Corporation.

Any questions about how this Code should be applied in a particular situation should be directed to the Chief Compliance Officer. Access Persons are also encouraged to talk to appropriate supervisors, managers or other appropriate personnel when in doubt about the best course of action in a particular situation. The Chief Compliance Officer has been designated with the responsibility to explain and implement this Code for a Corporation and all Access Persons.

IV. INSIDER TRADING

Trading in the stock, bonds or other securities of a company by a person who is aware of material, non-public information about that company may be considered "insider trading."

Information is "material" if a reasonable investor would consider such information important in a decision to buy, hold or sell the securities. Information is non-public until it has been broadly disclosed to the marketplace and the marketplace has had time to absorb the information. Examples of adequate disclosure include public filings with the SEC and the issuance of press releases.

Insider trading and the sharing of material, non-public information with any other person who then trades in securities or passes the information on further (called "tipping") is illegal. The personal consequences of insider trading or tipping can be severe and include possible imprisonment and significant fines. Individuals who involve themselves in insider trading or tipping may be subject to immediate termination.

Each Corporation's Securities Trading Policy is available on the Adviser's intranet, and the Chief Compliance Officer or his or her designee is available to respond to questions regarding the sale or purchase of a Corporation's securities or of any other company's publicly traded stock, bonds or other securities.

V. REPORTING REQUIREMENTS

Unless excepted by sub-section B of this Section V, all Access Persons are subject to the below itemized reporting requirements.

A. Reports

Quarterly Reports. All Access Persons must file with a Corporation quarterly reports of personal investment transactions by the 30th day of January, April, July and October (*i.e.*, by the thirtieth day following the end of the calendar quarter). The quarterly reports must include all personal investment transactions in securities, other than Exempt Securities, in which an Access Person has any direct or indirect beneficial ownership and which were conducted during the respective calendar quarter. The quarterly report must also include the personal investment transactions of the Access Person's Related Persons which were conducted during the respective calendar quarter. For purposes of the quarterly transaction reporting, the reporting Access Person shall complete a form of report prepared by a Corporation or the Adviser which contains all the information required by Rule 17j-1.

<u>Every Access Person must file a quarterly report when due even if such person and/or their Related Persons made no</u> purchases or sales of securities during the period covered by the report. Access Persons are charged with the responsibility for making their quarterly reports.

Initial Holdings Reports. Within 10 days of becoming an Access Person, all Access Persons must provide an initial holdings report to include a listing of all securities, other than Exempt Securities, in which the Access Person has any direct or indirect beneficial ownership. The information in the initial holdings report must be current as of a date no

more than 45 days prior to the date the person became an Access Person. The initial holdings report should show all securities held in an Access Person's brokerage accounts and the brokerage accounts of an Access Person's Related Persons. For purposes of the initial holdings reporting, the reporting Access Person shall complete a form of report prepared by each Corporation or the Adviser which contains all the information required by Rule 17j-1.

Annual Reports. In addition to the quarterly report due by the 30th day in January, all Access Persons must complete an annual holdings report. This annual report must include a listing of <u>all</u> securities, other than Exempt Securities, in which the Access Person has any direct or indirect beneficial ownership. The information in the annual report must be current as of a date no more than 45 days preceding the filing date of the annual report. The annual report should show all securities, other than Exempt Securities, held in an Access Person's brokerage accounts and in the brokerage accounts of an Access Person's Related Persons or held elsewhere (*i.e.*, physical securities, private placements, partnership interests, etc.). For purposes of the annual holdings reporting, the reporting Access Person shall complete a form of report prepared by a Corporation or the Adviser which contains all the information required by Rule 17j-1.

Broker Statements and Trade Confirmations. All Access Persons and their Related Persons must maintain their brokerage accounts with a Designated Broker, unless an exception has been granted by the Chief Compliance Officer. All new Access Persons or Related Persons will have specific timeframes during which to close or transfer their brokerage accounts to a Designated Broker.

The Chief Compliance Officer will direct brokers of accounts in which the Access Person or a Related Person has a beneficial interest to supply a Corporation, on a timely basis, duplicate copies of trade confirmations and periodic broker account statements (or relevant data).

Access Persons must provide a list of all their brokerage accounts (including those of any Related Persons and those over which the Access Person does not have any direct or indirect influence or control) to a Corporation upon becoming an Access Person. An Access Person must also promptly notify a Corporation of any new or terminated accounts thereafter.

The reports required to be submitted under this section shall be delivered to the Chief Compliance Officer. The Chief Compliance Officer shall review such reports to determine whether any transactions recorded therein constitute a violation of the Code. Before making any determination that a violation has been committed by any Access Person, such Access Person shall be given an opportunity to supply additional explanatory material. The Chief Compliance Officer shall maintain copies of the reports as required by Rule 17j-1(f).

B. Exceptions to Reporting Requirements

Access Person with No Influence or Control. An Access Person is not required to file an initial holdings report, a quarterly transaction report or an annual holdings report for transactions effected for, or holdings in, any account over which the Access Person does not have any direct or indirect influence or control (*e.g.*, managed accounts or blind trusts).

Independent Directors. An Independent Director of a Corporation who would be required to make a report pursuant to subsection A of this Section V solely by reason of being a director of a Corporation is not required to make an initial holdings report or an annual holdings report, and is only required to make a quarterly transaction report if the Independent Director, at the time of the transaction, knew or, in the ordinary course of fulfilling the Independent Director's official duties as a director of a Corporation, should have known that (i) the Corporation has engaged in a transaction in the same security within the last 15 days or is engaging or going to engage in a transaction in the same security within the next 15 days, or (ii) the Corporation or the Adviser has within the last 15 days considered a transaction by the Corporation in the same security or is considering a transaction by the Corporation in the same security or within the next 15 days is going to consider a transaction by the Corporation in the same security.

Access Person covered by the Adviser's code of ethics. Notwithstanding the reporting requirements set forth in sub-section A of this Section V, an Access Person who is also an Access Person of the Adviser (as defined in the Adviser's code of ethics) need not make an initial holdings report, a quarterly transaction report or an annual holdings report if all of the information required by the reports was provided pursuant to the Adviser's code of ethics and would duplicate information required to be recorded pursuant to this Code.

VI. ANNUAL CERTIFICATIONS TO A CORPORATION

- A. *Initial and Annual Certifications*. All Access Persons are required to certify that they have read and understand this Code and recognize that they are subject to the provisions hereof and will comply with the policy and procedures stated herein. Further, all Access Persons are required to certify annually that they have complied with the requirements of this Code and that they have reported all personal securities transactions required to be disclosed or reported pursuant to the requirements of such policies.
- B. *Board Review*. Each Corporation and the Adviser shall prepare an annual written report to the Board of Directors to be presented at the first regular meeting of the Board after June 30 of each year that shall:
 - summarize existing procedures concerning personal investing, including pre-clearance policies and the monitoring of personal investment activity after pre-clearance has been granted, and any changes in the procedures during the past year;

- describe any issues arising under this Code or the Adviser's code of ethics or its procedures since the last report to the Board of Directors including, but not limited to, information about any material violations of this Code or the Adviser's code of ethics or its procedures and any sanctions imposed during the past year;
- identify any recommended changes in existing restrictions or procedures based upon experience under this Code or the Adviser's code of ethics, evolving industry practice or developments in applicable laws and regulations;
- contain such other information, observations and recommendations as deemed relevant by a Corporation or the Adviser; and
- certify that a Corporation and the Adviser have each adopted a code of ethics with procedures reasonably necessary to prevent Access Persons from violating the provisions of Rule 17j-1(b) or this Code.

VII. CONFIDENTIALITY

No Access Person shall reveal to any other person any information regarding securities transactions by a Corporation or consideration by a Corporation or the Adviser of any such securities transaction. Notwithstanding the preceding sentence, but subject to compliance with the Policies and Procedures for Compliance with Regulation FD of the Corporations, such Access Person may dispense such information without obtaining prior written approval:

(a) when there is a public report containing the same information;

(b) when such information is dispensed in accordance with compliance procedures established to prevent conflicts of interest between a Corporation and its affiliates;

(c) when such information is reported to directors of a Corporation; or

(d) in the ordinary course of his or her duties on behalf of a Corporation.

All information obtained from any Access Person hereunder shall be kept in strict confidence, except that reports of securities transactions hereunder will be made available to the SEC or any other regulatory or self-regulatory organization to the extent required by law or regulation.

VIII. REPORTING A CODE VIOLATION

If any director, officer, partner or employee of a Corporation or the Adviser becomes aware of violations or suspected violations of this Code or of applicable laws, rules or regulations relating to a Corporation's operations, he or she must promptly report them in accordance with the procedures set forth in the Corporation's Whistleblower Policy, which is available on the Adviser's intranet.

IX. RECORDKEEPING

Each Corporation or the Adviser, as applicable, shall maintain at its principal place of business and in an easily accessible place (a) a copy of each code of ethics that was in effect at any time during the past five years; (b) a record of any violation of the Code, and of any action taken as a result of the violation, for at least five years after the end of the fiscal year in which the violation occurs; (c) a copy of each initial holdings report, quarterly transaction report or annual holdings report, including any information provided in lieu of such reports, made by an Access Person pursuant to this Code for at least five years after the end of the fiscal year in which the report was made or the information provided; (d) a record of all persons who were considered to be Access Persons during the past five years; (e) a copy of each annual report to a Corporation's Board of Directors for at least five years after the report was made, for at least the first two years in an easily accessible place; and (f) a record of any pre-approvals of investments by Access Persons in private placements during the preceding five years. These records must be made available to the SEC or any representative of the SEC at any time for reasonable periodic, special or other examinations.

X. WAIVERS

Any waiver of this Code for executive officers or directors may be made only by a Corporation's Board of Directors or a committee of the Board of Directors. To the extent required, any such waiver shall be promptly disclosed in accordance with applicable rules and regulations (including NASDAQ Stock Market Rules).

XI. NOTIFICATION OF REPORTING OBLIGATION AND REVIEW OF REPORTS

Each Access Person shall receive a copy of this Code and be notified of his or her reporting obligations. All reports shall be timely submitted by Access Persons to a Corporation in accordance with this Code.

XII. IMPLEMENTATION

A Corporation may cause any of the reporting, oversight or other functions under this Code, and any procedures adopted to prevent Access Persons from violating this Code, to be implemented jointly with the Adviser in a manner deemed by the Chief Compliance Officer to be consistent with the requirements of this Code and Rule 17j-1. This may include, without limitation, establishing combined procedures and documentation for the pre-clearance of personal investment transactions and combined certifications by Access Persons (or any subset of Access Persons) that they have complied with the requirements of this Code and the Adviser's code of ethics. In addition, the Chief Compliance Officer may delegate to one or more officers of a Corporation or the Adviser any responsibility, authority or function of the Chief Compliance Officer under this Code.

XIII. SANCTIONS

Upon discovering a violation of this Code, the Board of Directors may impose any sanctions it deems appropriate, including the issuance of a letter of censure against any director, officer or employee of a Corporation or the suspension or termination of any officer or employee of a Corporation, or recommend any sanction it deems appropriate to the Adviser for any violations of this Code by its Access Persons. Any Board member to which a violation of this Code relates must recuse himself or herself from any discussion or decision with respect to the handling and/or imposition of sanctions regarding such violation.

XIV. ADOPTION AND APPROVAL OF CODES OF ETHICS

Each Corporation's Board of Directors, including a majority of its Independent Directors, must approve this Code and the Adviser's code of ethics. The Board of Directors must approve any material change to this Code or the Adviser's code of ethics no later than six months after the adoption of such change. Before approving this Code and the Adviser's code of ethics, each Corporation's Board of Directors must receive from each of the Corporation and the Adviser a certification that a Corporation or the Adviser, as applicable, has adopted procedures reasonably necessary to prevent Access Persons from violating this Code or the Adviser's code of ethics. Each Corporation's Board of Directors must approve the Adviser's code of ethics before initially retaining services of the Adviser as a Corporation's investment adviser.

Last updated: October 2017

code of ethics October 2017

I. INTRODUCTION

This Code of Ethics and the provisions contained herein (this "Code"), to the extent consistent with local laws and regulations, applies to all employees (including interns and temporary employees with assignments of 90 days or more), senior executives, partners, officers and certain other individuals as designated by an Approving Officer (referred to herein collectively as "employees") of Oaktree Capital Management, L.P. and its subsidiaries and affiliates, but excluding any entity (other than sub-funds and special purpose entities) in which any fund or separate account managed by Oaktree Capital Management, L.P. or its affiliates has made, directly or indirectly, an investment (including any joint ventures) (collectively, "Oaktree"). Certain individuals subject to this Code may be independent contractors to Oaktree or employees of outside service providers; nothing herein is intended to affect the status of such individuals' relationship with Oaktree. The following policies are incorporated herein by reference as if fully set out within this Code:

- Personal Investment Transactions Policy;
 - Insider Trading Policy;
- Expert Network Policy;
- Gifts, Meals, Entertainment Travel and Lodging Policy;
- Political Activity Policy; and
- Outside Activity Policy.

Oaktree's Chief Compliance Officer has been designated as the individual with responsibility to explain and implement this Code and to provide to all such persons this Code and any amendments thereto. The Chief Compliance Officer may delegate such responsibilities, as necessary. Receipt of this Code satisfies Oaktree's obligation to notify all employees of their obligations.

STANDARDS OF CONDUCT

This Code is based on the principle that Oaktree employees owe a fiduciary duty to the clients of Oaktree. This duty of care, integrity, honesty and good faith for all employees is expressed in the general guiding principles detailed below. As an employee, you should conduct yourself in all circumstances in accordance with such general guiding principles.

- You must at all times place the interest of our clients before your own interests.
- You must pay strict attention to potential conflicts of interest, avoiding them if possible and disclosing them and dealing with them appropriately when the conflict is unavoidable or inherent in our business.
- You must adhere to the fundamental standard that Oaktree employees should not take advantage of their positions for their personal benefit.

Critically, the effectiveness of Oaktree's policies regarding ethics depends on your judgment and integrity rather than on any set of written rules. Accordingly, you must be sensitive to the general principles involved, alert for potential conflicts that may arise between your own interests and those of Oaktree or its clients, and aware of the purposes of the Code and the specific policies, procedures and examples provided throughout this document.

Sometimes it may be difficult to determine what behavior is necessary or appropriate in order to adhere to these general principles, so this Code contains several guidelines for proper conduct and related examples. Some examples of activities in which you may engage that could potentially pose a conflict include:

- Contracting on Oaktree's behalf with a vendor of which the CEO or other senior executive is your family member.
- Placing a trade on behalf of an Oaktree client or fund with a securities broker with whom you recently attended a high profile entertainment event.
- Acquiring property leased by Oaktree or that an Oaktree strategy is considering for acquisition.
- Contributing to the campaign of a political candidate for a position that oversees the selection of investment managers for a public retirement plan that is a client or prospective client of Oaktree.
- Serving as a trustee of a foundation or a director of a company that is a prospective client of Oaktree.
- Frequently attending entertainment events at the invitation of service providers engaged by or seeking business from Oaktree.
- Accepting outside employment that interferes with your responsibilities at Oaktree.
- Owning an interest in a company or a property with which Oaktree, its funds, accounts or a portfolio company conducts or intends to conduct business.
- Soliciting charitable donations from outside service providers to your department or that your department is considering engaging.

While an activity may pose a conflict, it does not necessarily mean that you will be prohibited from engaging in the activity. The Legal and Compliance departments will evaluate the potential conflict, advise on the appropriate course of action and implement any necessary compliance controls to prevent a violation of applicable laws, regulations, contractual obligations and/or Oaktree policies. The examples provided above do not constitute an exhaustive list of potential conflicts that you may encounter since conflicts can arise in a myriad of situations. For this reason, if you are uncertain as to whether a real or apparent conflict exists in any particular situation between your

interests or the interests of Oaktree and those of its clients, you should consult with Oaktree's Chief Compliance Officer or an Approving Officer immediately. Honesty at all times and in all things is an essential part of your responsibility to Oaktree. A lack of integrity with Oaktree or with its clients will not be tolerated.

II. DEFINITIONS

As referenced throughout this Code, **"Access Persons"** include all Oaktree employees, except certain persons specified by Oaktree's Chief Compliance Officer who (i) do not devote substantially all working time to the activities of Oaktree and (ii) do not have access to information about the day-to-day investment activities of Oaktree. Every employee should consider himself or herself an Access Person unless otherwise specifically exempted pursuant to Article V of this Code by Oaktree's Chief Compliance Officer.

The term **"Related Person"** of an Access Person for purposes of this Code includes the following:

- A husband, wife, domestic partner or minor child of the Access Person;
- A relative sharing the same household as the Access Person;
- Any person who is significantly dependent on the Access Person for financial support; or
- Anyone else if the Access Person:
- (i) obtains benefits substantially equivalent to ownership of securities;
- (ii) can obtain ownership of securities immediately or within 60 days; or
- (iii) can vote or dispose of securities.

The term **"Approving Officer"** means an officer of Oaktree named on the separate "List of Approving Officers and Chief Compliance Officer". The List of Approving Officers and Chief Compliance Officer is maintained on Oaktree Central.

The term **"Confidential Information"** means any information concerning the employees, organization, business or finances of Oaktree or any third party (including any client, investor, partner, portfolio company, customer, vendor or other person) with which Oaktree is engaged or conducts business, including business strategies, operating plans, acquisition strategies (including the identities of, and any other information concerning, possible acquisition candidates), financial information, valuations, analyses, investment performance, market analysis, acquisition terms and conditions, personnel, compensation and ownership information, know-how, customer lists and relationships, the identity of any client, investor, partner, portfolio company, customer vendor or any other third party, and supplier lists and relationships, as well as all other secret, confidential or proprietary information belonging to Oaktree. Information generally known to the public, other than as a result of improper disclosure by an Oaktree employee, does not constitute Confidential Information.

The term **"Intellectual Property"** means (a) any and all investment or trading records, agreements or data; (b) any and all financial and other analytic models, records, data, methodologies or software; (c) any and all investment advisory contracts, fee schedules and investment performance data; (d) any and all investment agreements, limited partnership agreements, subscription agreements, private placement memorandums and other offering documents and materials; (e) any and all client, investor or vendor lists, records or contact data; (f) any and all other documents, records, materials, data, trade secrets and other incidents of any business carried on by Oaktree or learned, created, developed or carried on by any employee of Oaktree (in whatever form, including print, computer file, diskette or otherwise); and (g) all trade names, services marks and logos under which Oaktree does business, and any combinations or variations thereof and all related logos.

III. GENERAL POLICY REQUIREMENTS

CONFIDENTIALITY

The provision of services to Oaktree by employees creates a relationship of confidence and trust. Oaktree employees will come into possession of, or otherwise have access to, Confidential Information which has commercial value to Oaktree's business, including information created, discovered or developed by employees. All such Confidential Information is to be treated as highly confidential and is not to be disclosed or discussed with anyone except as required by law or as required in the performance of an employee's duties to Oaktree, and is not to be used for the benefit of any employee or to the detriment of Oaktree, in each case unless expressly permitted by Oaktree's General Counsel. Employees may not take, remove or retain upon ceasing to be an employee for any reason any document, paper, electronic file or other storage medium containing or relating to any Confidential Information, any Intellectual Property or any physical property of Oaktree. All Intellectual Property of Oaktree is the exclusive property of Oaktree and is intended for Oaktree's sole use.

Employees will generally be subject to one or more agreements addressing the use of confidential Oaktree information and intellectual property in connection with their provision of services to Oaktree. Such agreements may contain more restrictive or detailed obligations than those set forth in this Code. Nothing in this Code is intended to limit any employee's obligations, or Oaktree's rights, under any such agreement.

COMPLIANCE WITH LAWS AND REGULATIONS

All employees are expected to be familiar and comply with the laws and regulations applicable to their day-to-day responsibilities, including the relevant securities laws and regulations applicable to their activities. In some cases, this may involve the securities laws and regulations of multiple jurisdictions. If you have any questions about any such law or regulation, you should consult Oaktree's Chief Compliance Officer or an Approving Officer. If you become aware of any violations of this Code, you should report them, in accordance with local law requirements. See Article V of this Code for further discussion.

business opportunities that rightfully belong to oaktree

Employees must not take for their own advantage an opportunity that rightfully belongs to Oaktree or its clients. Whenever Oaktree has been actively soliciting a business opportunity, or the opportunity has been offered to Oaktree or Oaktree-managed funds or accounts, or Oaktree facilities or personnel have been used in pursuing the opportunity, that opportunity rightfully belongs to Oaktree and not to employees who may be in a position to divert the opportunity for their own benefit.

Examples of improperly taking advantage of a corporate opportunity include:

- Selling information to which an employee has access because of the employee's position.
- Receiving a commission or fee on a transaction which would otherwise accrue to Oaktree or its clients.
- Diverting business from Oaktree.

personal dealings with oaktree business contacts

Employees are generally prohibited from leveraging relationships with Oaktree clients, vendors and other business contacts ("Oaktree Contacts") gained during the course of their employment for personal purposes. Personal purposes include, but are not limited to the solicitation of political contributions and charitable donations. You should reference the Political Activity policy and the section of this Code on solicitation of charitable contributions in for specific obligations in these two areas. In certain limited situations, employees may be permitted to conduct such activities with Oaktree Contacts, subject to the prior approval of the employee's Department Head, the Chief Compliance Officer or an Approving Officer and, in certain circumstances, the Chief Executive Officer.

soliciting charitable donations

While employees are generally prohibited from leveraging relationships with Oaktree Contacts for personal purposes, you may solicit charitable donations from Oaktree Contacts, subject to the following conditions:

- Before soliciting any donations from Oaktree Contacts, all Oaktree employees must first obtain approval from your Department Head and the Chief Compliance Officer or an Approving Officer. Pre-approval is required even if a personal relationship exists with an Oaktree Contact.
- Soliciting a charitable donation from someone in exchange for business, a favor, preferential treatment and/or

similar commitments or guarantees of reciprocity are strictly prohibited.

- Neither the Oaktree employee soliciting the donation nor the employee's immediate family members should personally benefit from the resulting donation.
- Oaktree employees who are directly or indirectly involved in contract negotiations are prohibited from soliciting charitable donations from Oaktree Contacts actively involved in a current negotiation or RFP process.

Pre-approval requests to solicit donations from Oaktree Contacts should be initiated by contacting your Department Head and the Compliance department. Each request will be evaluated for potential conflicts, regulatory risk and/or reputational risk that the request may pose to the firm, with full consideration of our fiduciary responsibility to Oaktree's clients. In certain circumstances, Compliance will seek approval from the Global Head of Marketing (or his or her designee) as well as the Chief Executive Officer. The decision to approve or deny any request for pre-approval to solicit charitable donations will remain in the sole discretion of the relevant Department Head, the Chief Compliance Officer and/or the relevant Approving Officer.

giving advice to clients

No Oaktree employee may provide legal advice to Oaktree's clients. You should avoid statements that might be interpreted as legal advice and refer questions in this area to Oaktree's Legal department. No Oaktree employee may give clients advice on tax matters, the preparation of tax returns or investment decisions, except as may be appropriate in the performance of an official fiduciary or advisory responsibility or as otherwise required in the ordinary course of your duties.

IV. OTHER EMPLOYEE CONDUCT

personal financial responsibility

It is important that employees properly manage their personal finances. Imprudent personal financial management may affect job performance and lead to more serious consequences for employees in positions of trust. In particular, you are not permitted to borrow from clients, or from providers of goods or services with whom Oaktree deals, except those who engage in lending in the usual course of their business and then only on terms offered to others in similar circumstances, without special treatment.

corporate property or services

Employees are not permitted to act as principal for either themselves or their immediate families in the supply of goods, properties, or services to Oaktree, its funds or portfolio companies unless approved by Oaktree's General Counsel or Chief Financial Officer. Purchase or acceptance of corporate property or use of the services of other employees for personal purposes is also prohibited. This includes the use of in-house counsel for personal legal advice absent approval from the Oaktree's General Counsel for personal legal advice at the expense of Oaktree.

requirements for licensed representatives

If you are a licensed representative of any Oaktree entity/affiliate you may be subject to additional policies and procedures.

use of oaktree-sponsored communication mediums and stationery

Employees should use their Oaktree email and other Oaktree-sponsored mediums (e.g., Bloomberg e-mail and instant messaging, SMS texting and Microsoft Lync instant messaging) (collectively, "Oaktree communication resources") primarily for conducting Oaktree business. While occasional use of Oaktree email for personal communications is permissible, employees must seek pre-approval prior to using Oaktree communication resources to conduct personal outside business activities including those involving political, civic and charitable solicitations as such communications may incorrectly imply Oaktree's sponsorship or endorsement of such activities. Questions concerning Oaktree communication resources and requests to seek pre-approval should be directed to Compliance at <u>CodeofEthics@oaktreecapital.com</u>. Use of Oaktree communication resources must also comply with Oaktree's *Computer Acceptable Use Policy*. All communications made via Oaktree communication resources are the property of Oaktree.

social media policy

The purpose of the Oaktree Social Media Policy, which is part of Oaktree's Computer Acceptable Use Policy, is to establish prudent and acceptable practices regarding the use of social media sites and to educate individuals who use

social media sites of the responsibilities associated with such use. Oaktree recognizes that employees may wish to post content on the Internet via various social media sites, blogs and tools such as Facebook, Instagram, Twitter, LinkedIn, etc. (collectively referred to as "social media sites"). However, because Oaktree is subject to the rules and regulations of the securities industry, certain postings may be considered to be "investment advice," "correspondence" or "advertising." Additionally, postings may reflect poorly on the employee, and, by implication, may negatively impact Oaktree's reputation. In order to address the potential risks inherent in using social media sites, Oaktree has established certain social media use requirements to which all employees must adhere.

V. EXEMPTIVE RELIEF

Oaktree's Chief Compliance Officer or an Approving Officer will review and consider any proper request of an Access Person for relief or exemption from any restriction, limitation or procedure contained in this Code which is claimed to cause a hardship for such Access Person or which may involve an unforeseen or involuntary situation where no abuse is involved. Exemptions of any nature may be given on a specific basis or a class basis, as such officers determine. Exemptions from Access Person status may also be granted to any person or class of persons such officers determine do not warrant such status. Any Access Person's request for relief should be in writing and should state the basis for the request. Any such approval shall be appropriately documented and maintained by Oaktree's Compliance department.

VI. ANNUAL COMPLIANCE CERTIFICATION AND PERIODIC REPORTING

periodic compliance reporting and training

As an Access Person, you are required to complete all assigned Compliance certifications, disclosures and mandatory training and to do so in a timely manner. Failure to complete such items by the prescribed deadlines may constitute a violation of the Code, as applicable.

annual compliance certification

Access Persons will be required to certify annually, via My Compliance Center, that (i) they have received, read and understand the terms of this Code and any amendments thereto and that they recognize the responsibilities and obligations incurred by being subject to this Code and (ii) they are in compliance with the requirements of this Code.

VII. REPORTING OF VIOLATIONS AND SANCTIONS

Any violation of the Code should be promptly reported to Oaktree's Chief Compliance Officer or an Approving Officer, in accordance with local law requirements. Such reports will be promptly investigated. No retaliation will be permitted against any Oaktree employee who makes a report in good faith, regardless of whom the report concerns or the outcome of the resulting investigation or inquiry. An employee who is found to have engaged in retaliation against another employee for making a report will be subject to disciplinary measures that may include termination of employment.

All employees are encouraged to seek advice from Oaktree's Chief Compliance Officer or an Approving Officer with respect to any action or transaction which may violate the Code and should refrain from any action or transaction which might lead to the appearance of a violation.

Upon the reporting or discovery of a violation of this Code, Oaktree's Chief Compliance Officer or an Approving Officer, in consultation with other Oaktree officers as deemed necessary, may impose such sanctions as he or she deems appropriate. Generally, the first violation of the Code will result in a written warning. Additional violations may, if circumstances warrant, result in escalation to the offending employee's manager and the Chief Compliance Officer, a personal trading suspension, a fine, or additional training regarding the policies and procedures violated. The process of issuing violations and sanctions noted above is a general guideline. In any particular case, a violation may warrant more severe sanctions, including without limitation, a reversal of any improper transaction, more punitive monetary penalties, demotion and suspension or termination of employment and forfeiture of benefits. Any and all sanctions to be imposed will be determined at the sole discretion of Oaktree's Chief Compliance Officer or an Approving Officer.

PERSONAL INVESTMENT TRANSACTIONS POLICY

I. INTRODUCTION

These personal trading policies and procedures have been adopted pursuant to the Investment Company Act of 1940, as amended, and the Investment Advisers Act of 1940, as amended, (the "Personal Investment Transactions Policy" or "Policy") apply to all employees (including interns and temporary employees with assignments of 90 days or more), principals, partners, officers, and certain other individuals as designated by an Approving Officer (referred to herein collectively as "employees", each an "employee") of Oaktree Capital Management, L.P. and its subsidiaries and affiliates, but excluding any entity (other than sub-funds and special purpose entities) in which any fund or separate account managed by Oaktree Capital Management, L.P. or its affiliates has made, directly or indirectly, an investment (including any joint ventures) (collectively, "Oaktree"). Oaktree's Chief Compliance Officer has been designated as the individual with responsibility to explain and implement this Personal Investment Transactions Policy for Oaktree and all its employees and to provide to all such persons this Policy and any amendments thereto. Receipt of this Policy satisfies Oaktree's obligation to notify all Access Persons (as defined below) of their reporting obligations.

standards of conduct

As an employee, you should conduct yourself in all circumstances in accordance with the following

guiding principles when conducting personal investment transactions:

- You must at all times place the interest of our clients before your own interests.
- You must pay strict attention to potential conflicts of interest, avoiding them if possible and disclosing them and dealing with them appropriately when the conflict is unavoidable or inherent in our business.
- All of your personal investment transactions, and those of your Related Persons (as defined in Article II below), must be conducted in a manner consistent with this Policy so as to avoid any actual or potential conflict of interest or any abuse of your position of trust and responsibility.
- You must adhere to the fundamental standard that investment advisory personnel should not take inappropriate advantage of their positions for their personal benefit.
- You must not take any action or employ any action to defraud any Oaktree client.
- You must not mislead or deceive Oaktree clients.
- You must not engage in any manipulative practice with respect to Oaktree clients.

If you are uncertain as to whether a real or apparent conflict exists in any particular situation between your interests or the interests of Oaktree and those of its clients, you should consult with the Chief Compliance Officer or an Approving Officer immediately.

compliance with laws and regulations

Laws, including the insider trading laws described in Oaktree's Code of Ethics, and ethical standards impose duties on Oaktree and its employees to avoid conflicts of interest between their personal transactions and the investment transactions Oaktree makes on behalf of clients. This policy governs your personal investments in Securities, as defined below, as well as those of your Related Persons.

If you (i) act as executor, trustee, guardian, conservator, general partner or other fiduciary, or act in any capacity that has fiduciary or money management responsibilities or obligations which involve selecting, recommending or approving investments in Securities and (ii) have sole or overriding control or authority with respect to such decisions (i.e., you act as the executor of an estate for which you make investment decisions, have trading authority over a family member's account), then any Securities transactions made in such capacity will be subject to the trading restrictions set forth herein. You should review the restrictions on your ability to act as a fiduciary outside of your employment with Oaktree, which are set forth under "Outside Activities — Fiduciary Appointments" within Oaktree's Code of Ethics.

Any violation of this Policy should be promptly reported to the Chief Compliance Officer or an Approving Officer, as listed on Attachment A to Oaktree's Code of Ethics, in accordance with local law requirements. Any such reports will be treated confidentially and investigated promptly. Upon the reporting or discovery of a violation of this Policy, Oaktree's Chief Compliance Officer or an Approving Officer, in consultation with other Oaktree officers as deemed necessary, may impose such sanctions as he or she deems appropriate and as outlined within Oaktree's Code of Ethics.

II. DEFINITIONS

"Access Persons" include all Oaktree employees, except certain persons specified by the Chief Compliance Officer who (i) do not devote substantially all working time to the activities of Oaktree, and (ii) do not have access to information about the day-to-day investment activities of Oaktree. Every employee should consider himself or herself an Access Person, unless otherwise specifically exempted pursuant to Article IV of this Policy by the Chief Compliance Officer or an Approving Officer.

"Basket Instrument" includes exchange traded funds, exchange traded notes, closed end funds, unit

investment trusts, futures and options on such instruments, and derivative instruments that track or link to an index or basket of Securities.

"Beneficial Ownership" of a Security, means that an Access Person or any Related Person directly or indirectly, through any contract, arrangement, understanding, relationship or otherwise, has or shares a direct or indirect pecuniary interest in a Security, even though title is in another name (i.e., has opportunity, directly or indirectly, to profit or share in any profit derived from a transaction in such Security).

"Contract for Difference" is a tradable instrument common in UK and European markets that mirrors the movements of its underlying asset. It allows for profits or losses to be realized when the underlying asset moves in relation to the position taken, but the underlying asset is never owned.

"Designated Broker" is an Oaktree-approved brokerage firm for brokerage accounts of Access Persons and their Related Persons. A list of Designated Brokers is maintained on Oaktree Central.

"Holding Periods" are restrictions on how often you may trade a Security. The Last In, First Out (LIFO) method is used and is applied at the security level across all accounts. When calculating the Holding Period, the trade date does not count as day 1, and you must hold your position for a minimum of 30 calendar days without any opposing activity.

The term "**Investment Professional**", for purposes of this Policy, includes Access Persons who are portfolio managers, investment analysts and securities traders.

"**G7 Governments**" include the United States, United Kingdom, France, Germany, Italy, Japan and Canada.

"**Public Oaktree Funds**" means publically traded funds for which Oaktree acts as investment manager or sub-adviser. A list of Public Oaktree Funds is maintained on Oaktree Central.

The term "Related Person" of an Access Person includes the following:

- A husband, wife, domestic partner or minor child of the Access Person;
- A relative sharing the same household as the Access Person;
- Any other person who is significantly dependent on the Access Person for financial support;
- Anyone else if the Access Person:
 - (i) obtains benefits substantially equivalent to ownership of the Securities;
 - (ii) can obtain ownership of the Securities immediately or within 60 days; or
 - (iii) can vote or dispose of the Securities.

"Securities" (or each individually a "Security") includes any interest or instrument commonly known as a security, including stocks, bonds, notes, options, warrants, financial commodities, futures, other derivative products, and interests in privately placed offerings, limited partnerships or other entities.

"Spread Betting" is a type of speculative investing that involves gambling

on the price movement of a Security, index, currency, or commodity among others. A bid and offer price (also called the spread) is quoted and investors bet whether the price of the reference asset/reference rate will be lower than the bid or higher than the offer. The investor does not own the reference asset/reference rate, they speculate on the price movement.

The **"Three Prong Test"** means (i) Shareholders have the right to redeem on demand; (ii) Net asset value ("NAV") is calculated on a daily basis in a manner consistent with the principles of section 2(a)(41)of the Investment Company Act of 1940; and (iii) Shares are issued and redeemed at NAV and this NAV is calculated on a forward pricing basis (i.e., based upon the next NAV of the fund, not the previous or current NAV of the fund).

"UCITS" stands for Undertakings for Collective Investments in Transferable Securities.

III. TRADING POLICIES AND RESTRICTIONS

general principles regarding securities transactions of access persons and their related persons

As mentioned in the Introduction section of this Policy, Access Persons and their Related Persons must conduct their personal transactions in a manner so as to avoid any actual or potential conflict of interest or any abuse of their position of trust and responsibility. The below outlined personal investment transaction policies are designed to reduce the possibilities for such conflicts and/or appearances of impropriety, while at the same time preserve reasonable flexibility and privacy. Note that your personal trading activity may be shared with your manager or otherwise with Oaktree management

designated broker requirement

All Access Persons and their Related Persons must maintain their brokerage accounts with a Designated Broker, unless an exception has been granted by Oaktree's Chief Compliance Officer or an Approving Officer. All new Access Persons or Related Persons will have specific timeframes during which to close or transfer their brokerage accounts to a Designated Broker.

preclearance procedures

Each Access Person must obtain, for himself or herself and on behalf of his or her Related Persons, preclearance for any personal investment transaction in a Security that requires preclearance if such Access Person or his or her Related Persons has, or as a result of the transaction acquires, any direct or indirect Beneficial Ownership in the Security.

Unless otherwise indicated in this Policy, you must obtain preclearance for all Securities transactions, including the writing of certain options to purchase or sell a Security, by completing and submitting a request for preclearance within Oaktree's automated personal trading system. You **must wait until you receive preclearance through the system or directly from the Chief Compliance Officer or an Approving Officer before entering your trade either online or with your broker.** You will be required to make certain certifications each time you request pre-approval to trade a Security, including that you have no knowledge that would cause the trade to violate the general trading principles set forth above.

In most instances, your request for preclearance will be processed on the day it is received by the Compliance department. Preclearance for transactions in publicly traded Securities, if granted, **will be valid only for the business day on which you receive it, plus the following business day.** This means that the approval will be valid for a maximum of two business days. Approval for transactions in private placements, if granted, will be valid for two business days or until the closing of the transaction, whichever is later. In either case, if the transaction is not completed within the approval window, you must obtain a new preclearance, including one for any portion of the personal investment transaction that is not completed within the approval window.

Post-approval of a transaction requiring preclearance is <u>not permitted</u> under this Policy. Completing a personal trade before receiving approval or after the approval window expires constitutes a violation of this Policy. See the Introduction section of this Policy and Article IX "Reporting of Violations and Sanctions" in Oaktree's Code of Ethics for further discussion regarding the types of sanctions that may be imposed as a result of violations of this Policy.

<u>You should be aware that the Compliance department has the right to</u> <u>withdraw previously approved personal investment transaction</u> <u>requests if information is received or events occur subsequent to the</u> <u>approval that would cause the approved transaction to then present a</u> <u>conflict.</u>

trading restrictions

In addition to the more general principals discussed above, the additional restrictions on personal investment transactions detailed below must be

tollowed. <u>Violation of these prohibitions may require reversal of the</u> <u>transaction, with any resulting profits being subject to disgorgement at the</u> <u>discretion of the Chief Compliance Officer or an Approving Officer.</u>

For the avoidance of doubt, neither the Chief Compliance Officer nor any Approving Officer is authorized to grant preclearance for his or her personal investment transaction requests, including the requests of his or her Related Persons.

No Access Person or his or her Related Persons may:

- Acquire any Security in an initial public offering or in a public offering of a new issue brought to the market. Securities fully exempt from the Personal Investment Transactions Policies, as listed below, are not subject to this restriction.
- Purchase or sell, directly or indirectly, any Security of an issuer that is on the firm-wide restricted securities list or the subject of an information wall under which such Access Person is restricted, unless such transaction is subject to an exemption and is pre-approved by the Chief Compliance Officer or an Approving Officer.

- Enter into a short sale transaction or any transaction that has the same economic effect (e.g. short common stock, purchase a put option or sell a naked call option) on any Security of an issuer for which a position is held long in an Oaktree client account.
- Purchase and sell, or sell and purchase, the same Security within 30 calendar days. <u>The 30 calendar day Holding Period applies to all</u> <u>Security types that require preclearance prior to executing a trade</u> <u>and certain other Securities as detailed below.</u> This means, for example, that you may not: i) buy and then sell the same Security within 30 calendar days or sell and then buy the same Security within 30 calendar days; and ii) enter into a short sale transaction and then place a buy-to-cover trade for the same Security within 30 calendar days. In addition, any options purchased or sold must have an expiration date which is at least 30 calendar days from the date purchased or sold. Exceptions to this prohibition may be granted on a case-by-case basis in writing for hardship or communicated more broadly by the Chief Compliance Officer or an Approving Officer in the event of a significant market disruption or downturn.</u>
- Purchase Securities offered in a private placement (other than those offered by Oaktree) except with the prior approval of the Chief Compliance Officer or an Approving Officer. In considering approval, the Chief Compliance Officer or an Approving Officer will take into consideration, among other factors, whether the investment opportunity the Access Person has been offered should be reserved for the benefit of Oaktree's clients. If an Access Person or his or her department wants to purchase on behalf of Oaktree's client the Security of an issuer or its affiliate where the Access Person has a beneficial interest in the Securities of that issuer through a private placement, the Access Person must first disclose his or her interest to the Chief Compliance Officer or an Approving Officer. In such event, the Chief Compliance Officer or an Approving Officer will independently review the proposed investment decision. Written records of any such circumstances must be sent to the Chief Compliance Officer.
- Participate in Spread Betting on Securities, indices, interest rates, currencies or commodities.
- Purchase, sell or sell short Contract for Differences.

No Investment Professional or his or her Related Persons may:

- Purchase, sell or sell short any Security that is subject to disclosure requirements for a period of <u>five (5) business days before or five (5)</u>
 <u>business days after</u> any related Security is traded on behalf of any Oaktree client account for which such Investment Professional's department is involved in the investment decision-making process. <u>If you wish to trade a Security of an issuer that is followed by your department, in addition to Chief Compliance Officer or an Approving Officer approval, you must obtain approval from your department head.
 </u>
- Profit from the purchase and sale, or sale and purchase, of the
 same Security within 60 calendar days
 if the Investment Professional
 provides investment advice to open-end investment companies
 registered under the Investment Company Act of 1940, as amended
 (i.e., open-end mutual funds). The Securities subject to this prohibition
 are those Securities and related Securities owned or that might
 reasonably be considered as potential or eligible investments by such
 mutual fund (including underlying equity Securities). The foregoing
 also applies to short sale transactions.

IV. SECURITIES OR TRANSACTIONS NOT SUBJECT TO

CERTAIN TRADING POLICIES AND REPORTING

All personal investment transactions in Securities, even Exempt Securities, as defined below, are subject to Oaktree's policy on insider trading contained in Oaktree's Code of Ethics. In addition, all transactions and positions of Securities subject to disclosure requirements must be included on the reporting forms described under Article V "Reporting of Transactions, Holdings and Accounts" below.

not subject to personal investment transactions policies

The following Securities and any associated transactions are **exempt from the preclearance, Holding Period and disclosure requirements of this Policy** ("**Exempt Securities**"):

- (a) Direct debt obligations of the U.S. Government (i.e., treasury securities);
- (b) Bank certificates of deposit;
- (c) Bankers' acceptances;
- (d) Commercial paper;
- (e) High-quality, short-term debt obligations, including repurchase agreements;
- (f) Shares issued by money market funds;
- (g) Shares issued by open-end mutual funds, except Public Oaktree Funds;
- (h) Shares or units issued by a UCITS fund, except i) those UCITS funds which are Basket Instruments; or ii) those UCITS funds which are Public Oaktree Funds;
- (i) Shares issued by open-end investment companies which are not registered under the Investment Company Act of 1940, as amended, or designated as UCITS funds and meet the Three Prong Test requirements;
- (j) Shares issued by unit investment trusts that are invested exclusively in open-end mutual funds, except Public Oaktree Funds;
- (k) Limited partnership interests in Oaktree-sponsored limited partnerships (not reportable given that Oaktree maintains investor lists and transaction records for such investments); and
- (l) Securities transactions done through a managed account or blind trust over which there is no direct or indirect influence or control, as long as an Oaktree managed account agreement is in place.

subject only to disclosure requirements

The following Securities, including derivatives thereof, and any associated transactions are **exempt from the preclearance and Holding Period rules, but not the disclosure requirements** as the likelihood of a conflict of interest with any of Oaktree's investment activities is considered low:

- (a) U.S. municipal bonds excluding bonds issued by U.S. territories (i.e., the commonwealth of Puerto Rico, American Samoa, Guam, the Northern Mariana Islands, and the U.S. virgin Islands);
- (b)U.S. government agency debt obligations (i.e., FNMA, FHLMC, and GNMA);
- (c) Debt obligations (i.e., sovereign state and provincial (municipal) debt) issued by G7 governments, excluding those issued by the U.S. government;
- (d) Security purchases in non-U.S. government savings bonds;
- (e) Auction-rate money market instruments;
- (f) Shares issued by open-end investment companies which are not registered under the Investment Company Act of 1940, as amended (i.e., non-U.S. open-end fund), are not designated as a UCITS fund, and do not meet the Three Prong Test;
- (g) Futures, options and other derivative instruments on currency (e.g., foreign exchange (FX) derivatives);
- (h) Futures, options and other derivative instruments on non-financial commodities (e.g., pork belly contracts);
- (i) Interest rate swaps;
- Non-volitionary transactions (i.e., assignment of an option position or exercise of an option at expiration, tender offers when participation is mandatory);
- (k) Securities purchased through the reinvestment of dividends in an

automatic dividend reinvestment plan (but not through the investment of additional amounts under such plans); and

(l) Security purchases effected pursuant to an automatic investment plan (i.e., direct purchase plans).

subject only to holdings period and disclosure requirements

The following Securities, including derivatives thereof, and any associated transactions are **exempt from the preclearance procedures but not the holdings period rules or disclosure requirements**.

(a) Basket Instruments;

- (b) Security purchases effected upon the exercise of rights issued by the issuer pro rata to all holders of a class of its Securities;
- (c) Shares issued by Public Oaktree Funds;
- (d) Shares or units issued by UCITS funds which are Public Oaktree Funds; and
- (e) Shares issued by unit investment trusts that are invested exclusively in shares issued by Public Oaktree Funds.

subject to pre-approval, disclosure and holding period requirements

All other Securities, including derivatives thereof, and any associated transactions not otherwise mentioned above are subject to all the Personal Investment Transactions Policies, including preclearance, Holding Period and disclosure requirements. The types and structures of investment savings plans or schemes (e.g. corporate pension and retirement plans and schemes, educational savings plans, governmental retirement plans; collectively referred to herein as "investment savings plan") available to Access Persons and their Related Persons will vary by jurisdiction. In order to determine the requirements under this Policy, you must first consider whether you or your Related Persons have control or discretion over the investments held by the investment savings plan. If there is no control or discretion, then the investment savings plan is not subject to disclosure. If there is control or discretion regarding the selection of the investments and the available investment options include Security types other than those defined below as Exempt Securities (e.g. common stock, closed-end funds or exchange traded funds) then the preclearance, trading and disclosure requirements apply.

V. REPORTING OF TRANSACTIONS, HOLDINGS AND

ACCOUNTS

Every Access Person must complete initial, quarterly and annual disclosures and certifications even if such Access Person and their Related Persons <u>have no reportable accounts, holdings or transactions in Securities</u> <u>during the period covered by the certification</u>. You are charged with the responsibility for making sure your disclosures and certifications are accurate and timely. Any effort by the Compliance department to facilitate this process does not change or alter this responsibility.

There is no need to include transactions and holdings in an account over which the Access Person or his or her Related Person has no direct or indirect influence or control (e.g., those done through a managed account or blind trust), as long as an Oaktree managed account agreement has been completed and is on file with, and duplicate statements are being received by, the Compliance department.

initial reports

All Access Persons must complete an Initial Holdings Report within 10 calendar days of the commencement of employment or engagement. The Initial Holdings Report must include details of all Securities positions subject to the disclosure requirements of this Policy held by the Access Person or Related Persons and must be based on information that is current as of a date not more than 45 days prior to the date such person became an Access Person. See Exhibit A for the Initial Holdings Report which must be completed and submitted to the Human Resources department as part of the onboarding process.

In addition, all Access Persons must complete the Initial List of Personal Brokerage Accounts form. You must ensure that all brokerage accounts for yourself and those of your Related Persons are included on the form, including any managed account or blind trust. See Exhibit B for the Initial List of Personal Brokerage Accounts form which must be completed and submitted to the Human Resources department as part of the onboarding process.

quarterly reports

All Access Persons must complete quarterly Accounts and Transactions Only certifications by the 30th day of January, April, July and October through Oaktree's automated personal trading system. In each quarterly certification, the Access Person must report <u>all</u> personal investment transactions, including those of their Related Persons. This includes all transactions during the quarter, other than those that are not subject to the disclosure requirements and Securities purchased through automatic dividend reinvestment plans as these transactions and resulting positions are reconciled annually as part of the annual Accounts, Holdings and Transactions certification process.

In addition to the personal investment transaction reporting component of the certification, every Access Person must report all personal brokerage accounts, including those of their Related Persons. If the information contained in the form is not accurate, it is the Access Person's responsibility to notify the Compliance department by adding relevant brokerage account information within the automated personal trading system. If an account has been closed, the Access Person must contact the Compliance department who will, after obtaining appropriate supporting documentation, reflect the account as closed within the automated personal trading system.

annual reports

All Access Persons must also complete an annual Accounts, Holdings and Transactions certification due by the 30th day of January using Oaktree's automated personal trading system. In addition to the information included under the quarterly certification discussed above, this annual certification must include **all** Securities positions subject to the disclosure requirements held in your brokerage accounts, the brokerage accounts of your Related Persons or elsewhere (e.g., physical Securities, private placements, and partnership interests) and such information must be based on such positions

no later than 45 days preceding the filing date of the report.

broker statements and trade confirmations

All Access Persons and their Related Persons, are required to adhere to the Designated Broker requirements detailed in Article III of this Policy.

Initially you must provide information regarding all of your brokerage accounts (including those of your Related Persons) via the Initial List of Personal Brokerage Accounts. The submission of subsequent changes to brokerage account information should be conducted via Oaktree's automated personal trading system as described above.

If an exception to the Designated Broker requirements is granted by the Chief Compliance Officer or an Approving Officer, Oaktree's Compliance department is required to receive, on a timely basis, duplicate copies of trade confirmations and, at least quarterly, if compliant with local regulations and laws, broker account statements stating the name in which the account(s) is held and the account number(s).

The Compliance department will request that brokerage firms add Oaktree as an interested party to all accounts such that brokerage account statements (or relevant data) and trade confirmations are sent to Oaktree's Compliance department.

reviewing of transactions

Oaktree's Compliance department is charged with the responsibility of reviewing requests for preclearance to trade in Securities and for performing reconciliations between such approvals and the broker confirmations and statements. No Access Person, who is also a member of the Compliance department, shall be responsible for reviewing and reconciling his or her own personal trading activity.

VI. EXEMPTIVE RELIEF

The Chief Compliance Officer and the Approving Officers will review and consider any proper request of an Access Person for relief or exemption from any restriction, limitation or procedure contained in this Policy which is claimed to cause a hardship for such Access Person or Related Person or which may involve an unforeseen or involuntary situation where no abuse is involved. Exemptions of any nature may be given on a specific basis or a class basis, as such officers determine. Exemptions from Access Person status may also be granted to any person or class of persons such officers determine do not warrant such status. Under appropriate circumstances, the Chief Compliance Officer or any of the Approving Officers may authorize a personal transaction involving a

Security subject to actual or prospective purchase or sale for Oaktree's clients, where the personal transaction would be very unlikely to affect the market for such Security, where the Oaktree employee is not in possession of MNPI, or for other reasons sufficient to satisfy such officers that the transaction does not represent a conflict of interest, involve the misuse of inside information or convey the appearance of impropriety. Any Access Person's request for relief should be in writing and should state the basis for his or her request. The Chief Compliance Officer or any of the Approving Officers may meet, as deemed necessary, to discuss any such written request. Any such approval shall be appropriately documented and maintained by Oaktree's Compliance department.

VII. ANNUAL COMPLIANCE CERTIFICATION AND PERIODIC REPORTING

As part of the annual certification of compliance with Oaktree's Code of Ethics, Access Persons will be required to certify that (i) they have received, have read and understand the terms of this Policy and any amendments thereto and that they recognize the responsibilities and obligations incurred by their being subject to this Policy, and (ii) they are in compliance with the requirements of this Policy.

periodic reporting

Oaktree shall provide a copy of this Policy to the board of directors/trustees of a U.S. registered investment company prior to being hired as an adviser. In addition, Oaktree must submit material changes to this Policy to the board and receive approval for such changes no later than six months after adopting the material change.

At least annually, the Chief Compliance Officer, on behalf of Oaktree, will furnish to the board of directors/trustees or to the chief compliance officer of any U.S. registered investment company to which Oaktree acts as adviser or sub-adviser, a written report that:

- (a) Describes any issues arising under the Policy since the last report to the board, including, but not limited to, information about material violations of the Policy and sanctions imposed in response to the material violations; and
- (b) Certifies that Oaktree has adopted procedures reasonably necessary to prevent Access Persons from violating the Policy.

INSIDER TRADING POLICY

I. INTRODUCTION

This Insider Trading Policy (referred to herein as the "Policy") applies to all employees (including interns and temporary employees with assignments of 90 days or more), senior executives, partners, officers, and certain other individuals as designated by an Approving Officer (referred to herein collectively as "employees", or individually as an "employee"). Certain individuals subject to this Policy may be independent contractors to Oaktree or employees of outside service providers; nothing herein is intended to affect the status of such individuals' relationship with Oaktree. As used in this Policy, "Oaktree" refers to Oaktree Capital Management, L.P. and its subsidiaries and affiliates, excluding any entity (other than sub-funds and special purpose entities) in which any fund or separate account managed by Oaktree Capital Management, L.P. or its affiliates has made, directly or indirectly, an investment.

GENERAL

The prohibition against insider trading in the United States stems from the general antifraud provisions of the U.S. Securities Exchange Act of 1934, as amended, and the U.S. Investment Advisers Act of 1940, as amended. The Insider Trading and Securities Fraud Enforcement Act of 1988 ("ITSFEA") amended both of those acts by adding specific provisions designed to detect and deter insider trading and to impose stiffer sanctions upon violators and persons who "control" violators, such as their employers. As such, registered investment advisers are required to establish, maintain and enforce written policies and procedures reasonably designed to prevent misuse of material non-public information ("MNPI") by their employees or associated persons. ITSFEA also imposes liability upon "controlling persons" (i.e., employers and individual supervisors) if the controlling person knew of or recklessly disregarded the fact that the "controlled person" (i.e., employee or associated person) was likely to engage in the misuse of MNPI and failed to take appropriate steps to prevent it.

In addition to regulations in the U.S. covering prohibitions against insider trading, there are also regulations in other jurisdictions in which Oaktree conducts business, including, without limit, the United Kingdom's Market Abuse Regime. Oaktree employees should be familiar with such local regulations and seek information from Oaktree's Chief Compliance Officer or an Approving Officer when any questions related to insider trading arise.

Oaktree employees occasionally come into possession of MNPI that (i) is entrusted to them by a company or by those in a confidential relationship with the company, in either case with the understanding that the information is material, not public and is to be held confidential, (ii) has been "misappropriated" from the company or another source, or (iii) in the case of information about tender offers, the information is material, not public and is given by a person who has taken one or more steps toward commencement of such an offer. Various laws, regulations and court decisions, as well as general ethical and moral standards, impose certain duties with respect to the use of MNPI. The violation of those duties could subject Oaktree and its employees involved to serious civil and criminal penalties and the resulting damage to reputation. For the purpose of this Policy, the reference to "company" includes partnerships, trusts or any entity which issues securities.

Moreover, within an organization or affiliated group of organizations, courts may attribute one employee's knowledge of MNPI to any other employee or group that later trade in the affected security, even if there had been no communication of actual knowledge. Thus, by buying or selling a particular security in the normal course of business, Oaktree employees who have no actual knowledge of MNPI could inadvertently subject Oaktree to liability.

The civil and criminal liabilities for misuse of MNPI can be substantial and can end your career. These penalties apply both to trading while in possession of such information and to "tipping" others who trade. The risks in this area can be significantly reduced through the conscientious use of a combination of trading restrictions and information barriers designed to confine MNPI to a given investment group or department (so-called "Information Walls"). One purpose of this Policy is to establish a workable procedure for applying these techniques in ways that offer significant protection to Oaktree and its employees, while providing flexibility to carry on investment management activities. Oaktree's Expert Network Policy, which is incorporated by reference within the Code of Ethics, serves a similar purpose in connection with employees' use of expert networks.

II. DEFINITIONS

As referenced throughout this Policy, "Access Persons" include all Oaktree employees, except certain persons specified by Oaktree's Chief Compliance Officer who (i) do not devote substantially all working time to the activities of

Oaktree and (ii) do not have access to information about the day-to-day investment activities of Oaktree. Every employee should consider himself or herself an Access Person unless otherwise specifically exempted pursuant to Article V of the Code of Ethics by Oaktree's Chief Compliance Officer.

The term "Related Person" of an Access Person for purposes of this Policy includes the following:

- A husband, wife, domestic partner or minor child of the Access Person;
- A relative sharing the same household as the Access Person;
- Any person who is significantly dependent on the Access Person for financial support; or
- Anyone else if the Access Person:
 (i) obtains benefits substantially equivalent to ownership of securities;
 (ii) can obtain ownership of securities immediately or within 60 days; or
 (iii) can vote or dispose of securities.

The term **"Approving Officer"** means an officer of Oaktree named on the separate "List of Approving Officers and Chief Compliance Officer". The List of Approving Officers and Chief Compliance Officer is maintained on Oaktree Central.

III. WHAT IS MATERIAL NON-PUBLIC INFORMATION?

Information is "material" when a reasonable investor would consider it important in deciding whether to buy, sell, hold or vote a security. Generally, this is information whose disclosure might reasonably be expected to have an impact on the price of a company's securities. Dividend changes, earnings results, changes in previously released earnings estimates, significant merger or acquisition proposals or agreements, major litigation, liquidity problems, and extraordinary management developments are only some examples of information that may be considered material under the circumstances. The prohibition on trading based on MNPI applies not only to the securities of the issuers to which MNPI is directly related but may also apply to other securities (for example, securities of companies in the same industry) that may reasonably be expected to be materially affected by a public disclosure of MNPI.

Information is generally considered "public" within a reasonable time after it has been disseminated broadly to investors in the marketplace. Tangible evidence of such dissemination is the best indication that the information is public. For example, information is public after it has become available to the general public through a public filing with the SEC (or some other governmental agency if the fact of such filing is generally disseminated), the Dow Jones "tape" or *The Wall Street Journal* or some other publication of general circulation.

IV. POLICY ON INSIDER TRADING

No Access Person or Related Person may buy or sell a security (or a related derivative) in a company, either for himself or herself or on behalf of others, while in possession of MNPI about a company, whether or not that company is owned by any funds or accounts managed by Oaktree. In addition, Access Persons may not disclose or otherwise communicate MNPI to others, with the exception of communications to Oaktree employees who have a business need to know the information.

V. MNPI PROCEDURES

<u>First Steps</u>. Before executing any trade for yourself or others, including clients of Oaktree, you must determine whether you have access to MNPI. If you believe you have received oral or written MNPI, you should discuss the situation immediately with Oaktree's Chief Compliance Officer or an Approving Officer. You should not discuss the information with anyone else within or outside of Oaktree. Oaktree's Chief Compliance Officer or an Approving Officer will, with the assistance of counsel as required, determine whether the information is of a nature requiring restrictions on use and dissemination.

<u>Handling of MNPI</u>. If a Legal department Approving Officer determines that there is a substantial likelihood that an Oaktree investment group or Oaktree employee has received or may receive MNPI regarding an issuer of publicly traded securities, Oaktree may conclude to either: (i) place the issuer on a firm-wide restricted securities list, which would bar any purchases or sales of the issuer's securities by any Oaktree investment group or employee (or Related Person of such employee), or (ii) in limited and selective cases, elect to maintain an information wall with regard to

the issuer, which would (a) place the issuer on a "Watch List" for monitoring of trading activity, (b) bar any purchases or sales of the issuer's securities by any Oaktree investment group or employee (including any Related Person of such employee) that receives the information, but allowing other investment groups not in possession of the information to trade in the issuer's securities, and (c) bar the dissemination of the information beyond certain identified persons responsible for managing the proposed investment in the issuer and impose appropriate safeguards against such dissemination. Where an employee who does not readily fit within an investment group receives such information, Oaktree's Chief Compliance Officer or an Approving Officer (subject to an analysis of the specific facts) will decide upon the appropriate restriction.

<u>Lifting Restrictions</u>. Once MNPI becomes public, or is judged to be no longer material, Oaktree's Chief Compliance Officer or an Approving Officer may lift the trading and information restrictions.

VI. PERIODIC REPORTING AND ANNUAL COMPLIANCE CERTIFICATION

periodic compliance certification

From time to time employees who are subject to an Information Wall are required to certify that they have read and understand the terms of the Information Wall and that they have complied with the Information Wall.

annual compliance certification

As part of the annual certification of compliance with Oaktree's Code of Ethics, Access Persons will be required to certify that (i) they have received, have read and understand the terms of this Policy and any amendments thereto and that they recognize the responsibilities and obligations incurred by their being subject to this Policy, and (ii) they are in compliance with the requirements of this Policy.

EXPERT NETWORK POLICY

I. BACKGROUND

The Expert Network Policy ("Policy") and the provisions contained herein, to the extent consistent with local laws and regulations, apply to all staff members subject to the Code of Ethics or Code of Conduct (collectively, the "Code").

"Expert Networks" are defined as entities that refer paid industry professionals ("Experts"), such as physicians, academics, industry professionals and scientists who have specialized knowledge of and experience in certain sectors, industries, products and fields, to third parties (such as investment and securities firms) for a fee to provide information, advice, analysis, market expertise or industry experience for use in the diligence process of a potential investment, formulating investment views or ongoing oversight of current investments. Expert Networks maintain a database of or conduct specialized searches for Experts relevant to a specific inquiry submitted by the client and then connect such selected Experts to the client. For the purposes of this Policy only, "client" refers to Oaktree Capital Management, L.P. and its affiliates, individually or collectively "Oaktree" and Oaktree staff.

It is generally permissible to solicit information and analysis from Experts through Expert Networks under specific conditions and parameters. However, there is a risk that an Expert may communicate material, non-public information ("MNPI"), as defined below, or other information they are obliged to keep confidential. This Policy is intended to assist Oaktree and its staff in the permissible use of Expert Networks in order to reduce the likelihood that Oaktree staff may, among other concerns, (i) receive, directly or indirectly, MNPI or other information from someone with a duty to keep such information confidential, (ii) receive MNPI misappropriated by someone in breach of a duty of trust or confidence, or (iii) trade while in possession of MNPI. This Policy supplements the Firm's "Policy Statement on Avoidance of Insider Trading" contained within Oaktree's Code and Section 6.4 of Oaktree's Compliance Manual.

Information is "material" when a reasonable investor would consider it important in deciding whether to buy, sell, hold or vote a security. Generally, this is information whose disclosure might reasonably be expected to have an impact on the price of a company's securities. Dividend changes, earnings results, changes in previously released earnings estimates, significant merger or acquisition proposals or agreements, major litigation, liquidity problems, and extraordinary management developments (e.g., senior executive replacements/departures) are only some examples of information that could be considered material under the circumstances. The prohibition on trading based on MNPI applies not only to the securities of the issuers to which MNPI is directly related but may also apply to other securities (for example, securities of companies in the same industry) that may reasonably be expected to be materially affected by a public disclosure of MNPI. For example, MNPI regarding Microsoft could make it improper to trade in Novell or IBM.

Information is generally considered "public" within a reasonable time after it has been disseminated broadly to investors in the marketplace. Tangible evidence of such dissemination is the best indication that the information is public. For example, information is public after it has become available to the general public through a public filing with the Securities and Exchange Commission (or some other governmental agency if the fact of such filing is generally disseminated), The Wall Street Journal or some other publication of general circulation.

II. EXPERT NETWORK CONSULTATIONS

Oaktree maintains ongoing relationships with pre-approved Expert Networks, a list of which can be found on <u>Oaktree Central</u>. All Consultations, as defined below, between Oaktree staff and an Expert must be conducted through an **approved Expert Network**. Free or limited trials with an unapproved Expert Network are strictly prohibited. Requests to engage a new Expert Network should be directed to the Head of Research and Market Data Services, who is responsible for informing the Compliance department. In addition, **all requests for Consultations must be submitted through Oaktree's <u>Expert</u> <u>Network Mart Request Form</u>, which can be found in the Research Center on Oaktree Central. All exceptions to this Policy should be submitted prior to the interaction with an Expert for review and pre-approval by an Approving Officer in the Compliance department.**

A "Consultation" is defined as any discussion between Oaktree staff and an Expert arranged by an approved Expert Network. Consultations are prohibited where there is likelihood that the information sought or likely to be disclosed (i) constitutes MNPI, (ii) would constitute a breach of a duty of confidentiality or (iii) otherwise would be provided improperly (e.g. provided in violation of an employment agreement, fiduciary duty or obligation, code of conduct, or confidentiality rule or agreement; through attendance at a closed Congressional hearing; in return for lavish gifts or entertainment; or through illegal means) (collectively, "Protected Information").

If an Oaktree staff member believes that an Expert may have disclosed Protected Information during the course of a Consultation, the Oaktree staff member should promptly contact the Legal or Compliance departments and must refrain from sharing the information with anyone, including members within their own group, or trading on such information prior to speaking to an Approving Officer in the Legal or Compliance departments.

The following shall apply to any Consultation with an Expert of an approved Expert Network:

- (a) General Consultation Guidelines and Restrictions: Oaktree staff must adhere to following guidelines and restrictions when engaging, interacting and communicating with an Expert Network and their associated Experts. Any questions on these guidelines and restrictions should be directed to the Compliance department.
 - Prior to the beginning of discussions with any Expert during a Consultation, Oaktree staff **must** verbally communicate the following disclosure to the Expert:

"Before we begin our call, note that I do not want to receive material, non-public or any other confidential information.

- For phone-based Consultations, Oaktree staff are **required** to participate using a bridge line (i.e., a conference call number) provided by the relevant Expert Network, to the extent it offers such capabilities.
- Consultations **must** be conducted in a confidential manner, (e.g., Oaktree staff may not advise that Oaktree is the client or exchanging personal information, such as last name, direct telephone numbers and email addresses, with an Expert), except in cases where an exception has been granted by an Approving Officer in the Compliance department. Further, any documents to be referenced in or associated with the Consultation and requiring exchange between the Expert and an Oaktree staff member must be sent to the Expert Network for forwarding to the intended recipient.
- Oaktree staff are **prohibited** from offering, providing to, or receiving from any Expert, gifts, meals, entertainment, material items of any value or compensation outside the scope of the terms of the Expert Network engagement.
- Oaktree staff are **prohibited** from contacting any Expert introduced by an Expert Network outside the channels provided by the Expert Network (*e.g.*, a call directly with an Expert that is not arranged through the Expert Network's system). Oaktree staff may participate in group educational conference calls and meetings hosted by approved Expert Networks, though private Consultations with Experts at such group meetings are prohibited.

- During the course of a Consultation, Oaktree staff are **prohibited** from soliciting information that you reasonably believe would constitute Protected Information. Any such solicitation to receive Protected Information or release of confidential information will be considered a violation of this Policy and the Oaktree Code, which may result in disciplinary action, up to and including suspension or termination of employment. Additionally, Oaktree staff are prohibited from providing any specific or confidential information regarding Oaktree's business, investments or transactions.
- The use of Expert Networks can increase the risk of inadvertently receiving MNPI. Should Oaktree staff inadvertently receive MNPI, it should be noted that Oaktree could be restricted from trading in an issuer or its affiliates until the restriction can be removed. If you believe that you may have received MNPI during a consultation, you should immediately reach out to an Approving Officer in the Legal or Compliance departments.
- (b) Restrictions and Prohibitions on Consultations with certain Experts: In order to mitigate the risk of inadvertent receipt of MNPI which would restrict Oaktree's ability from trading in an issuer or its affiliates, Consultations with Experts who are Current or Recent Employees of Target Companies, Current or Recent Employees of Strategy Holdings or Public Officials are prohibited. For the purpose of this Policy only, Employee is defined as employee, consultant, advisor, board member or their equivalents.

<u>Current or Recent Employees of Target Companies</u>: Oaktree staff are prohibited from Consultations with Experts who are current Employees of, or who have been Employees within the **last six (6) months of**, any target company of the Oaktree investment strategy engaging the Expert, to the extent that the purpose of the Consultation concerns such target company. Oaktree staff may speak to an Expert about (i) the industry in which the company operates generally, or (ii) another unrelated company, provided such topics are not materially related to the Expert's current or recent employer or an affiliate or subsidiary of the Expert's current or recent employer.

<u>Current or Recent Employees of Strategy Holdings:</u> Oaktree staff are required to seek Compliance preapproval before Consultations with Experts who are current Employees of, or who have been Employees within the **last six (6) months of**, any current portfolio holding or holding with in the past two (2) months of the Oaktree investment strategy engaging the Expert. **Approval must be received before each Consultation**. Preapproval requests must be sent to <u>ENCompliance@oaktreecapital.com</u>.

<u>Public Officials</u>: Oaktree staff are prohibited from Consultations with an Expert who is a current Public Official or has been a Public Official within the **last six (6) months**. For purposes of this Policy only, "Public Official" is defined as any person with legislative, regulatory or any other government approval authority, or who participates in any committee or group with approval authority, with respect to any issue discussed during the Consultation (*e.g.* an FDA official who has approval authority over a drug of interest).

- (c) Expert Network Responsibilities: Each approved Expert Network has an obligation to carry out the below activities in connection with Consultations their Experts will conduct with Oaktree staff.
 - Prior to any Consultation, the Expert Network should require confirmation of the following notice by the Expert via an electronic attestation or equivalent method:

"The client and its staff do not want to receive material, non-public information that would restrict the firm's ability to trade in the securities or obligations of any issuer, including your current or former employer or a competitor, supplier, customer of your employer or any publicly traded company. The client will deem all information provided on this call as information that would not be considered material, non-public information about any issuer, and the client will assume that you are authorized to disclose all information that you will be communicating. By participating on the call with the client's staff, you acknowledge that the client and its staff have no duty (fiduciary, contractually or otherwise) to you with respect to any information you provide."

• After any Consultation, the Expert Network should provide the following or similar notice to the Expert and when possible require an electronic attestation or equivalent method:

"I hereby confirm that during the consultation (i) I did not disclose any confidential, including material nonpublic, information, or any information obtained under a duty of trust, or obtained unlawfully or inappropriately, and (ii) I did not breach any obligation to any third party, including my employer or any former employer, during the course of the communication."

(d) Books and records

Any written materials and notes prepared by Oaktree staff during a Consultation shall be labeled with the date of the Consultation, the name of the Expert, Expert Network and other participants. Staff shall maintain such records in accordance with Oaktree's document retention policies.

III. EXPERT NETWORK DUE DILLIGENCE

Before an Expert Network may be engaged, due diligence surrounding its background, policies and procedures, systems and other relevant areas must be conducted to ensure that it is a reputable firm and Oaktree will be in position to adequately monitor the activities with such Expert Networks and their Experts in order to mitigate the risk of inadvertent receipt of MNPI.

a)**Initial Engagement Review:** Requests to engage a new Expert Network should be directed to the Head of Research and Market Data Services, who in turn is responsible for informing the Compliance department so that they can begin the due diligence and pre-approval process. Approving Officers in the Compliance department will review each Expert Network for, among other things, the adequacy of the Expert Network's internal policies and procedures regarding the onboarding of Experts and prevention of insider trading and initial and ongoing training of their employees and Experts, particularly regarding the handling of MNPI. The Legal and Compliance departments will also review the contract between the Expert Network and Oaktree, as well as between the Expert Network and their Experts, in order to:

 Assess the Expert Network's adherence to Oaktree's ethics standards. Such adherence should include onboarding and periodic training of Expert Network firm employees and their Experts regarding insider trading;
 Evaluate fore to answe that both Oaktree's usage and componentiate of any one Expert Network is not unreacconably inordinate or excessive;

Evaluate fees to ensure that both Oaktree's usage and compensation of any one Expert Network is not unreasonably inordinate or excessive;

- Require that the Expert Network appropriately assess each Expert's background prior to engagement, based on the Expert Network's business model and the risks that accompany such model. Depending on the business model employed by the Expert Network such an assessment may include each or some combination of the following: a third-party background check, public records search for securities law violations, adverse media search, credential and employment verification and other certain relevant factors. Experts who have been convicted of a violation of a securities statute or regulation, an offense involving fraud or dishonesty or a felony of any kind within the prior five years are ineligible to serve as Experts for Oaktree;
- Verify that the Expert Network firm conducts internal monitoring of the use of their Experts and also has the ability to provide clients with reports and other information/tools relating to usage of their Experts;
- Verify that each Expert Network firm conducts anti-money laundering check of its Experts prior to recommending them for a consultation with Oaktree staff, such as comparison of Experts' identities against the U.S. Department of the Treasury's Office of Foreign Assets Control or Specially Designated Nationals list, as appropriate. Experts who appear on such a list are ineligible to serve as Experts for Oaktree.
- b) **Annual review:** In addition, the Compliance department conducts annual reviews of the internal control policies and procedures of Expert Networks to reaffirm that such internal policies and procedures are sufficient to meet

Oaktree standards. For example, updates to the compliance training programs administered by approved Expert Networks and updates or revisions to

the terms and conditions provided to Experts may be reviewed periodically.

At their discretion and without advance notice, an Approving Officer in the Legal or Compliance departments may restrict or suspend use of any individual Expert or Expert Network. In such instances, all scheduled meetings with such Experts or Expert Networks should be cancelled and may not proceed. Such restrictions may be imposed across Oaktree (firm-wide), at an investment strategy level or on an individual Oaktree employee level.

IV. ONGOING MONITORING OF EXPERT NETWORK USAGE

The Compliance department conducts, on at least a quarterly basis, an assessment of the usage of approved Expert Networks. The review may include, but is not limited to:

- Expert Network usage reports, including a review of Oaktree client account trading and personal trading against the Consultations dates for correlation, if any;
- monitoring of select calls on an announced or unannounced basis;
- call frequency between Oaktree staff and a particular Expert; and
- written notes and materials prepared during a Consultation by Oaktree staff for Protected Information.

V. CERTIFICATION AND TRAINING

All Oaktree staff are subject to this Policy. Human Resources shall provide a copy of this Policy as part of the Firm's onboarding of Oaktree staff. Additionally, any Oaktree staff who engages with an Expert Network must certify through a method approved by the Legal or Compliance department that they have received, understand and will abide by the terms of this Policy.

Additionally, Oaktree will maintain an ongoing mandatory training program for certain staff regarding this Policy. Training regarding this Policy may also be incorporated into general training regarding the handling of MNPI and Insider Trading.

VI. ENTITIES NOT SUBJECT TO THE POLICY

Certain other entities, including research-oriented firms and investor relations departments, for example, may be similar to Expert Networks in that they provide information, advice or analysis that may help inform investment decisions. Such entities may provide consulting services on issues of public policy or provide publicly available information upon request and do not exist to merely facilitate communication between the client and the Experts. Instead, these firms directly perform and provide the public policy research and analysis requested by the client, enlisting public policy experts as necessary to assist in the firm's research. If there are discussions between the client and a public policy expert, generally the firm representatives will participate in the discussions. However, interactions with these entities are not subject to this Policy. While these entities are not considered Expert Networks, all interactions with such entities remain subject to the "Policy Statement on Avoidance of Insider Trading" contained in the Code. If there is any doubt whether a firm is considered an Expert Network or if any other interaction is subject to this Policy, Oaktree staff should consult the Compliance department prior to engagement of the firm or interaction. The following are examples of entities not subject to the Policy:

- Public Insights
- Investor Relations Departments
- Capstone
- Height Analytics
- Observatory Group
- Meridian Research Group

GIFTS, MEALS, ENTERTAINMENT, TRAVEL AND LODGING POLICY

I. INTRODUCTION

This Gifts, Meals, Entertainment, Travel and Lodging Policy (referred to herein as the "Policy") applies to all employees (including interns and temporary employees with assignments of 90 days or more), senior executives, partners, officers, and certain other individuals as designated by an Approving Officer (referred to herein collectively as "employees", or individually as an "employee") Certain individuals subject to this Policy may be independent contractors to Oaktree or employees of outside service providers; nothing herein is intended to affect the status of such individuals' relationship with Oaktree. As used in this Policy, "Oaktree" refers to Oaktree Capital Management, L.P. and its subsidiaries and affiliates, excluding any entity (other than sub-funds and special purpose entities) in which any fund or separate account managed by Oaktree Capital Management, L.P. or its affiliates has made, directly or indirectly, an investment.

standards of conduct

No employee may accept a gift, or be entertained in a manner, that might reasonably be expected to influence his or her behavior or judgment or interfere with his or her responsibilities to Oaktree and its clients. Employees should be mindful of this policy when hosting clients or other Oaktree business partners. Any gift, meal and entertainment received or given should be reasonable in value and customary under the circumstances. In applying the foregoing standards, you should be conservative in your judgments and decline any gift, meal or entertainment that might reasonably be deemed lavish, excessive in value or otherwise inappropriate.

Employees may not solicit gifts, favors, special accommodations, or other items from current and prospective clients, providers of goods or services or others with whom Oaktree has dealings ("Outside Parties"). Also, no employee may accept or participate in any arrangement leading to an inappropriate gift to himself or herself, Related Persons, or any business entity in which any of them has a substantial interest. When in doubt about whether an offer of a gift, meal or entertainment is proper, you should decline the offer and promptly contact Oaktree's Chief Compliance Officer or an Approving Officer.

II. DEFINITIONS

As referenced throughout this Policy, **"Access Persons"** include all Oaktree employees, except certain persons specified by Oaktree's Chief Compliance Officer who (i) do not devote substantially all working time to the activities of Oaktree and (ii) do not have access to information about the day-to-day investment activities of Oaktree. Every employee should consider himself or herself an Access Person unless otherwise specifically exempted pursuant to Article V of the Code of Ethics by Oaktree's Chief Compliance Officer.

The term "Related Person" of an Access Person for purposes of this Policy includes the following:

- A husband, wife, domestic partner or minor child of the Access Person;
- A relative sharing the same household as the Access Person;
- Any person who is significantly dependent on the Access Person for financial support; or
- Anyone else if the Access Person:
 - (i) obtains benefits substantially equivalent to ownership of securities;
 - (ii) can obtain ownership of securities immediately or within 60 days; or
 - (iii) can vote or dispose of securities.

The term **"Approving Officer"** means an officer of Oaktree named on the separate "List of Approving Officers and Chief Compliance Officer". The List of Approving Officers and Chief Compliance Officer is maintained on Oaktree Central.

III. GIFTS, MEALS, ENTERTAINMENT, TRAVEL AND LODGING RECEIVED BY EMPLOYEES

Gifts

The term "gift" includes, but is not limited to, cash, trips, food or beverages, substantial favors, discounted credit terms, event tickets, free or special discounts on goods or services, loans of goods or money, or anything else of value. Gifts to an employee's Related Persons are included in this policy. You are generally permitted to accept unsolicited gifts from Outside Parties, subject to the following:

You may not accept gifts of cash (including gift cards and gift certificates) or securities; and

• The total aggregate value of gifts received from a single Outside Party may not exceed \$250 (or local market equivalent) in a single calendar year.

You must notify the Chief Compliance Officer or Approving Officer if the value of a single gift or aggregate value of multiple gifts received during the course of a calendar year from a single Outside Party is greater than \$250 (or local market equivalent). Generally, one of the following actions will be required:

- Return the gift;
- Keep the gift and write a check to charity for the difference between the fair market value of the gift and the \$250 annual limit (or local market equivalent) per Outside Party (Note: if you've already exceeded the limit in a calendar year, you are responsible for making a donation equal to the fair market value of the gift);

- Donate the gift to charity; or
- Include the gift in an Oaktree raffle.

Investment Professionals should be mindful of gifts, favors or anything of value received from brokers and refrain from accepting anything that would result in the appearance of, or constitute, a quid pro quo arrangement (e.g., directing trades to a broker in exchange for deal referrals). In the event that you do receive a gift or anything of value that raises a concern, immediately notify the Chief Compliance Officer or an Approving Officer.

Meals

- You are generally permitted to accept unsolicited business meals from Outside Parties, subject to the following:
- The value of any single business meal should generally not exceed \$250 (or local market equivalent) per person.

Entertainment

You are generally permitted to accept unsolicited invitations to entertainment events from Outside Parties, subject to the following:

- The value of a single entertainment event should generally not exceed \$1,000 (or local market equivalent) per person. In the event that you anticipate the value of a single entertainment event may exceed \$1,000 (or local market equivalent) per person, you must obtain approval to attend the event from your supervisor and the Chief Compliance Officer or an Approving Officer. Requests to obtain pre-approval should be directed to Compliance at <u>GiftsandEntertainment@oaktreecapital.com</u>.
- Your Related Person's attendance at an entertainment event hosted by an Outside Party is considered a gift and should not exceed \$250 (or local market equivalent) from a particular Outside Party per year. In the event that you anticipate the value of the entertainment event may exceed \$250 (or local market equivalent), as it relates to costs associated with your Related Person, you must notify the Chief Compliance Officer or an Approving Officer. For more information, refer to the previous gifts section.
- Traders, including Portfolio Managers and analysts who trade securities, must obtain approval from their supervisor and the Chief Compliance Officer or an Approving Officer prior to attending any entertainment event, regardless of value, that is hosted by current or potential counterparties (i.e., traditional securities brokers). Note that Portfolio Managers who do not trade securities and investment analysts are not subject to this requirement.

For the avoidance of doubt, if you are given tickets to an event to do with as you please, you will be deemed to have received a gift in the amount of the fair market value of the tickets. In contrast, if you attend an event with a host or a designated representative of the host, you are deemed to have been entertained and not to have received a gift.

High Profile Entertainment

Due to the increased potential for conflicts of interest and regulatory scrutiny, employee participation in high profile events offered by Outside Parties is subject to additional disclosure and approval requirements.

A high profile event is one that attracts broad public interest and extensive media attention and publicity. Admission tickets to such events <u>may be</u> more difficult to obtain or sold at a premium to their face value. Examples of high profile events include the World Cup, the Olympics, the World Music Awards, the Cannes Film Festival, the NBA finals and semifinals and the Super Bowl; a more comprehensive list may be found in the document "High Profile Entertainment Events" on Oaktree Central. If you are ever in doubt as to whether a proposed entertainment event constitutes a high profile event for purposes of the Code, you must consult with the Chief Compliance Officer or an Approving Officer prior to participation in the event. Employees are prohibited from accepting gifts of admission tickets to high profile entertainment events where the Outside Party will not be attending or hosting you at the event.

To participate in a high profile entertainment event hosted by an Outside Party:

- You must obtain pre-approval from your supervisor and the Chief Compliance Officer or an Approving Officer. With your pre-approval request, you must provide to Compliance documentation from the host indicating the actual cost of admission or attendance for you (and your Related Persons, if applicable) for the event, as well as an invoice addressed to Oaktree for any costs of admission/attendance for you in excess of \$1,000 (or local market equivalent) and for your Related Person (if applicable) in excess of \$250 (or local market equivalent). Pre-approval requests without such information will be denied.
- If attendance is approved, you will be responsible for any costs in excess of \$1,000 (or local market equivalent) related to your attendance, and any amount above \$250 (or local market equivalent) associated with your Related Person's attendance.

In evaluating a high profile entertainment event request, the Chief Compliance Officer or Approving Officer will also consider the frequency and monetary value of your attendance at previous entertainment events hosted by the same Outside Party.

Travel and Lodging

In general, expenses for lodging and travel of Oaktree personnel, such as those incurred in connection with conferences, should be borne by Oaktree. To accept an Outside Party's offer to pay for lodging and travel expenses associated with an educational or industry conference or other event, you need to obtain pre-approval from your supervisor and the Chief Compliance Officer or an Approving Officer. Requests to obtain pre-approval from Compliance should be directed to <u>GiftsandEntertainment@oaktreecapital.com</u>.

Generally, approval will be granted where the conference/event is attended by a large number of participants and lodging is paid for all participants by the hosting Outside Party or the employee is a speaker at a conference/event hosted by the Outside Party, and the Outside Party's offer to pay for the travel and lodging expenses is reasonable in relation to the speaking engagement.

Reporting Obligations

All employees are required to report, on a quarterly basis, the <u>receipt</u> of all gifts, excluding those of nominal value (e.g., pens, notepads, cups, etc. with company logos), and their attendance at any entertainment event or conference, (other than normal and customary business meals), and travel and lodging provided or sponsored by anyone with whom Oaktree does business. Reporting of such items must be conducted via My Compliance Center.

You may accept and are not required to disclose any gift that is given by an individual on the basis of personal friendship, unless you have a reason to believe that, under the circumstances, the gift was provided because of your position with Oaktree, and not because of the personal friendship.

IV. GIFTS, MEALS, ENTERTAINMENT, TRAVEL AND LODGING GIVEN BY EMPLOYEES

It is acceptable for you to give gifts or favors of nominal value to clients or other Oaktree business partners to the extent they are appropriate and suitable under the circumstances, meet the standards of ethical business conduct, and involve no element of concealment. Gifts given on the basis of personal friendship to individuals with whom you established a relationship outside the scope of Oaktree business are permissible.

You are prohibited from providing or offering to provide cash gifts, including gift certificates and gift cards, or gifts of securities to clients, prospective clients or individuals with other Oaktree business partners. Providing meals and entertainment that are reasonable and appropriate to such individuals is acceptable. Be aware, however, that many organizations, including government entities and agencies, have their own rules prohibiting or limiting the type and amount of gifts, meals and entertainment that their employees can receive. Oaktree employees are required to adhere to any such restrictions. In addition, you should be sensitive to ERISA rules governing current and prospective corporate pension plan clients and the receipt of gifts and entertainment by employees of such clients. If you are ever in doubt about the applicability of gift and entertainment restrictions to your dealings with a particular client or business associate, please consult with an Approving Officer.

You must obtain pre-approval from your supervisor and the Chief Compliance Officer or an Approving Officer if you wish to give a gift or favor to a representative of an Outside Party that could reasonably be considered a decision maker for the relationship with Oaktree. Requests to obtain pre-approval from Compliance should be directed to <u>GiftsandEntertainment@oaktreecapital.com</u>. Providing items of value during business negotiations, requests for proposals, and ongoing bids, are strictly prohibited.

V. GIFTS, MEALS, ENTERTAINMENT, TRAVEL AND LODGING FOR PUBLIC OFFICIALS

As referenced in Section 20 of the Oaktree Compliance Manual (the "Anti-Corruption Policy"), Oaktree employees are prohibited from offering, promising, paying or providing or providing (in each case, directly or indirectly, including through Third Parties) of any amount of money or anything of value to any Public Official, including a person actually known to be an immediate family member of a Public Official and a former Public Official, in order to improperly influence or reward any official action or decision by such person for Oaktree's benefit. Neither funds from Oaktree nor funds from any other source may be used to make any such payment or gift on behalf of or for Oaktree's benefit.

Additionally, Oaktree employees are prohibited from offering, promising, paying or providing, or authorizing the promising, paying or providing (in each case, directly or indirectly, including through Third Parties) of any amount of money or anything of value to a Private Sector Counterparty Representative in order to induce or reward that person's improper performance of their functions or activity.

Failing to abide by the Anti-Corruption Policy can result in serious financial and criminal penalties for Oaktree and Oaktree employees. In addition, violation of the Anti-Corruption Policy may subject the involved Oaktree employees to disciplinary action. If any Oaktree employee knows or learns of a violation of the applicable anti-bribery laws or of the Anti-Corruption Policy, he or she must promptly report the facts to Oaktree's Chief Compliance Officer or an Approving Officer.

Who is a public official?

For purposes of the Anti-Corruption Policy, "Public Official" includes a "Foreign Official" under the FCPA and a "Foreign Public Official" under the Bribery Act. U.S. government officials are Public Officials.

The definition of "Public Official" includes any person who is employed full- or part-time by a government, or by regional subdivisions of governments, including states, provinces, districts, counties, cities, towns and villages or by independent agencies, state-owned businesses, state-controlled businesses or public academic institutions. This would include, for example, employees of sovereign wealth funds, government-sponsored pension plans (i.e. pension plans for the benefit of government employees), and government sponsored-university endowments.

For FCPA purposes only, "Public Official," also includes political party officials and candidates for political office. For example, a campaign contribution is the equivalent of a payment to a Public Official under the FCPA. In certain cases, providing a payment or thing

of value to a person actually known to be an immediate family member of a Public Official or a charity associated with a Public Official may be the equivalent of providing a thing of value to the Public Official directly. Under the FCPA, the employees of public international organizations, such as the African and Asian Development Banks, the European Union, the International Monetary Fund, the United Nations and the Organization of American States, are considered Public Officials.

Who is a private sector counterparty representative?

A Private Sector Counterparty Representative is an owner, employee or representative of a private entity, such as a partnership or corporation, with which Oaktree is conducting or seeking to conduct business.

Preclearance and Reporting Requirements

You must obtain pre-approval for the following types of expenses, donations and contributions:

- gifts, meals, entertainment, travel or lodging provided to a Public Official or a person actually known to be an immediate family member or guest of a Public Official (collectively, a "Public Official");
- charitable donations made on behalf of Oaktree or an Oaktree-managed fund and/or at the request of a Private Sector Counterparty Representative;
- charitable donations made in an individual capacity or on behalf of Oaktree or an Oaktree- managed fund and involving a Public Official; and
- political contributions made in an individual capacity or on behalf of Oaktree to a Public Official.

Pre-approval requests to provide the following items to Public Officials should be submitted via My Compliance Center using the Request for Prior Approval of Gifts, Meals, Entertainment, Travel, and Lodging for Public Officials form:

- gifts, meals and entertainment;
- •travel and lodging (these must be accompanied by a general itinerary); and
- charitable donations made in an individual capacity or on behalf of Oaktree.

Pre-approval requests to make a charitable donation on behalf of Oaktree or an Oaktree-managed fund and/or at the request of a Private Sector Counterparty Representative should be initiated by contacting your supervisor and the Compliance department. Requests to obtain pre-approval from Compliance should be directed to <u>GMEPublicOfficials@oaktreecapital.com</u>.

Pre-approval requests to engage in political activity should be submitted via My Compliance Center using the Request for Prior Approval of Political Activity form.

Reporting Obligations

Any gifts, meals, entertainment, travel and lodging provided by an employee to a Public Official must also be reported on a quarterly basis through the completion of the Quarterly Report of Gifts, Meals, Entertainment, Travel and Lodging for Public Officials via My Compliance Center.

VI. OAKTREE PORTFOLIO COMPANY GIFTS AND ENTERTAINMENT

Oaktree recognizes the value of permitting investment teams to sample and familiarize themselves with the services offered and items produced and/or sold by associated portfolio companies. As such, while employees are prohibited from soliciting gifts, entertainment and anything else of value from representatives of Oaktree portfolio companies, unsolicited gifts and entertainment may be accepted (excluding a gift of cash or securities, which is never permissible), subject to the following:

- The acceptance of gifts and entertainment must not be detrimental to the portfolio company's business.
- In order to receive a gift or entertainment from a portfolio company, the Oaktree employee should typically have a direct and ongoing association with the portfolio company or a representative of the portfolio company.
- Items produced and gifted by portfolio companies to Oaktree employees who are part of the investment team having direct contact with the portfolio company to sample/test are not subject to the \$250 limit (or local market equivalent) that applies to gifts received from other outside parties. However, any items produced and gifted by portfolio companies to Related Persons are subject to the \$250 limit (or local market equivalent).
- Entertainment events sponsored or offered by the portfolio company that you attend may not exceed \$1,000 per year (or local market equivalent). This limitation is per employee, including costs associated with attendance by Related Persons, from a single portfolio company. Entertainment events exceeding \$1,000 (or local market equivalent) per year require pre-approval. Requests to obtain pre-approval should be directed to Compliance at <u>GiftsandEntertainment@oaktreecapital.com</u>.
- You must report, via My Compliance Center, all entertainment events that you attend at the expense of an Oaktree portfolio company as well as any gifts that you receive, other than those of nominal value.

Travel and entertainment that you receive in your capacity as a board member of an Oaktree portfolio company and in connection with your attendance at Board meetings are not subject to the above-referenced restrictions and reporting requirements.

VII. OAKTREE PORTFOLIO COMPANY DISCOUNTS

Oaktree employees are permitted to accept standard discounts offered by portfolio companies, for the benefit of the employee and/or the employee's Related Persons only, subject to the permission of the Portfolio Manager of the relevant investment strategy. Available discounts must be applied consistently to all employees or specified groups at the same amount/level and unique or special discounts for a particular employee and their Related Persons, including discounts greater than the standard discounts, are prohibited. Portfolio Managers may, at their discretion, determine which group of Oaktree employees may participate in the discounts and may elect to limit the recipients to only those employees on the investment deal team for that portfolio company or to only those employees within their specific investment strategy. In determining whether such discounts may be offered, the Portfolio Manager may consider the terms and implications of the discount, including whether the offering of such discounts may detrimentally impact the portfolio company's business due to factors such as the frequency or time period that the discount is offered.

In certain instances, Portfolio Managers (or their designees) may be required to maintain a log of the Oaktree employees that have received authorization to use discounts offered by portfolio companies, to prevent an excessive number of uses at a particular time or by any one employee. The Portfolio Manager and the Compliance department will determine which portfolio company discounts require that each usage instance be individually approved and logged. Any questions on such usage should be directed to Compliance at <u>CodeofEthics@oaktreecapital.com</u>.

VIII. PERIODIC REPORTING AND ANNUAL COMPLIANCE CERTIFICATION

periodic compliance reporting

All employees are required to report the receipt of gifts and entertainment and the giving of gifts, meals, entertainment, travel and lodging to Public Officials on a quarterly basis and when requested from time to time. Quarterly disclosure of such items should be made via My Compliance Center.

annual compliance certification

As part of the annual certification of compliance with Oaktree's Code of Ethics, Access Persons will be required to certify that (i) they have received, have read and understand the terms of this Policy and any amendments thereto and that they recognize the responsibilities and obligations incurred by their being subject to this Policy, and (ii) they are in compliance with the requirements of this Policy.

POLITICAL ACTIVITY POLICY

I. INTRODUCTION

This Political Activity Policy (referred to herein as the "Policy") applies to all employees (including interns and temporary employees with assignments of 90 days or more), senior executives, partners, officers, and certain other individuals as designated by an Approving Officer (referred to herein collectively as "employees", or individually as an "employee") and their Related Persons, as defined in the Code of Ethics. Certain individuals subject to this Policy may be independent contractors to Oaktree or employees of outside service providers; nothing herein is intended to affect the status of such individuals' relationship with Oaktree. As used in this Policy, "Oaktree" refers to Oaktree Capital Management, L.P. and its subsidiaries and affiliates, excluding any entity (other than sub-funds and special purpose entities) in which any fund or separate account managed by Oaktree Capital Management, L.P. or its affiliates has made, directly or indirectly, an investment.

standards of conduct

It is Oaktree's policy to comply fully with campaign finance and other "pay-to-play" laws. Various jurisdictions and government agencies have enacted payto-play laws, which are intended to limit financial institutions, including investment advisers, and their employees from making contributions to, or soliciting contributions for, a government official who can influence the governmental entity's selection of investment advisers. These pay-to-play-laws may prohibit an investment adviser from receiving compensation from a government entity after the investment adviser or certain of its employees engage in Political Activity (as defined below). Some of these restrictions are triggered by political contributions made as long as five years prior to the award of an investment management mandate. In addition, some public pension plans have more restrictive rules regarding Political Activity. Since Oaktree maintains and seeks to develop business relationships with these types of entities, failure to comply with the pay-to-play laws could result in a loss of client investment management mandates and/or possible sanctions and penalties. Employees are not permitted to engage in Political Activity for the purpose of obtaining new business or retaining existing business, including in connection with potential or existing investors or transactions.

Each employee is responsible for monitoring his or her Political Activity (in consultation with the Compliance department) to be certain that it complies with the relevant laws that govern individual contributions.

II. DEFINITIONS

As referenced throughout this Policy, **"Access Persons"** include all Oaktree employees, except certain persons specified by Oaktree's Chief Compliance Officer who (i) do not devote substantially all working time to the activities of Oaktree and (ii) do not have access to information about the day-to-day investment activities of Oaktree. Every employee should consider himself or herself an Access Person unless otherwise specifically exempted pursuant to Article V of this Code by Oaktree's Chief Compliance Officer.

The term **"Related Person"** of an Access Person for purposes of this Policy includes the following:

- A husband, wife, domestic partner or minor child of the Access Person;
- A relative sharing the same household as the Access Person;
- Any person who is significantly dependent on the Access Person for financial support; or
- Anyone else if the Access Person:
 - (i) obtains benefits substantially equivalent to ownership of securities;
 - (ii) can obtain ownership of securities immediately or within 60 days; or
 - (iii) can vote or dispose of securities.

The term **"Approving Officer"** means an officer of Oaktree named on the separate "List of Approving Officers and Chief Compliance Officer". The List of Approving Officers and Chief Compliance Officer is maintained on Oaktree Central.

As referenced throughout this Policy, "Political Activity" includes the following activities:

- Campaign contributions (e.g. direct monetary donations, indirect monetary donations such as campaign paraphernalia purchases);
- Political campaign-related solicitation activity;
- Participation as a committee or board member of a politically active non-profit organization (e.g., a 501(c)(4) entity), political action committee (a "PAC"), independent-expenditure committee (e.g. a Super PAC) or any other political committee or organization. Such activity would also constitute an outside business activity, subject to the pre-approval requirements outlined in the Outside Activities Policy; and
- Monetary or in-kind benefits, to, or for the benefit of, among others, any government official, candidate running for office, political party, legislative leadership, politically active non-profit organizations, ballot measure committees, independent expenditure-only committees or PACs.

III. PROHIBITIONS

Engaging in Political Activity directly or indirectly for the benefit of candidates or incumbents running for U.S. state or local office.

IV. PRECLEARANCE PROCEDURES

All employees, Related Persons and any Oaktree entity must obtain pre-approval from the Chief Compliance Officer or an Approving Officer prior to engaging in Political Activity.

Pre-approval is not required, however, for campaign volunteering, so long as the activity does not include soliciting or coordinating campaign contributions. Therefore, administrative work for a campaign that does not involve the solicitation or coordination of campaign contributions does not require pre-approval. To obtain pre-approval of proposed Political Activity, you must complete and submit a Request for Prior Approval of Political Activity via My Compliance Center.

Post-approval of Political Activity is not permitted. Participating in Political Activity before receiving approval constitutes a violation of this Policy. See "Reporting of Violations and Sanctions" in Oaktree's Code of Ethics for further discussion regarding the types of sanctions that may be imposed as a result of violations of this Policy.

V. PERIODIC REPORTING AND ANNUAL COMPLIANCE CERTIFICATION

periodic compliance reporting

All employees are also required to report Political Activity on a quarterly basis and when requested from time to time. Quarterly disclosure of such items should be made on the Quarterly Report of Political Activity via My Compliance Center. You should also refer to Article III - Service as Director or Officer in the Outside Activity Policy and Article V - Gifts, Meals, Entertainment, Travel and Lodging for Public Officials the Gifts, Meals, Entertainment, Travel and Lodging Policy for a discussion of related Oaktree policies and procedures.

annual compliance certification

As part of the annual certification of compliance with Oaktree's Code of Ethics, Access Persons will be required to certify that (i) they have received, have read and understand the terms of this Policy and any amendments thereto and that they recognize the responsibilities and obligations incurred by their being subject to this Policy, and (ii) they are in compliance with the requirements of this Policy.

OUTSIDE ACTIVITY POLICY

I. INTRODUCTION

This Outside Activity Policy (referred to herein as the "Policy") applies to all employees (including interns and temporary employees with assignments of 90 days or more), senior executives, partners, officers, and certain other individuals as designated by an Approving Officer (referred to herein collectively as "employees", or individually as an "employee"). Certain individuals subject to this Policy may be independent contractors to Oaktree or employees of outside service providers; nothing herein is intended to affect the status of such individuals' relationship with Oaktree. As used in this Policy, "Oaktree" refers to Oaktree Capital Management, L.P. and its subsidiaries and affiliates, excluding any entity (other than sub-funds and special purpose entities) in which any fund or separate account managed by Oaktree Capital Management, L.P. or its affiliates has made, directly or indirectly, an investment. Any outside activity or venture that is not covered below, but that may raise questions or present a conflict of interest, should be cleared with Oaktree's Chief Compliance Officer or an Approving Officer.

II. DEFINITIONS

As referenced throughout this Policy, **"Access Persons"** include all Oaktree employees, except certain persons specified by Oaktree's Chief Compliance Officer who (i) do not devote substantially all working time to the activities of Oaktree and (ii) do not have access to information about the day-to-day investment activities of Oaktree. Every employee should consider himself or herself an Access Person unless otherwise specifically exempted pursuant to Article V of the Code of Ethics by Oaktree's Chief Compliance Officer.

The term "Related Person" of an Access Person for purposes of this Policy includes the following:

- A husband, wife, domestic partner or minor child of the Access Person;
- A relative sharing the same household as the Access Person;
- Any person who is significantly dependent on the Access Person for financial support; or
- Anyone else if the Access Person:
 - (i) obtains benefits substantially equivalent to ownership of securities;
 - (ii) can obtain ownership of securities immediately or within 60 days; or
 - (iii) can vote or dispose of securities.

The term **"Approving Officer"** means an officer of Oaktree named on the separate "List of Approving Officers and Chief Compliance Officer". The List of Approving Officers and Chief Compliance Officer is maintained on Oaktree Central.

III. OUTSIDE EMPLOYMENT

Each Oaktree employee is expected to devote his or her full time and ability to Oaktree's interests during regular working hours and such additional time as may be properly required. Oaktree discourages employees from holding outside employment, including consulting.

An employee may not engage in outside employment and/or business ownership that: (a) interferes, competes, or conflicts with Oaktree's interests; (b) encroaches on normal working time or otherwise impairs performance; (c) implies sponsorship or support of an outside organization by Oaktree; or (d) reflects directly or indirectly adversely on Oaktree. This Policy also prohibits outside employment in the securities brokerage industry. Employees must abstain from negotiating, approving or voting on any transaction between Oaktree and any outside organization with which they are affiliated, whether as a representative of Oaktree or the outside organization, except in the ordinary course of their providing services for Oaktree and on a fully disclosed basis.

If you are considering taking outside employment or starting a business, you must obtain preclearance from your supervisor and Oaktree's Chief Compliance Officer or an Approving Officer. Employees should submit a Request for Outside Business Activity form via My Compliance Center, and the request will be routed to the appropriate parties for review and approval.

If you have an approved second job, you are not eligible to receive compensation during an absence from work which is the result of an injury on the second job and outside employment will not be considered an excuse for poor job performance, absenteeism, tardiness or refusal to work overtime. Should any of these situations occur, approval may be withdrawn and you may be subject to discipline, including dismissal.

IV. SERVICE AS DIRECTOR OR OFFICER

Each employee is required to submit a Director and Officer Position disclosure form via My Compliance Center to (a) notify the employee's supervisor or the relevant portfolio manager and Oaktree's Compliance department about serving as a director or officer of a portfolio company of funds and accounts managed by Oaktree and (b) obtain approval from the employee's supervisor and Oaktree's Chief Compliance Officer or an Approving Officer to serve as a director or officer in all other circumstances except as described below. Depending on the circumstances, the form will be routed to the appropriate parties for any necessary approvals and/or notifications.

You do not need approval, nor do you need to notify Oaktree, to serve on the board of your family's private corporation (or your Related Person's family's private corporation) or any charitable, professional civic or non-profit entities (excluding 501(c)(4) organizations that participate in political campaign activity as described in the Political Activity Policy) that are not clients of Oaktree and have no business relations with Oaktree. (You should note, however, that if you are involved with the investment activities of such an entity, that entity

may become your Related Person and be subject to the Personal Investment Transactions Policy.) In addition, you do not need to seek approval or report board appointments in the following circumstances: (i) appointments in connection with special purpose vehicles to the extent that the entity is a nonoperational holding company that was created to structure an investment opportunity for the accounts and funds managed by Oaktree; (ii) appointments in connection with any entity created by Oaktree to serve, directly or indirectly, as the general partner (or equivalent body) of any accounts and funds managed by Oaktree; and (iii) appointments in connection with any corporate entity formed by Oaktree within its corporate structure.

Upon notification of the appropriate parties and/or receipt of approval to serve in an outside director or officer position, procedures may be implemented to safeguard against potential conflicts of interest, such as placing securities of the company on a restricted list. You may be required to relinquish your position if it is concluded that it is in the interest of Oaktree or its clients. You must also reference the Political Activity Policy, which discusses requirements to obtain pre-approval from an Approving Officer to serve as a committee or board member of a politically active non-profit organization (e.g., a 501(c)(4) entity), PAC, or any other political committee or organization.

If you serve in a director or officer capacity which does not require advance approval or notification, but circumstances later change which would require such approval or notification (e.g., the company enters into business relations with Oaktree or becomes a client), you must then obtain the necessary approvals and/or notify the appropriate parties. Employees should submit a Director and Officer Position disclosure form via My Compliance Center. You should consult with Oaktree's Chief Compliance Officer or an Approving Officer to determine whether your activities will trigger any requirements under the Personal Investment Transactions Policy.

V. FIDUCIARY APPOINTMENTS

No employee may accept appointments as executor, trustee, guardian, conservator, general partner or other fiduciary, or any appointment as a consultant in connection with fiduciary or money management matters which involve selecting, recommending or approving investments in specific securities, without the pre-approval of Oaktree's Chief Compliance Officer or an Approving Officer. Where an Access Person has sole or overriding control or authority in selecting, recommending and approving investments in securities, such transactions are subject to the Personal Investment Transactions Policy.

This Policy does not apply to (i) appointments involving personal or family estate planning or (ii) service on the board of a charitable, civic, or non- profit organization where the Access Person does not act as an investment adviser for the entity's assets and has no sole or overriding control or authority in selecting, recommending and approving investments in securities. To the extent an Access Person is appointed to serve on the investment committee of a charitable, civic, or non-profit organization that is also a client of Oaktree, such appointments must be disclosed by submitting a Request for Outside Business Activity form via My Compliance Center so that any potential conflicts can be analyzed and monitored to the extent applicable. Note that while an Access Person's outside business activity of handling personal or family estate planning does not require pre-approval, any securities transactions for which the Access Person has discretionary authority are subject to the Personal Transactions Investment Policy.

VI. COMPENSATION, CONSULTING FEES AND HONORARIUMS

If you have received proper approval to serve as a director or officer of an outside organization or to engage in outside employment, you may retain all compensation paid for such service unless otherwise provided by the terms of the approval. Generally, you may not retain compensation (whether in the form of cash, stock options, shares of restricted stock or other non-cash compensation) received for services on boards of directors or as officers of corporations where you serve in the course of your employment activities with Oaktree and in such instances, it is your responsibility to inform Oaktree's Chief Compliance Officer or an Approving Officer of your receipt of any such compensation and the terms thereof. In certain limited situations (e.g., the form of compensation cannot be structured for the benefit of a fund), the Chief Compliance Officer or an Approving Officer may grant an exception to this policy. You may retain honorariums received by you for publications, public speaking appearances, instructional courses at educational institutions, and similar activities. You should direct any questions concerning the permissible retention of compensation to Oaktree's Chief Compliance Officer or an Approving O

VII. PARTICIPATING IN PUBLIC AFFAIRS

If voluntary efforts require corporate time, you should obtain pre-approval from your supervisor. Should the voluntary efforts involve fundraising or solicitation activity in connection with a campaign for a government official, you must follow the policies and procedures outlined under the Political Activity Policy and seek pre-approval of such activity. If you wish to accept an appointive office, or run for elective office, you must first obtain approval from your supervisor and then Oaktree's Chief Compliance Officer. If approval is given, you must campaign for an office on your own time and may not use Oaktree's property or services for such purpose without proper reimbursement to Oaktree. In all cases, employees participating in such political activities do so as individuals and not as representatives of Oaktree. To prevent any interpretation of sponsorship or endorsement by Oaktree, you must not use either Oaktree's name or address in material you mail or funds you collect, nor, except as necessary in biographical information, should Oaktree be identified in any advertisements or literature.

VIII. SERVING AS TREASURER OF CLUBS, CHURCHES, LODGES, OR SIMILAR ORGANIZATIONS

An employee may act as treasurer of clubs, churches, lodges, or similar organizations. However, you should keep funds belonging to such organizations in separate accounts and not commingle them in any way with your personal funds or Oaktree's. You should consult with Oaktree's Chief Compliance Officer or an Approving Officer to determine whether your activities will trigger requirements under the Personal Investment Transactions Policy.

IX. PERIODIC REPORTING AND ANNUAL COMPLIANCE CERTIFICATION

periodic compliance reporting

All employees are required to report Outside Business Activity on a semi-annual basis, and when otherwise requested from time to time by Oaktree. Employees are also required to report Director and Officer Positions a on a quarterly basis, and when otherwise requested from time to time by Oaktree. Disclosure of such items should be made via My Compliance Center.

annual compliance certification

As part of the annual certification of compliance with Oaktree's Code of Ethics, Access Persons will be required to certify that (i) they have received, have read and understand the terms of this Policy and any amendments thereto and that they recognize the responsibilities and obligations incurred by their being subject to this Policy, and (ii) they are in compliance with the requirements of this Policy.

I, Edgar Lee, Chief Executive Officer of Oaktree Specialty Lending Corporation, certify that:

1. I have reviewed this annual report on Form 10-K for the year ended September 30, 2017 of Oaktree Specialty Lending Corporation;

2. Based on my knowledge, this report does not contain any untrue statement of a material fact or omit to state a material fact necessary to make the statements made, in light of the circumstances under which such statements were made, not misleading with respect to the period covered by this report;

3. Based on my knowledge, the financial statements, and other financial information included in this report, fairly present in all material respects the financial condition, results of operations and cash flows of the registrant as of, and for, the periods presented in this report;

4. The registrant's other certifying officer and I are responsible for establishing and maintaining disclosure controls and procedures (as defined in Exchange Act Rules 13a-15(e) and 15d-15(e)) and internal control over financial reporting (as defined in Exchange Act Rules 13a-15(f) and 15d-15(f)) for the registrant and have:

(a) Designed such disclosure controls and procedures, or caused such disclosure controls and procedures to be designed under our supervision, to ensure that material information relating to the registrant, including its consolidated subsidiaries, is made known to us by others within those entities, particularly during the period in which this report is being prepared;

(b) Designed such internal control over financial reporting, or caused such internal control over financial reporting to be designed under our supervision, to provide reasonable assurance regarding the reliability of financial reporting and the preparation of financial statements for external purposes in accordance with generally accepted accounting principles;

(c) Evaluated the effectiveness of the registrant's disclosure controls and procedures and presented in this report our conclusions about the effectiveness of the disclosure controls and procedures, as of the end of the period covered by this report based on such evaluation; and

(d) Disclosed in this report any change in the registrant's internal control over financial reporting that occurred during the registrant's most recent fiscal quarter (the registrant's fourth fiscal quarter in the case of an annual report) that has materially affected, or is reasonably likely to materially affect, the registrant's internal control over financial reporting; and

5. The registrant's other certifying officer and I have disclosed, based on our most recent evaluation of internal control over financial reporting, to the registrant's auditors and the audit committee of the registrant's board of directors (or persons performing the equivalent functions):

(a) All significant deficiencies and material weaknesses in the design or operation of internal control over financial reporting which are reasonably likely to adversely affect the registrant's ability to record, process, summarize and report financial information; and

(b) Any fraud, whether or not material, that involves management or other employees who have a significant role in the registrant's internal control over financial reporting.

Dated this 29th day of November, 2017.

By: /s/ Edgar Lee

Edgar Lee Chief Executive Officer I, Mel Carlisle, Chief Financial Officer of Oaktree Specialty Lending Corporation, certify that:

1. I have reviewed this annual report on Form 10-K for the year ended September 30, 2017 of Oaktree Specialty Lending Corporation;

2. Based on my knowledge, this report does not contain any untrue statement of a material fact or omit to state a material fact necessary to make the statements made, in light of the circumstances under which such statements were made, not misleading with respect to the period covered by this report;

3. Based on my knowledge, the financial statements, and other financial information included in this report, fairly present in all material respects the financial condition, results of operations and cash flows of the registrant as of, and for, the periods presented in this report;

4. The registrant's other certifying officer and I are responsible for establishing and maintaining disclosure controls and procedures (as defined in Exchange Act Rules 13a-15(e) and 15d-15(e)) and internal control over financial reporting (as defined in Exchange Act Rules 13a-15(f) and 15d-15(f)) for the registrant and have:

(a) Designed such disclosure controls and procedures, or caused such disclosure controls and procedures to be designed under our supervision, to ensure that material information relating to the registrant, including its consolidated subsidiaries, is made known to us by others within those entities, particularly during the period in which this report is being prepared;

(b) Designed such internal control over financial reporting, or caused such internal control over financial reporting to be designed under our supervision, to provide reasonable assurance regarding the reliability of financial reporting and the preparation of financial statements for external purposes in accordance with generally accepted accounting principles;

(c) Evaluated the effectiveness of the registrant's disclosure controls and procedures and presented in this report our conclusions about the effectiveness of the disclosure controls and procedures, as of the end of the period covered by this report based on such evaluation; and

(d) Disclosed in this report any change in the registrant's internal control over financial reporting that occurred during the registrant's most recent fiscal quarter (the registrant's fourth fiscal quarter in the case of an annual report) that has materially affected, or is reasonably likely to materially affect, the registrant's internal control over financial reporting; and

5. The registrant's other certifying officer and I have disclosed, based on our most recent evaluation of internal control over financial reporting, to the registrant's auditors and the audit committee of the registrant's board of directors (or persons performing the equivalent functions):

(a) All significant deficiencies and material weaknesses in the design or operation of internal control over financial reporting which are reasonably likely to adversely affect the registrant's ability to record, process, summarize and report financial information; and

(b) Any fraud, whether or not material, that involves management or other employees who have a significant role in the registrant's internal control over financial reporting.

Dated this 29th day of November, 2017.

By: /s/ Mel Carlisle

Mel Carlisle Chief Financial Officer

Certification of Chief Executive Officer Pursuant to Section 906 of the Sarbanes-Oxley Act of 2002 (18 U.S.C. 1350)

In connection with the annual report on Form 10-K for the year ended **September 30, 2017** (the "Report") of **Oaktree Specialty Lending Corporation** (the "Registrant"), as filed with the Securities and Exchange Commission on the date hereof, I, **Edgar Lee**, the Chief Executive Officer of the Registrant, hereby certify, to the best of my knowledge, that:

(1) The Report fully complies with the requirements of Section 13(a) or 15(d) of the Securities Exchange Act of 1934, as amended; and

(2) The information contained in the Report fairly presents, in all material respects, the financial condition and results of operations of the Registrant.

/s/ Edgar Lee Name: Edgar Lee

Date: November 29, 2017

Certification of Chief Financial Officer Pursuant to Section 906 of the Sarbanes-Oxley Act of 2002 (18 U.S.C. 1350)

In connection with the annual report on Form 10-K for the year ended **September 30, 2017** (the "Report") of **Oaktree Specialty Lending Corporation** (the "Registrant"), as filed with the Securities and Exchange Commission on the date hereof, I, **Mel Carlisle**, the Chief Financial Officer of the Registrant, hereby certify, to the best of my knowledge, that:

(1) The Report fully complies with the requirements of Section 13(a) or 15(d) of the Securities Exchange Act of 1934, as amended; and

(2) The information contained in the Report fairly presents, in all material respects, the financial condition and results of operations of the Registrant.

/s/ Mel Carlisle

Name: Mel Carlisle

Date: November 29, 2017